DISSERTATION FROM THE NORWEGIAN SCHOOL OF SPORT SCIENCES 2022

Kethe Marie Engen Svantorp-Tveiten

Reducing risk for eating disorder development and muscle-building supplement use in high school students:

A Cluster Randomized Controlled Trial



nih.no

Kethe Marie Engen Svantorp-Tveiten

Reducing risk for eating disorder development and muscle-building supplement use in high school students:

A Cluster Randomized Controlled Trial

DISSERTATION FROM THE NORWEGIAN SCHOOL OF SPORT SCIENCES • 2022

ISBN 978-82-502-0602-1

sponsor





If we knew what we were doing, it would not be called research, would it?

- Albert Einstein

Table of contents

Acknowledgements	I
List of papers	ıv
Summary	V
Sammendrag (summary in Norwegian)	VII
Abbreviations	IX
Nomenclature	X
List of tables	XII
List of figures	xIII
Introduction	1
Study background	1
The eating disorder continuum and eating disorder symptomatology in adolescents	1
Risk and protective factors for eating disorder development	3
Adolescent development and body image	4
Body dissatisfaction and weight and shape concerns	6
Appearance ideals and social influence	6
Body image and social media	7
Self-esteem	8
Body image flexibility	9
Negative affect	9
Lifestyle, body image, and eating disorder development	10
Muscle-building supplement use in the context of body image and eating disorders	12
Prevalence of muscle-building supplement use	13
Universal and school-based prevention of eating disorders in adolescents	13
Study characteristics	18
Types of interventions	18
Intervention framework	19
Delivery	19
Follow-up	19
Outcome measures	19
Main findings from eating disorder prevention interventions	20
Prevention of muscle-building supplement use in adolescents	21
Research gaps	22

Aims of the thesis	23
Methods	24
Study design	24
Power calculation	24
Recruitment of schools and participants	24
Schools	24
Participants	25
Study flow	25
Data collection	25
Posttest	26
Enrollment	26
3 month follow-up	26
12 month follow-up	26
Cluster randomization	26
Ethics	27
The Healthy Body Image intervention	27
Theoretical framework	27
Intervention method	28
Pilot study	28
Intervention content and procedure	29
Measures	
Demographic variables	
Main outcome variable	
Secondary outcome variables and independent variables	
Statistical analyses	
Paper I	
Paper II	35
Reliable and relevant change in eating disorder symptomatology and new muscle-building and dieting supplement use (unpublished)	
Paper III	
Results	39
Demographic characteristics	
Paper I	42
Use of muscle-building and dieting supplements	42

Table of contents

Users versus nonusers (not published)	42
Explanatory factors for use	43
Paper II	46
Intervention effect on eating disorder symptomatology	46
Protective factors	46
Risk factors	46
Muscle-building and dieting supplement use	46
Reliable and relevant changes in eating disorder symptomatology (unpublished)	47
Paper III	49
Path analyses and change mechanisms	49
Discussion	51
Use of muscle-building and dieting supplements (Paper I)	51
Muscle-building supplement use and immigrant status	52
Association with risk and protective factors for eating disorder development and exercise and sport participation	53
Effect of the Healthy Body Image intervention (Papers II and III)	55
Effect of the intervention on eating disorder symptomatology (Paper II)	56
Reliable and relevant change in eating disorder symptomatology (unpublished)	57
Pathways of intervention effects on eating disorder symptomatology (Paper III)	58
Intervention effect on supplement use (Paper II)	60
Pathways of intervention effects on supplement use (Paper III)	60
Gender differences in intervention effects	62
Internal validity	64
Study design	64
Repeated measures	64
Response rate, attrition, and dropout	65
Operationalizing and assessing eating disorder symptomatology	65
Intervention fidelity	66
Experimenter bias	66
External validity	67
Generalizability of the intervention delivery	67
Generalizability of the results	67
Ethical considerations	68
The risk of harmful effects of the intervention	68

Table of contents

5	School resources	.68
	Funding sources	
Conc	lusions	70
Scien	tific impact and future research	71
Socie	etal impact	73
Refe	rences	74
Pape	rs and appendices	103

Acknowledgements

I can hardly believe that I am at the beginning of a new chapter of finalizing my PhD work. The past five years have truly been a roller coaster of emotions, achievements, and obstacles that has raised existential questions about the meaning of life. To be given the opportunity to complete a PhD is a rarity, and I am grateful for everyone who has made it possible. This has truly been a team effort.

Two important financial sponsors have made this work possible: the Dam Foundation and the Norwegian Women's Public Health Association have funded the work and made it possible to conduct the research. I thank them for prioritizing this important research, which has provided knowledge about how to reduce the risk of eating disorder development in boys and girls.

The study was conducted at the Institute of Sports Medicine at the Norwegian School of Sport Sciences, which I thank for allowing me to be a part of an amazing team of PhD colleagues, experienced scientists, students, and staff and leaders with a flat organization structure and an open-door policy. It has been a pleasure to work among friends every day.

This study could not have been conducted without open-minded and positive school leaders and staff who allocated resources to participate in this project. Thank you for your collaboration and for recognizing the importance of this project. I also wish to thank all the participating students who responded to comprehensive questionnaires, participated in the intervention, and provided important feedback. Thank you for sharing your experiences; offering insight into your personal feelings, attitudes, and emotions; and always challenging us during the workshop.

To my partner in crime, work wife, office roomie, and best friend, Christine Sundgot-Borgen: this work would not have been possible without you. Thank you for being both my right and left hand during project planning, assessments, and workshops and in the long process of writing and publishing. Thank you for being by my side during ups and downs. Thank you for balancing out all my weaknesses and for enhancing my strengths both in academia and in life. I am so grateful that our faith brought us together and that after closing the chapter of being PhD students together we are now entering new life chapters in work, as mothers, and as best friends. You hold a special place in my heart.

To my supervisor, Jorunn Sundgot-Borgen: thank you for opening the door and giving me the opportunity to complete a PhD under your wings. I am so grateful that you have believed in

Acknowledgements

me and taken care of me all these years at the Norwegian School of Sport Sciences. It has been a long, valuable, and rewarding journey from a "fresh from the box" bachelor student to an up-and-coming master's student and the past years as a much humbler and more experienced mother and PhD student. You have the rare ability to balance the role of being caring, supportive, and demanding with clear expectations while understanding that special life situations have special requirements. Thank you for challenging me; for setting high standards; and for sharing all your knowledge and experience about academia, science, and life. I could not have had a better supervisor. You are amazing, a true role model, and an inspiration for my life to come as a professional, a human being, and a mother. Thank you!

To my cosupervisor, Monica Klungland Torstveit: thank you for sharing your knowledge and experience these past years. Your eyes for details, sharp knowledge in writing, and expertise in the many fields covered in our project have been crucial. Most of all, I have really appreciated your sense of humor and energetic and enthusiastic attitude, which have been essential in many situations during my PhD studies. I will always think of you when I try to shorten my sentences or choose the correct past tense forms of verbs. Unfortunately, you will see that humans are somewhat resilient to change when reading this thesis. Thank you so much!

Jan Rosenvinge, thank you for balancing out the academic tradition from Norwegian School of Sport Sciences and for enhancing the field of psychology within our project. Thank you for your critical feedback challenging my ordinary way of reasoning and for allocating time and resources to read all my long manuscripts and thesis.

Oddgeir Friborg, thank you for sharing your statistical knowledge and expertise and for answering all my banal questions with the most respect and patience. Furthermore, Therese Fostervold Mathisen, thank you for bringing your knowledge, competence, and expertise into my PhD work and our project. Your capacity in work and life is remarkable.

To the rest of the project group and the whole team of researchers in the dream team, including our team leader and the brain behind this study, Prof. Jorunn Sundgot-Borgen; Prof. Monica Klungland Torstveit; Prof. Jan Rosenvinge; Dr. Christine Sundgot-Borgen; Prof. Oddgeir Friborg; Prof. Solfrid Bratland-Sanda; Prof. Gunn Pettersen; and Assoc Prof. and Pro-Rector Elin Kolle: being a part of such strong group of researchers and professionals has been valuable. Thank you for providing important expertise and skills and for the tremendous time and resources you have provided for this project to be successful. Additionally, other members of the dream team, namely Assoc. Prof. Therese Fostervold Mathisen, Annett Victoria Stornæs, and Nina Sølvberg, thank you for distractions, late evenings, academic and less academic discussions, sleepovers, outdoor adventures, and social gatherings. I could not have managed without you, and I am proud and happy to have you as my friends.

To my mountain, my biggest fan, and my person in life, Ola: thank you so much for A L W A Y S standing by my side all these years and for deprioritizing your own goals and dreams to enable me to live the life of a PhD student. Thank you for being exited for my achievements and for being an active and engaged spectator when I embroider and explain about statistical analyses, results, and possible mechanisms you probably do not understand. Thank you for being proud of me independent of external success or failure, for lifting me up when I am down, and for making me fly as long as possible when I am high. These past years have come with plenty of challenges and unexpected miracles. I am so grateful to have such a patient, caring, and supportive man not only by my side but also as a father to our little daughter. Thank you for making it possible to combine motherhood with being a PhD student and for taking on an immense amount of responsibility. I know it has been difficult, and I know you share the joy of this PhD period coming to an end, which will enable us to further develop as a couple and as a family. This PhD is truly a result of a teamwork with you

To my daughter, Eira: you have brought a dimension into this life I could never have imagined. You have made it easy to change my priorities from being self-oriented and goal driven to being a mother. Without you, this PhD would have been finished so much faster but without the same perception of meaning and importance. In advance, I apologize for the future nagging about social media usage. I love you.

To the rest of my family and in-laws: thank you for supporting our little family during the past years. Mum and Dad, thank you for always being so proud of me even if you do not have insight into the details of my work. Thank you for being available grandparents for Eira and for taking care of our furry family members Ull, Diva, and Cash (†) during hectic times.

List of papers

Paper I

Svantorp-Tveiten KME, Friborg O, Torstveit MK, Mathisen TF, Sundgot-Borgen C, Rosenvinge JH, Bratland-Sanda S, Pettersen G, Sundgot-Borgen J. Protein, creatine and dieting supplements among adolescents: Use and associations with eating disorder risk factors, exercise- and sports participation, and immigrant status. Front Sports Act Living 2021;3(727372.):1-11.

Paper II

Svantorp-Tveiten KME, Torstveit MK, Rosenvinge JH, Sundgot-Borgen C, Friborg O, Bratland-Sanda S, Pettersen G, Sundgot-Borgen J. Effect of A Healthy Body Image intervention on risk- and protective factors for eating disorders: A cluster randomized controlled trial. Ment Health Prev. 2021:200225.

Paper III (in review after revision)

Svantorp-Tveiten KME, Ivarsson A, Torstveit MK, Sundgot-Borgen C, Mathisen TF, Bratland-Sanda S, Rosenvinge JH, Friborg O, Pettersen G, Sundgot-Borgen J. The Healthy Body Image (HBI) intervention and reduction in eating disorder symptomatology and supplement use in high school students: a study of mediating factors. Front Psychol. 2022; [in review].

Summary

Background: The global burden of eating disorders (EDs) is increasing and is highest in Western countries. Development and implementation of interventions successful in promoting mental health and preventing EDs in adolescents have been requested by researchers, professionals, and stakeholders for several years. However, among the few intervention studies using a randomized and controlled design, most are hampered by having a small sample size, a short follow-up period, and a lack of measures assessing muscularoriented body image and disordered eating (DE). Inclusion of such measures has been suggested as important, especially for boys. There is limited knowledge about the use of muscle-building supplements and ED risk factors in adolescent boys and girls. Increased knowledge about the association between muscle-building supplement use and ED risk factors is needed to clarify whether prevention of muscle-building supplement use can be included within an ED prevention intervention. Additionally, knowledge about change mechanisms is important to understand which psychological factors are important to target within an intervention to facilitate a risk reduction or preventive effect. Such insight may be beneficial when developing or refining intervention programs in the future. Unfortunately, few studies have investigated mediators in universal ED prevention programs. The Healthy Body Image (HBI) intervention was developed to fill current research gaps and respond to methodological limitations from previous research.

Objectives: In the first paper, we aimed to identify adolescents' use of muscle-building supplements and explore whether such use was independently explained by ED risk factors, exercise, sport participation, and immigrant status in boys and girls. In the second paper, we investigated the immediate and 12-month effects of the HBI intervention on risk and protective factors for ED development and muscle-building supplement use in high school boys and girls. In Paper III, we explored potential mediators for the HBI intervention's effect on ED symptomatology and muscle-building supplement use in girls and boys.

Methods: The HBI intervention is a cluster-randomized controlled trial including 30 high schools in Oslo and Akershus counties. In total, 2,466 12th-grade students (43% boys) were included in the study and randomly allocated to the HBI intervention or control group (classes as usual). The HBI intervention was comprised of three workshops targeting 1) body image, 2) (social) media literacy, and 3) lifestyle. Students were assessed at the baseline, posttest, and 3 and 12 months after the intervention. A Mann-Whitney U test and a chi-squared test were performed to determine whether muscle-building supplement use differed between participants of different genders or immigrant status while multiple hierarchical

Summary

regression analyses were performed to examine the baseline muscle-building supplement use and the association with ED risk factors, exercise, sport participation, and immigrant status. Furthermore, a mixed linear model was used to examine the effect of the intervention at all assessment points while conditional growth curve analyses were applied to investigate the indirect effects of the intervention on ED symptomatology and muscle-building supplement use.

Results: Paper I found that the use of muscle-building supplement use is more common among boys than among girls and is more common among immigrants than nonimmigrants. The use of muscle-building supplements was associated with ED risk factors and exercise and sport participation in boys but not in girls. Paper II revealed that the intervention had a lasting effect on all outcomes. Gender was a significant moderator in several outcomes, where girls benefited more in terms of psychological outcomes and only boys reduced their use of muscle-building supplements. Paper III revealed several indirect effects of the intervention in girls with respect to ED symptomatology. No indirect effects were observed in boys.

Conclusion: Prevention of muscle-building supplements is warranted, especially among boys. Moreover, the HBI intervention produced sustained effect in reducing risk and enhancing protective factors for ED development in boys and girls and prevented the use of muscle-building supplements in boys. However, girls tended to benefit more from the intervention than boys did. The study provides several potential mechanisms of change for ED symptomatology in girls. Several adjustments and modifications should be made to enhance the effect in boys such as including a male intervention deliverer, focusing more on creating a safe place for sharing, using digital intervention methods, and possibly expanding the intervention outside the classroom setting.

Sammendrag (summary in Norwegian)

Den globale konsekvensen av spiseforstyrrelser er økende, og konsekvensen er høyest i land i den vestlige verden. Utvikling og implementering av intervensjoner som er effektive i å fremme mental helse og forebygge spiseforstyrrelser har vært etterspurt i en årrekke. Blant de få intervensjonsstudiene som har benyttet et kausalt studiedesign er det dessverre mange som har få deltakere, kort oppfølgingstid og de er ingen som har inkludert utfallsmål som på muskelorientert kroppsbilde eller forstyrret spiseatferd. Å inkludere slike utfallsmål har blitt foreslått som viktig i intervensjoner som inkluderer gutter fordi gutter ofte har en annen måte enn jenter å uttrykke kroppsmisnøye, forstyrret spiseatferd og spiseforstyrrelser. I tillegg ser det ut til at kroppsidealene er i endring, hvor også flere jenter idealiserer atletiske, trente og muskuløse kropper. Kunnskapen om hvordan bruk av muskelbyggende kosttilskudd er assosiert med risikofaktorer for å utvikle spiseforstyrrelser er begrenset, og da spesielt for jenter hvor det ikke foreligger noen tidligere studier. Slik kunnskap er viktig for å kunne få klarhet i om forebygging av bruk av muskelbyggende kosttilskudd kan kombineres med forebygging av spiseforstyrrelser. I tillegg til å utvikle effektive forebyggende intervensjoner er det også et behov for å undersøke endringsmekanismer i intervensjoner. Dette er viktig for å få innsikt i hvilke psykologiske faktorer det er hensiktsmessig å endre for å få en effekt av intervensjonen. Slik kunnskap er også fordelaktig i arbeidet med å utvikle nye, eller forbedre eksisterende intervensjoner. Dessverre er det få studier som har undersøkt medierende faktorer i universelle intervensjoner. Prosjektet Sunn Kroppsopplevelse (HBI) ble utviklet for å fylle nevnte kunnskapshull og metodologiske begrensinger identifisert tidligere studier. Hensikt: Den første artikkelen hadde til hensikt å identifisere hvor mange ungdommer som brukte muskelbyggende kosttilskudd og slankeprodukter, og å undersøke om bruk var uavhengig forklart av ulike risikofaktorer for spiseforstyrrelser, fysisk aktivitet, trening, idrettsdeltakelse og innvandrerstatus. I artikkel II ble effekten av intervensjonen på beskyttende- og risikofaktorer for spiseforstyrrelser og muskelbyggende kosttilskudd undersøkt. I den siste artikkelen undersøkte vi medierende faktorer for intervensjonens effekt på spiseforstyrrelsessymptomatologi og bruk av muskelbyggende kosttilskudd. Metode: HBI intervensjonen er en klyngerandomisert kontrollert studie som inkluderte 30 videregående skoler i Oslo og (tidligere) Akershus. Alle skolene ble tilfeldig randomisert til enten HBI intervensjonen eller kontroller (undervisning som vanlig). Totalt ble 2,466 elever (43 % gutter) inkludert i studien. HBI intervensjonen består av tre workshoper som målrettet jobbet med flere ulike teamtikker. Hovedtemaer for de tre workshopene var 1) kroppsbilde,

2) kritisk medieforståelse og 3) livsstil. Elevene svarte på spørreskjemaer før intervensjonen,

Sammendrag (summary in Norwegian)

rett etter intervensjonen og ved 3- og 12 måneder etter intervensjonen. Mann Whitney U test og Chi kvadrat test ble brukt for å sammenligne bruk av muskelbyggende kosttilskudd mellom kjønn og innvandrerstatus. Multippel hierarkisk regresjon ble brukt for å undersøke om bruk av muskelbyggende kosttilskudd var uavhengig relatert til ulike risiko- og beskyttende faktorer for utvikling av spiseforstyrrelser, fysisk aktivitet, trening, idrettsdeltakelse og innvandrerstatus. Lineære blandingsmodeller ble benyttet for å undersøke effekten av intervensjonen på ulike beskyttende- og risikofaktorer for spiseforstyrrelser og bruk av kosttilskudd ved alle måletidspunktene. Til slutt ble latent vekstkurvemodellering gjennomført for å undersøke ulike medierende faktorer for intervensjonens effekt på spiseforstyrrelsessymptomatologi og bruk av muskelbyggende kosttilskudd. **Resultater:** Artikkel I viser at bruk av muskelbyggende kosttilskudd er vanlig, og at bruk er mer fremtredende hos gutter enn hos jenter og bland ungdommer med innvandrerbakgrunn. Videre var bruk av muskelbyggende tilskudd forklart av risikofaktorer for utvikling av spiseforstyrrelser, trening, idrettsdeltakelse og innvandrerstatus. Artikkel II viser at det var varige effekter av HBI intervensjonen på alle psykologiske beskyttende- og risikofaktorer for utvikling av spiseforstyrrelser, men at intervensjonen var mer effektiv blant jenter når det

kom til de psykologiske utfallsmålene. Intervensjonen reduserte også bruk av muskelbyggende kosttilskudd blant guttene. Artikkel III viste at det er flere mulige endringsmekanismer for effekt på spiseforstyrrelsessymptomatologi hos jenter, men ingen medierende effekter var til stede hos gutter.

Konklusjon: Forebygging av bruk av muskelbyggende kosttilskudd er nødvendig, spesielt blant gutter. I tillegg viser studiene at HBI intervensjonen reduserte risiko for å utvikle spiseforstyrrelser hos gutter og jenter, og bruk av muskelbyggende tilskudd hos gutter. Dessverre hadde gutter hadde noe mindre effekt av intervensjonen enn jenter på flere utfallsmål. På bakgrunn av dette er det behov for å gjennomføre justeringer og forbedringer av intervensjonen for å øke effekten hos gutter. Dette kan f.eks. være å inkludere en mannlig intervensjonsformidler, ha et sterkere søkelys på å skape en trygg arena for deling av personlige tanker og følelser, inkludere digitale formidlingsmetoder og trekke intervensjonen ut av klasseromsettingen. Avslutningsvis ble det foreslått flere nye endringsmekanismer for spiseforstyrrelsessymptomatologi hos jenter.

Abbreviations

BMI	Body mass index
BIAAQ	Body image acceptance and action questionnaire
DE	Disordered eating
ED	Eating disorder
EDEQ	Eating disorder examination questionnaire
EDEQ-11	Abbreviated version of the EDEQ
HBI	Healthy Body Image

Nomenclature

Appearance ideal internalization: Appearance internalization captures to what degree an individual cognitively accepts appearance ideals promoted by society (i.e., family, peers, media) and uses them as personal standards (1).

Attitudes: Attitudes may be defined as "the general evaluations people hold in regard to themselves, other people, objects, and issues" (2). The general evaluations that create attitudes may be created and influenced by a variety of behavioral, affective, and cognitive processes (2).

Body image: Body image is a psychological construct embracing several dimensions of how the body is being experienced. Despite the fact that different researchers use a wide range of terms for the same psychological concept, there is an agreement that body image is a dynamic and multidimensional construct that unfolds differently influenced by context and time. As such, body image could be defined as "a dynamic and multi-dimensional self-perception of one's body" (3).

Disordered eating: Disordered eating (DE) is the experience of behavioral or psychological pathology related to eating. It captures all dimensions of eating symptomatology such as the use of unhealthy weight control behaviors (e.g., excessive exercise, binge eating, fasting, vomiting, and dieting supplement use) and increased levels of body dissatisfaction and weight and shape concerns. The DE construct is broad and captures individuals who experience a wide range of severe or less severe eating symptomatology (4). An individual may experience DE without having a clinical eating disorder (ED), but not the other way around.

Eating disorders: An ED is a group of mental disorders defined by the Diagnostic and Statistical Manual of Mental Disorders or the International Classification of Diseases. The most common EDs are binge eating, bulimia nervosa, and anorexia nervosa. Common features of EDs are abnormal eating habits, distortion in weight management, and overevaluation of body shape and weight leading to excessive weight and shape concerns (5). In addition to full syndrome EDs, individuals may also suffer from partial or subthreshold EDs. These are situations where some but not all diagnostic criteria are met. Suffering from a subthreshold ED may cause similar psychological distress and medical complications as suffering from a full-syndrome ED. Full-syndrome, partial, or subthreshold EDs are diagnosed with clinical interviews. **Eating disorder symptomatology:** It this thesis, ED symptomatology is used as a construct to describe the degree or presence of overall ED symptoms assessed by different versions of the Eating Disorder Examination Questionnaire or similar measures.

Health promotion and illness prevention: Universal prevention initiatives of EDs aim to both influence determinants of mental health and reduce known risk factors for ED development (6). Universal prevention of EDs can therefore be understood as both health promotive and illness preventive. The two perspectives of health promotion and illness prevention are distinct but highly interrelated and overlapping. However, in research, they are often evaluated and treated as similar concepts (7, 8) where mental health promotion may be one pathway to preventing mental disorders (9).

Muscle-building supplement use: Muscle-building supplements are dietary supplements consumed to enhance muscularity by improving muscle definition by promoting leanness, increasing muscle size, or both. Such supplements may include protein supplements, creatine supplements, fat burners, and other sport supplements (10).

Risk reduction: Most universal ED prevention interventions are in reality risk reduction studies because they do not assess the true preventive effect on new ED cases with clinical interviews (11-13). Scholars in the field of EDs have challenged the use of the term "prevention" (12, 13). However, in this thesis, the term "ED prevention" is used as a common term for studies aiming to either prevent or reduce the risk of ED development by enhancing protective factors and reducing risk factors independent of the assessment of clinical EDs.

Universal prevention: Universal prevention refers to prevention initiatives in which all individuals belonging to the population studied are included independent of gender and risk status (14).

List of tables

Tables	Page
Table 1. Summary of universal, school-based, and co-educational eating disorder	15-17
prevention studies applying a randomized controlled design between 2000 and	
2021	
Table 2. Overview of the content and aims of the three workshops in the HBI	30
intervention	
Table 3. Principal component analysis of sport activities with loadings and	33
eigenvalues	
Table 4. Baseline characteristics in boys and girls	39
Table 5. Physical activity, exercise context, and sport participation among boys	40
and girls	
Table 6. Sample characteristics and 12-month follow-up scores for intervention	41
and control students	
Table 7. Differences between boy muscle building- and dieting supplement users	44
and nonuser in demographic and psychometric variables and exercise and sport	
participation presented	
Table 8. Differences between girl muscle building- and dieting supplement users	45
and nonuser in demographic and psychometric variables and exercise and sport	
participation presented	
Table 9. New cases of supplement use at the posttest and follow-ups.	47

List of figures

Figures	Page
Figure 1. Eating disorder (ED) continuum	3
Figure 2. A modified sociocultural model of disordered eating, eating disorders,	
and muscle-building supplement use including the possible roles of age and	
lifestyle factors.	
Figure 3. Recruitment, randomization and participant flow.	26
Figure 4. Study flow and measurement timepoints.	27
Figure 5. Leeds relevant change indicator illustrating the proportion of boys with a	
relevant and reliable change in EDEQ-11	
Figure 6. Leeds relevant change indicator illustrating the proportion of girls with a	49
relevant and reliable change in EDEQ-11	

Study background

One core feature of a properly functioning society is citizens who are capable of giving more to the community than they consume. As such, one key societal task is to ensure that children and adolescents develop into healthy and happy adults. Up to 30% of the Norwegian young adult population suffers from a mental disorder (15), and previous estimates revealed that as much as half of the population in high- and middle-income countries will suffer from at least one mental disorder during their lifespan (16). Mental disorders are the leading cause of disability-adjusted life years in children and adolescents, and these disorders are predicted to become the dominating public health challenge of the 21^{st} century in Western societies (17). Approximately 70% of all mental health problems (18) and 95% of all eating disorder (ED) cases (19) occur during adolescence or in the transition to adulthood. The adolescent years are a time period involving major physiological, psychological, and social change, making adolescents vulnerable to mental health problems. Therefore, preventing mental health issues during childhood and adolescence may reduce the burden of mental health issues (20). Implementing successful universal prevention programs targeting generic risk factors for several mental disorders are most likely to reduce the global probability of developing mental disorders (21).

The adolescent population is described as higher functioning and better academic achievers, and they use fewer drugs and drink less alcohol than previous generations (22). However, research findings reveal a longitudinal and secular increase in mental health problems in late adolescence (22), which may be related to difficulties in managing stress produced by performance and appearance pressure (23). Previous research reveals that up to 50% of the adolescent population can be characterized as having disordered eating (DE; 24-26), which puts them at risk for developing physiological and mental health problems such as EDs, depression, obesity, and other noncommunicable diseases (24, 27). The high prevalence of mental health issues and DE has raised the alarm and led to policy changes to improve adolescent mental health and reduce societal appearance pressure (28-30).

The eating disorder continuum and eating disorder symptomatology in adolescents

The development of EDs is often explained by a continuum ranging from body acceptance and healthy eating and lifestyle habits through DE and ED symptomatology to clinical EDs. Figure 1illustrates the ED continuum and includes muscularity manifestations of DE.

EDs such as anorexia nervosa, bulimia nervosa, and binge ED constitute a group of mental disorders characterized by abnormal eating habits, dysregulation of body weight, and excessive weight and shape concerns (5). The lifetime prevalence of EDs in the Western adolescent population is estimated to be between 4.5 and 5.7% in girls and 1.2 and 2.2% in boys (31-33). However, the number of adolescents experiencing partial or subthreshold EDs is considerably higher with a combined prevalence as high as 21 to 30% in girls (26, 34) and 5.5% in boys (35). A recent study reported a point prevalence of EDs of 12.8% in boys and 32.9% in girls (36). Studies assessing DE without using clinical interviews found prevalence rates of up to 30 to 50% in adolescents boys and girls (4, 25, 37). Importantly, the real prevalence rates of DE and EDs are most likely higher because there is a large risk of underreporting, especially in boys (38). Male expressions of eating symptomatology have been given more research attention in the past decade, challenging the traditional view of EDs being a rarity among males. Previous studies agree that EDs are more prevalent among females than males. However, more recent studies have revealed that this gap is closing as more males with DE and EDs are being recognized (39).

Unlike most other mental health issues, DE and EDs have a profound effect on physiological health, influencing all bodily systems (40). Additionally, metabolic consequences caused by abnormal eating habits, high energy intake, and inactivity increases the risk of weight gain, obesity, type 2 diabetes, and increased cardiometabolic risk (41), especially for nonrestrictive EDs such as bulimia nervosa and binge ED (42, 43). Moreover, it is estimated that 3.3 million healthy life years are lost worldwide due to EDs, with risk of premature death due to medical complications or suicide increased five to six times for individuals with anorexia nervosa and two times for those with bulimia nervosa or binge ED (44-47). The high impact of DE and EDs on mental and physiological health contributes the substantial global burden caused by EDs (5). The global burden caused by EDs has increased from 1990 to 2017, with the highest burden observed in Western European countries (5), which could be partially explained by an increased prevalence of EDs (33), possibly due to reduced stigma and increased recognition of EDs as treatment needed conditions (5).

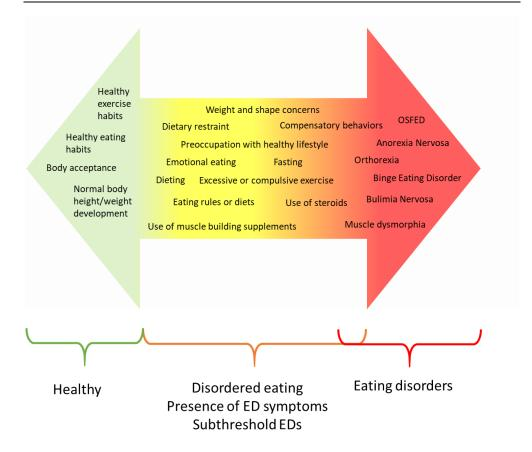


Figure 1. Eating disorder (ED) continuum in adolescents illustrating that eating habits exist on a continuum ranging from healthy through disordered eating and subthreshold EDs to EDs. The continuum also includes muscular-oriented expressions of disordered eating. Red and orange sections overlap to also capture unrecognized eating disorders. Own illustration based on Shisslak, Crago (48), Murray, Griffiths (49), and Lavender, Brown (50). OSFED = other specified feeding and eating disorders.

Risk and protective factors for eating disorder development

Several models have aimed to describe how body mass index (BMI) and social, cultural, and psychological factors relate to the development of body dissatisfaction, EDs, and the use of unhealthy methods to change appearance (51, 52) in adults (53-56), and adolescent girls (57, 58) and boys (57, 59). These models highlight several modifiable risk and protective factors for DE and ED development that could be targeted in intervention programs. Figure 2 presents a modified biopsychosocial model combining sociocultural, biological, psychological, and behavioral factors found to explain development of DE, EDs, and muscle-building behaviors. Specifically, the model includes how perceived appearance pressure, social media usage, and positive and negative affect are associated with appearance

internalization, social comparison, body dissatisfaction, symptoms of DE and EDs, and muscle-building behaviors. Body image flexibility has been incorporated into the model due to evidence suggesting that this construct as an important moderator between sociocultural factors and the development of body dissatisfaction and appearance change strategies (60-62). Finally, a possible influence of age (i.e., adolescence) and lifestyle has been included in this model. The roles of the respective risk factors are explained in more detail below.

Alongside psychological, social, and cultural risk factors, the inclusion of biological markers (e.g. genes, hormone status) and measures of pubertal development represent important paradigms in the area of risk factor research (63-66). The inclusions of biological markers and risk factors adds to the understanding of ED development (63).

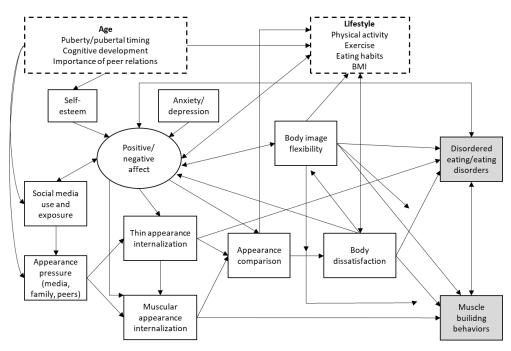


Figure 2. A modified biopsychosocial model of disordered eating, eating disorders, and muscle-building supplement use including the possible roles of age and lifestyle factors. Modified from Rodgers et al. (2012; 2014; 2020) and Girard, Chabrol (54) and including possible roles of body image flexibility, age, and lifestyle.

Adolescent development and body image

The physical and cognitive development during adolescence is greater than changes occurring during any other life stage except for infancy (67, 68). Changes during adolescence include both pubertal development and structural and functional changes in the brain, which cause major cognitive and social changes. The adolescent years are viewed as a vulnerable time period for the onset of mental health problems and ED development (69).

Puberty and pubertal timing

The bodily changes that occur during puberty influence adolescent self-perception and mental health. Bodily changes affecting body image in girls include increased fat mass and body weight, whereas for boys, pubertal change is accompanied by increased fat-free mass (70). These changes remove girls further from and bring boys closer to the idealized body (71). Therefore, it is not surprising that postpubertal boys experience more body satisfaction than their prepubertal or pubertal counterparts while girls develop greater body dissatisfaction (72). In addition, early pubertal timing in girls and late pubertal timing in boys are considered risk factors for body image issues, DE, and EDs in adolescence (65, 66, 72). Higher levels of circulating testosterone could act as a protective factor for DE and ED development in males during or after puberty and may contribute to the explanation of why few males develop a clinical ED (73). In contrast, the increased risk of DE and ED in adolescent girls may be accelerated by puberty due to changes in genetic factors in pubertal girls (74), where genetic influences explain 0% of the variability in DE before puberty and as much as 50% during and after puberty (74-76). Thus, there is agreement that inerrability and biology play a role in ED development; however, the size of this contribution is unclear due to methodological limitations (77). Nevertheless, puberty accompanied by physiological and biological changes together with increased social comparison, a growing social milieu, and the process of finding one's place in society makes the adolescent years a vulnerable period for body image development and the development of DE and EDs, especially in girls (78, 79).

Brain and psychosocial development

The adolescent years are known as a central time period of identity and self-perception development, which processes are facilitated and influenced by social and cultural factors (80). Social and psychological development during adolescence is determined by rapid changes and developments in the brain. During childhood, children develop their selfperception and an awareness of themselves as individuals. As children age and enter adolescence, the part of the brain responsible for social cognition undergoes structural and functional developments, creating major psychosocial changes. During this time period, children develop their self-concept as they increase their understanding of others', they become more self-conscious, and peer relationships become more important and complex (81). However, the different parts of the brain responsible for unique cognitive tasks do not develop simultaneously, which results in a cognitive gap between the desire for social acceptance, maintenance of self-concept, and capacity to evaluate risk. As such, fear of negative evaluation from their peers may dispose adolescents to increased weight and shape

concerns and to engage in DE or muscle-enhancing behaviors to avoid social rejection (81, 82) or because the social context of peers enhances the desire to engage in risk-taking behaviors to gain social acceptance (83).

Body dissatisfaction and weight and shape concerns

The prevalence of body dissatisfaction varies considerably due to different conceptualizations and measurements. Body dissatisfaction is highly prevalent in the adolescent population. Studies from the past decade reveal that 15 to 21% of boys and 31 to 50% of girls in Norway are dissatisfied with their appearance or body weight (25, 84). In other Western countries, body dissatisfaction is found to affect 12.7 to 55% and 37 to 80.8% of adolescent boys and girls, respectively (85-87).

The prevalence of body dissatisfaction increases throughout adolescence, which is mostly explained by increase in body weight. However, different development trajectories have different predictors, where self-esteem, depressive symptoms, parental and peer influences, and teasing predict different development patterns (87). Body dissatisfaction, especially weight and shape concerns, are considered the most proximal and strongest prospective risk factors for ED development (76). Moreover, weight and shape concerns are central features across ED diagnoses (76, 88, 89). In addition, body dissatisfaction, weight and shape concerns, or low body satisfaction in adolescence predicts several other negative health consequences and developmental trajectories from adolescent to adulthood, including weight gain (28, 90, 91), obesity and low physical activity level (92-94), lower perceived health (28), reduced self-esteem (28, 95), depression (95), and suicidal thoughts (96). Furthermore, poor body image predicts smoking in girls and boys and drug use, high-risk alcohol consumption, and self-harm in girls (97). Therefore, adolescents' experience of body dissatisfaction and weight and shape concerns may be considered a generic risk factor crucial to target when aiming to promote adolescent health and prevent mental illness and problematic behaviors later in life (28).

Appearance ideals and social influence

It is well known that while girls generally experience the idealization of a thin and slender appearance and a drive for thinness, boys are more prone to internalize a muscular and athletic ideal (98) and have a higher drive for muscularity (99). Internalizing a thin appearance ideal is an established sociocultural risk factor for ED development (88). Recent knowledge also suggest that thin internalization is one of the early risk factors experienced by almost half of the girls who later developed threshold or subthreshold bulimia nervosa or binge ED. The experience of thin appearance ideal internalization also emerges early and

before high levels of negative affect and body dissatisfaction (100). The relationship between appearance internalization and health outcomes is not fully understood. Some studies investigating muscular and athletic appearance internalization and drive for leanness conclude that these outcomes are less associated with measures of DE or EDs in females compared to males because the muscular and athletic ideal is less relevant for females (98, 101) and that striving for a lean body appearance is less maladaptive than experiencing a high drive for a thin or muscular appearance alone (102). However, there are reasons to believe that appearance ideals have shifted during the past decade, with a muscular body with low body fat to achieve muscle definition and leanness being idealized for both boys and girls (103, 104) with potential negative mental health and ED outcomes (104, 105).

Body image and social media

Several models describing body image and EDs have been developed using a sociocultural theory. These models highlight three domains of social influence acting as precursors for appearance internalization and social comparison: peers, family, and media (53-56, 59). Social media networking sites (social media) have grown drastically in the past decade, enabling a constant flow of idealized images and messages communicating what appearance is the most desirable. Almost 90% of adolescents report being online almost constantly (106). This growth makes social media an important arena for social influence and comparison that transmit societal messages of appearance. This recognition has resulted in a growing interest in how use relates to and affect adolescents' mental health, body image, and risk of DE and ED development (57). Type, duration, and frequency of social media exposure have been linked to negative health outcomes. First, social media have been identified as an important source of unhealthy lifestyle and fitness inspiration since "influencers" often promote physical fitness through extreme diet and exercise regimes (103, 107-109) where the use of muscle-building supplements is often portrayed as a necessity to achieve leanness and muscularity (110). These fit and lean appearance ideals are falsely portrayed as being healthier than the more traditional thin and slender ideals (104, 105, 111-113). Second, studies have concluded that more time spent on and more frequent use of social media negatively affect different mental health outcomes such as anxiety (114), depression (115), appearance internalization (116), body image (116, 117), and ED symptoms (117, 118). Other aspects of social media usage potentially influencing and affecting body image and mental health are the occurrence of bullying (119, 120) and social comparison related to aspects other than appearance (121) including striving for more likes, positive social feedback, and feelings of loneliness (122-125). However, the findings on the association

between social media and mental health are conflicting since one should consider types of social media usage (problematic versus nonproblematic, time versus type of exposure, etc.), several developmental trajectories, and individual differences in personality when evaluating how social media affects mental health (126-128). For example, a study by Steinsbekk, Wichstrøm (129) found that following, liking, and commenting on others' activity rather than self-oriented use on social media negatively predicted self-esteem in girls but not in boys. Furthermore, being a passive observer on social media without the social interaction may have a more negative impact on appearance self-esteem than social media usage focusing on social interaction (130). Importantly, it seems that social media usage has a stronger negative impact on girls than on boys (129, 130).

Self-esteem

One definition of global self-esteem is "the positivity of the person's self-evaluation" (131). Global self-esteem comprises several self-concept domains (132) and is considered both a state and a trait characteristic (133). Trait characteristics of global self-esteem are more stable and less affected by stressful life events than state self-esteem (134). It is estimated that approximately 70 to 85% of the variance in global self-esteem is accounted for by trait factors, and up to 30% of the variance is explained by state characteristics (133, 135).

Self-esteem gradually increases up to late childhood before it decreases among girls during adolescence (134, 136). During the transition to adulthood, self-esteem increases and reaches a long peak during late adulthood before it decreases substantially during older age (136). Self-esteem is found to be a predictor of central life outcomes such as quality of life, life satisfaction, education, and occupational success (132, 137) as well as both mental and physical health. More specifically, low self-esteem is a universal risk factor for ED development (138) and together with negative affect (symptoms of anxiety and depression) is a mediator between body dissatisfaction and DE in adolescent girls (139).

Some domains of self-esteem may be especially important for global self-esteem in different developmental stages from childhood to adulthood. A study by von Soest, Wichstrøm (132) examined domain-specific self-esteem and its relationship with global self-esteem in children, adolescents, and young adults using a longitudinal design. The researchers found that appearance-self-esteem became more important for maintaining global self-esteem in adolescence. Moreover, social self-esteem had an increased influence on global self-esteem with age. This suggests that interventions successful in improving body image and peer relationships could potentially have an impact on global self-esteem in adolescents.

Body image flexibility

Body image flexibility has branched out from the broader concept of psychological flexibility and is a psychological construct within the field of positive psychology (140, 141). Body image flexibility is considered an important part of positive body image (142). Body image flexibility is the ability to openly experience and accept negative and stressful events challenging body image without compromising chosen values (141). Furthermore, body image flexibility reflects an individual's ability to constructively cope with stressful life events and not engage in DE behaviors (140).

Body image flexibility is not widely studied in adolescents in general. Body image flexibility is found to protect adolescent girls from developing body dissatisfaction after internalizing societal appearance ideals (143). Additionally, experiencing higher body image flexibility may act as a protective factor against mental distress caused by body dissatisfaction in young adult men and women (144). Moreover, body image flexibility acts as an mediator between negative and positive affect (61) and appearance comparison (145) and ED symptomatology. Furthermore, body image flexibility may act as a mediator (62) and moderator (146) between ED cognitions and ED behaviors, indicating that individuals with high body image flexibility may experience ED cognitions without engaging in ED behaviors. Importantly, there is evidence that body image flexibility could be an important component in the ability to maintain a positive body image while experiencing body dissatisfaction (147). A large body of evidence suggests that body image flexibility is susceptible to change through psychological interventions (140). Previous scholars have advised that body image flexibility should be targeted as a mechanism of change in ED prevention interventions (62). However, only one universal school-based intervention study has included body image flexibility as an outcome measure (148). Moreover, it has been recommended that the relationship between body image flexibility and other psychological contracts should be examined using a causal design (140).

Negative affect

Negative affect is an umbrella term used to summarize the feeling of emotional distress and incorporates a broad spectrum of unpleasant emotions such as depression, anxiety, fear, irritability, shame, and guilt (149, 150), or more broadly, the experience of sadness (151). Scholars disagree about the direction of the relationship between different measures of negative affect and (risk of) ED development or body dissatisfaction. Some have argued that emotional distress predicts future ED onset (152) or acts as a mediator between body

dissatisfaction and ED symptoms (139, 153). Moreover, depressive symptoms may also predict lasting high body dissatisfaction (87). However, research suggests that the relationship between negative affect and EDs or ED symptomatology are bidirectional (100). Nevertheless, negative affect, either defined as mental distress, anxiety, depression, or symptoms of such, is related, tends to co-occur in individuals with EDs (154), and predicts ED severity over time (155).

Lifestyle, body image, and eating disorder development *Weight status*

Several factors may cause or contribute to abnormal weight development during childhood and adolescence. Genetic inheritance may put children in different body weight and adiposity developmental trajectories (156, 157). Moreover, parental eating and feeding habits and children's maternal attachment act as important influences that may predict weight status and eating behaviors later in life (158-160). Independent of initial cause, studies suggest that it is likely that the relationship between weight status and mental health is bidirectional (161, 162). Thus, higher BMI has a negative impact on mental health over time. Furthermore, mental health problems may contribute to continued weight gain due to unfavorable eating habits, physical inactivity, and medications. Additionally, individuals may also be influenced by genetic factors disposing them to both weight gain and mental disorders (163). In relation to EDs, premorbid BMI during childhood is found to predict later development of both restrictive and nonrestrictive EDs (164, 165). Moreover, DE behaviors tend to track over time and increase the risk of more rapid weight gain in girls (41). Independent of the causal direction, having a very low BMI in adolescent boys and a higher BMI in boys and girls is associated with an increase in ED symptomatology (166). This may have several explanations. Being overweight is associated with negative social sanctions and often described in relationship with less desirable personal characteristics such as being lazy and lacking willpower and discipline (167, 168). Such stigma may inflict feelings of shame and guilt and negatively impact mental health (168, 169). In addition, the experience of being far from the culturally idealized appearance standard may result in more negative appearance comparisons, higher body dissatisfaction, and a higher risk of engaging in muscle-building behaviors and ED development (54, 170, 171).

Physical activity and exercise

Physical activity and exercise are positively related to body image through the mechanisms of enhanced self-esteem, mastery, and self-efficacy (172-174). In addition, exercise may influence several mechanisms that may act as risk or protective factors for EDs such as

influencing body weight and body composition, reduced symptoms of anxiety, depression, and stress, and enhanced self-esteem, positive affect, social support, and overall quality of life (175). There are several potential mechanisms explaining how exercise influences brain physiology and how such influence may improve mental health. For example, exercise increases the excretion of endorphins and important neurotransmitters (i.e., serotonin, noradrenalin, and dopamine), which may reduce symptoms of anxiety and depression (174). Moreover, aerobic exercise may improve neuroplasticity due to increased mitochondrial genesis increasing mitochondrial number, and improved oxygen utilization capacity may enhance mood (174, 176, 177). Exercise is also likely to enhance learning and memory and reduce stress-related disorders such as anxiety and depression by increasing the protein kinase mammalian target of rapamycin in several parts of the brain (178-180). Disturbances in the hypothalamic-pituitary-adrenal (HPA) axis function may cause increased or reduced production of cortisol and other hormones influencing stress and energy metabolism. Exercise is found to improve the function of the HPA-axis and reduce the HPA response to stress. Dysfunction and hyperreactivity of the HPA-axis are especially present among individuals with anxiety and depression (174).

However, several aspects of physical activity and exercise are important in relation to body image and EDs, such as type, context, and motives for exercise. While there is strong evidence of the effect of physical activity and exercise on mental health, important psychological mediators and moderators may exist. Research suggests that the positive effect of physical activity and exercise on body image and ED risk is only or more present among individuals with less appearance-based motives for exercise and lower exercise dependence and among individuals who experience intrinsic motives for exercise (175, 181, 182).

Moreover, exercise context and competitive sport participation may influence the positive relationship between exercise and mental health and body image. Participating in exercise contexts that emphasize appearance or body weight may increase appearance internalization and appearance comparison and result in increased body dissatisfaction, which may increase the risk of ED development. The fitness center context has been identified as a potential arena acting as a source of appearance pressure (183). Moreover, engaging in weight-sensitive sports is known to act as a major risk factor for ED development (184). Weight-sensitive sports may be classified into three categories: 1) weight class sports where participants compete in predefined weight categories and being at the highest possible weight within the weight category represents a competitive advantage (e.g., wrestling, rowing, sailing, boxing),

2) aesthetic sports where performance is determined by appearance and aesthetic presentation (e.g., diving, gymnastics, equestrian dressage), and 3) gravitational sports where performance is heavily reliant on forward locomotion or air time and thus favors low body weight (e.g., long-distance running, cross-country skiing, horse racing and jumping, ski jumping). In addition, early sport specialization, injuries, and sexual harassment or inappropriate interpersonal behavior can be additional risk factors for ED development that are highly relevant among athletes (185-188).

Muscle-building supplement use in the context of body image and eating disorders

Adolescents use a wide range of methods to change or enhance their appearance. Several are recognized as DE behaviors, such as fasting, excessive exercise, using dieting pills, and vomiting (4). Another group of products often used by adolescents are muscle-building supplements. Adolescents' use of muscle-building supplements is often motivated by a belief that it may improve muscle growth, appearance, and sport or exercise performance (189, 190). Supplements, which are often consumed to increase muscle size or tone, are protein and creatine supplements, sport bars and drinks, energy drinks, and various types of vitamins (191, 192), while supplements to aid weight and fat loss to achieve muscle definition include dieting pills, dieting supplements, fat burners, and herbal products (192). Some adolescents also start using drugs and medication to change their weight or shape, such as diuretics, laxatives, stimulants, and different types of androgenic steroids (10, 193, 194).

For many, the use of muscle-building supplements may seem like a shortcut in the mission of acquiring the ideal appearance. Therefore, it is not surprising that the use of muscle-building supplements is associated with higher muscle-oriented body dissatisfaction in boys (191) and weight reduction and muscle-building behaviors in both girls and boys (195). In addition, young male and female users of ergogenic supplements (i.e., creatine supplements) experience higher dietary restraint, eating concerns, and body weight and shape concerns (196), putting them at increased risk for EDs. Adolescent use of sport supplements is not recommended (197). Properly administered use of noncontaminated protein or creatine supplements in experimental studies has not been linked to health risks in adults (198). Nevertheless, research findings suggest that the use of such supplements in a nonexperimental setting is related to several negative health outcomes in adolescents (199, 200) that may be partially related to a high proportion of contaminated products (201) leading to severe and unintended health consequences (202, 203). In addition, use may also act as a

gateway to future steroid use (204, 205). Thus, adolescents should not use supplements to enhance performance or appearance (197).

Prevalence of muscle-building supplement use

Various conceptualizations of supplement use across studies complicate the determination of prevalence of use. Studies report that adolescent girls consume considerably less musclebuilding supplements than adolescent boys do. However, the scientific evidence regarding girls' use is scarce. Previous studies on muscle-building supplement use involving adolescents in the general population found a lifetime or 12-month prevalence of protein supplement use of between 29 and 50% in boys (191, 206-208) while 6.3% and 16 to 25% of boys may be frequent or current users, respectively (189, 191, 208). In comparison, previous studies report a lifetime or 12-month prevalence of protein supplement use of 2 to 20% among adolescents (203, 208). Thus, 2% and 9% of the users could be considered more frequent or current users, respectively (189, 208). Meanwhile, the estimated overall proportion of general adolescents currently or previously using creatine supplements varies from 0.6 to 22.2% in boys and 0.6 to 3% in girls (198, 203, 206, 209).

Universal and school-based prevention of eating disorders in adolescents

The field of ED prevention has grown in the past 30 years, expanding the available knowledge about successive prevention strategies. Most often, universal prevention of EDs does not yield large effect sizes in reducing risk factors or enhancing protective factors (6). This issue is mainly related to the nature of universal prevention where the target population is mainly healthy participants with less room for improvement than in targeted or indicated prevention programs. Nevertheless, the results from a wide range of universal prevention programs are promising (6, 210).

Furthermore, universal prevention of EDs includes features from both universal health promotion and disease prevention because individuals are included regardless of their baseline risk status. Most participants have a low level of baseline ED risk and would probably never develop an ED independent of participation in the intervention. However, enhancing protective factors and reducing risk factors could be health promotive. Furthermore, for individuals with elevated baseline risk, the same positive development in risk and protective factors could act as both preventive and health promotive.

Table 1 summarizes studies from the past two decades that aimed to prevent EDs or promote body image in a universal, school-based, and coeducational setting by applying a randomized and controlled design.

Table 1. Su	ummary of univer.	Table 1. Summary of universal, school-based, and co-educational eating disorder prevention studies applying a randomized controlled design between 2000 and 2021	der prevention studies	applying a	randomized contro	illed design between 200	0 and 2021		
Author	Sample (boys/girls)	Intervention and delivery	Theory	Follow- up	Body image	ED symptomatology	Internalization/ pressure	Self-esteem	Mental distress
O'Dea and Abraham (211)	Age 13.0 (11- 14) y N:470 (173/297) Australia	Self-esteem (everybody's different). 9 x 50-80 min sessions Classroom based, teacher led, psychoeducational + interactive elements homework	Educational theory (cooperative, interactive, and student-centered learning	3	↔ BD	↓ Drive for thinness girls (LFU) ↔Dieting		↑ A thletic competence	 Anxiety →Depression
Dalle Grave, De Luca (212)	Age: 11.6 (11.12) y N: 106 (45/61) Italy	ML + nutrition 6 sessions + 2 booster sessions Classroom based, Psychoeducational + interactive elements. Homework	Cognitive behavioral theory	12	↔ WSC	↓ Eating concern ↓ EAT (LFU) ↔ EDEQ			
Wade, Davidson (213)	Age: 13.4y N: 86 (53/33) Australia	ML 5 x 50 min sessions. (go girls) Classroom based teacher led (male) Psychoeducational +		3	↓ WSC ↔ BD	↔ Dietary restraint		↑ Close friendships ↓ Behavioral conduct	
		Self-esteem interactive elements (everybody's different)			$\leftrightarrow \text{WSC} \\ \leftrightarrow \text{BD}$	↔ Dietary restraint		↓ Scholastic competence	
Ghaderi, Mårtensso n (214)	Age: 11-13y N: 164 (77/87) Sweden	Self-esteem (everybody's different) 9 x 50-80 min sessions Classtroom based, teacher led. Psychoeducational + interactive, homework		post	↔ WSC ↔ BD	↔ EAT			↔ Anxiety↔ Depression
Mccabe, Ricciardel li (215)	Age:10.2 (8- 13) y N: 368 (195/173) Australia	Self-esteem and physical activity (ACE-Kids) 8 sessions, class/school based, teacher led. Psychoeducational + physical activity + interactive elements		post	↔ BD				↓ Negative affect boys ↑ Positive affect boys
Wilksch and Wade (216)	Age: 13.6y N: 540 (267/273) Australia	ML (media smart) 8 x 50 min Classroom based, researcher led (male). Psychoeducational + interactive elements	DPBB Inoculation theory	30	↓ WSC ↓ LFU boys) ↓ BD (LFU boys)		↔ Internalization ↔ Pressure	† Boys (LFU)	↔Depression
Gonzalez, Penelo (217)	Age: 13.5y N: 443 (189/254)	ML Classroom based, 2 x 90 min + 2 x 60 professional led. Psychoeducational,	Social-cognitive theory	30		↓ EAT	↓ Impact of idealized appearances		
	Spain	ML + nutrition interactive and 3 x 90 min + 2 x 60 practical activism min				↓ EAT	↓ Impact of idealized appearances		

Author Sam	Sample (boys/girls)	Interve	Intervention and delivery	Theories	Follow- up	Body image	ED symptomatology	Internalization/ pressure	Self- esteem	Mental distress
Wilksch (218)	Age: 12.4y N: 51 (24/21) Australia	ML (media smart) 8 x 50 min Classroom based, teacher led Psychoeducational and intera	ML (media smart) 8 x 50 min Classroom based, teacher led. Psychoeducational and interactive	DPBB Inoculation theory		↔ WSC ↔ BD	↔ Dietary restraint	↔ Internalization	¢	↔ Depression
Bird, Halliwell (219)	Age: 10.4 (10- 11) y N: 88 (46/42) UK	ML (happy being me) 3 x 60 min Classroom based, research led, psychoeducational and interact	ML (happy being me) 3 x 60 min Classroom based, research led, psychoeducational and interactive	Etiologic theory	ŝ	↑ BS girls	↓ Dietary restraint ↓ Emotional eating girls (LFU)	↓ Internalization boys (LFU	¢	
Wilksch and Wade (220)	Age: 12.7y N: 114 (63/51) Australia	Lifestyle (life sm 8 x 50 min. Classroom based Psychoeducation	Lifestyle (life smart) 8 x 50 min. Classroom based; researcher led (male). Psychoeducational + interactive elements	DPBB Inoculation theory	Post	↓ WSC girls ↓ BD girls	↔ Dieting	↔ Internalization		↔ Depression
Wilksch, Paxton (221)	Age: 13.2y N: 1316 (476/840)	ML (Media smart)	8 x 50 min. Classroom based, Student led.	DPBB Inoculation theory	12	↔ WSC ↓ BD boys (LFU)	 ↔ Dieting ↔ Eating concern 	 ↔ Internalization ↔ Pressure 		↔ Depression
	Australia	Lifestyle (Life smart)	Psychoeducational and interactive			↑ WSC girls ↓ BD boys (LFU)	↑ Eating concern girls ↔ Dieting	↑ Pressure girls (LFU)		↓ Depression boys
		ML (HELPP)				↔ WSC ↔ BD	 ↔ Dieting ↔ Eating concern 	↓ Internalization boys (LFU) ↔ Pressure		↔ Depression
Mora, Penelo (222)	Age: 13.4 (12- 15) y N: 200 (100/100)	ML + nutrition (Model Female Aesthetic)	10 x 120 min. Classroom based, researcher led. Active education and	Social-cognitive theory	13	↔ BD	$\leftrightarrow \text{EAT}$	↓ internalization ↔ Pressure	←	
	Spain	Theatre alive	psychoeducational			↔ BD	$\leftrightarrow \text{EAT} \\ \leftrightarrow \text{SCOFF}$	↓ Internalization (LFU)		
Johnson, Burke (223)	Age 13.6y N: 308 (161/147) Australia	Mindfulness (.be "dot be") 8 x 35-60 min. Classroom based, professional le Activities/exercises + homework	Mindfulness (.be "dot be") 8 x 35-60 min. Classroom based, professional led. Activities/exercises + homework	Mindfulness-based cognitive therapy.	ŝ	↔ WSC				↑ Anxiety boys ↔ Depression
Gumz, Weigel (224)	Age: 14.5y N: 1452 (808/644) Germany	ML + body image + nutritic educational. 3 x 90 min professional led Stationary, couple delivery. Psychoeducational and inter	ML + body image + nutrition + ED educational. 3 x 90 min professional led Stationary, comple delivery. Psychoeducational and interactive	Theory of cognitive dissonance	9		⇔ EDEQ	↔Internalization ↑ Pressure (LFU)	\$	↓ Anxiety (LFU) ↔ Depression

$\rightarrow \leftarrow \rightarrow -$	E E	ta	³ model, post ment ork, post ork, 12 tills 12 th chosocial of red eating red eating red eating
$\rightarrow \leftarrow$	LFL	#	model, post e youth post ork, post ork, 12 of the last chosocial of red eating red eating red eating
	LF.		ills 12 chosocial of red eating cognitive 12 oninistic
↓ Drive for thinness girls			cognitive 12 ninistic
J) ↔ Dietary restraint	Fl	36 † BS (LFU)	
↔ EDEQ		2 BS↑	

17

Study characteristics

Australia was the country with the most published studies with eight studies published between 2000 and 2016 (211, 215, 216, 218, 220, 221, 223). Other studies were conducted in Spain (217, 222, 227), the United Kingdom (219, 228), Germany (226), Italy (212), Sweden (214), India (229), and Israel (225). The number of participants varied considerably from 51 to 100 (148, 213, 218, 219) up to 1,300 to 1,500 (221, 224, 228). The ages of included participants ranged from 8 to 16 years where none of the studies had a mean age below 10 years. Most intervention programs were conducted in secondary schools and included participants with a mean age between 11 and 14 years (211-214, 216-218, 220-223, 225, 226, 228, 229), while only one study was performed with high school students (148).

Types of interventions

All studies aimed to prevent EDs or body dissatisfaction and targeted psychological, cultural, or social risk factors such as appearance internalization, perceived media pressure, peer influence, teasing, perfectionism, negative or positive affect, and BMI and lifestyle. Most studies used a media literacy approach either alone or in combination with either a self-esteem and/or nutrition and lifestyle approach. In total, eight "pure" media literacy interventions were performed in six studies, such as the Media-Smart program (216, 218, 221), Happy Being Me or a similar program (219, 221), the Go Girls! program (213), or the "Eating, feminine, aesthetic beauty model and the mass media: How to train critical students in secondary schools" (Model Female Aesthetic) program (217). The Everybody's Different program was the only pure self-esteem program tested in three interventions (211, 213, 214); however, six other multicomponent interventions included self-esteem as an approach (148, 215, 225, 226, 228, 229). The Life-Smart program was the only program that uses a lifestyle approach alone (220, 221); however, a lifestyle or nutritional approach was implemented in six other multicomponent interventions (148, 217, 222, 224, 226, 227). Three programs included active education and included a physical activity (215), mindfulness (223), or drama approach (222) while only one used a cognitive behavioral approach (212). The majority of programs were multicomponent, meaning they used several approaches within an intervention. These included the Dove Confident Me (228, 229), POtsdam Prevention at Schools (226), In Favor of Myself (225), ReBel (148), and Model Female Aesthetic (217, 222) programs. Three studies tested the effect of two types of interventions (213, 217, 222), while Wilksch, Paxton (221) compared the effects of three different interventions to a control group.

Intervention framework

All of the studies described their interventions in detail and argued for the development of the interventions with reference to scientific knowledge. Most of the studies used one or several theoretical frameworks or models as a foundation for their interventions, while only six studies report applying a specific theory for intervention delivery (148, 211, 216, 218, 220, 221, 224).

Delivery

All studies were school based and delivered within a school or classroom setting. Three interventions were delivered using active education (215, 222, 223). Most of the interventions were delivered by trained teachers (211, 213-215, 218, 226, 228, 229), researchers within the field (216, 219, 220, 222, 227), or graduate or postgraduate students in relevant fields of study (221, 225). Only one study was peer led (148), and one did not report the type of facilitator (212).

Follow-up

Only four studies did not include follow-up assessments (148, 214, 215, 220), while eight studies included a 12-month or longer follow-up (212, 216, 217, 221, 222, 226-228).

Outcome measures

Eating disorder symptomatology

The majority of studies also included measures of ED symptomatology or behaviors using validated measures such as different versions of the ED Examination Questionnaire (EDEQ; 230-232); ED Inventory (EDI; 233); Three-Factor Eating Questionnaire (234); Eating Attitudes Test ((235-237); Sick, Control, One, Fat, Food questionnaire (238); or Dutch Eating Behavior Questionnaire (239).

Weight and shape concerns and body image

Most of the studies used several outcome measures to conceptualize ED risk and protective factors. All studies but two (217, 224) included measures of body image such as weight and shape concerns, body dissatisfaction, or body satisfaction. Instruments used for assessing body image were weight and shape concerns measured by the EDEQ or Killen's scale (232, 240), EDI body dissatisfaction subscale (233), figural rating instruments (241, 242), or the Body Image Body Checking Questionnaire (243). Only one study (215) used single items to assess body dissatisfaction (244), while measures of body satisfaction were the Body Esteem Scale for Adolescents and Adults (245) or the Body Satisfaction Visual Analog Scale (246).

Other risk and protective factors

Sociocultural attitudes and impact on body image were measured in 14 studies by different versions of the Sociocultural Attitudes Towards Appearance Questionnaire (98, 247, 248) and the Questionnaire on Influences of Aesthetic Body Ideal (249, 250). These instruments measure the degree of appearance ideal internalization and sources of appearance pressure and how these influence body image.

Dimensions of self-esteem or global self-esteem were measured in 11 studies using four different instruments: the BECK Self-Concept Inventory (251), the Self-Perception Profile for Adolescents (252), the Rosenberg Self-Esteem Scale (253), or the Single-Item Self-Esteem Scale (254). Depression and anxiety, often conceptualized as positive and negative affect, were measured with a wide range of validated instruments: the Depression Inventory (255), Depression Patient Health Questionnaire-9 (256), Generalized Anxiety Disorder Scale-7 (257), the Children's Depression Inventory (258), the Positive and Negative Affect Schedule for Children (259), the Depression Anxiety Stress Scale Short Form (260), the State-Trait Anxiety Inventory (261), the Multidimensional Anxiety Scale for Children (262), and the Trait Scale of Emotional-States Meta-Knowledge (263).

Main findings from eating disorder prevention interventions Most interventions except those from five programs (213, 214, 216, 218, 223) improved at least one

of the outcomes measured, while some programs had unfavorable outcomes such as the increased weight and shape concerns, eating concerns, and thin internalization observed among girls in the Life-Smart program (221); the poor Everybody's Different program outcomes with regard to self-esteem (213); and increased anxiety among boys who participated in the mindfulness program (223).

Among the eight studies, when examining the effect of 10 interventions with a long follow-up period (\geq 12 months), only three interventions showed improvements in ED symptomatology (212, 217, 226). However, the two interventions in the study by Gonzalez, Penelo (217) were the only ones with similar improvements in ED symptomatology in boys and girls. No study improved body dissatisfaction, but the study by Jordana Ovejero, Espinoza Guzmán (227) found a 12-month effect on body satisfaction. In addition, four interventions from three studies with longer follow-up periods reported reduced internalization of appearance ideals or societal influence on body image (217, 221, 222, 226), but with no effect observed in boys in one study (226). Only one intervention enhanced

(global) self-esteem (222), and one intervention reduced symptoms of depression in boys (221). Unfortunately, no studies reduced perceived appearance pressure or symptoms of anxiety.

Previous research is promising, and several intervention programs have features that may be beneficial to include in future intervention programs such as the media literacy approach and a multicomponent and interactive intervention format. However, many studies have a small sample size, have a short follow-up period, do not create effects on multiple outcomes, and have not included outcomes adapted for boys and girls within the muscular-oriented dimension of body image. Moreover, only three studies (224, 225, 264) have examined mediators accounting for the intervention effect in these studies. None of these studies have investigated change mechanisms in boys and girls separately or included mediators that could be especially relevant for boys and girls internalizing an athletic or muscular appearance ideal. These limitations makes it difficult to draw conclusions regarding lasting effects, effects in boys, and which psychological factors to target within an intervention to improve the effects in girls and boys.

Prevention of muscle-building supplement use in adolescents

Initiatives to prevent supplement use have mainly been performed among males and athletes with less attention paid to general adolescents. However, one study has replicated the Athletes Training and Learning to Avoid Steroids (ATLAS) program with regular adolescent boys (265). The program was school based and teacher led and comprised nutritional, supplement, and steroid education and practical strength training. The pilot study by Yager, McLean (265) showed that the ATLAS participants had small improvements in body image; unfortunately, the researchers did not observe any effects with regard to supplement use. Another steroid prevention program conducted in Norway that included regular adolescent boys and girls found a positive effect in overall nutritional behaviors that included less use of supplements among the intervention group receiving the theory-based educational program (266). However, whether the program reduced or prevented the actual use of supplements is unknown. The Athletes Targeting Healthy Exercise and Nutrition Alternatives program for adolescent female athletes has faced long-term evaluation, but unfortunately, the immediate reduction in DE behaviors and supplement use (267) did not last to the three year followup (268). Nevertheless, the results still contribute with important knowledge about mechanisms of change in the prevention of muscle-building supplement use and DE behaviors in female adolescent athletes. The study reported that increased knowledge was a primary mediator for the change in several attitudes, finally explaining the effect on supplement use and DE behaviors nine months after

the intervention (269). However, the study reported unstandardized results, making it difficult to draw conclusions related to the strength of the relationship.

Research gaps

Previous universal and school-based prevention programs have yielded promising findings since most programs succeed in improving at least one known risk or protective factor. Despite promising findings, most of the effects are lost over time and are generally weaker among boys compared to girls.

Increased attention toward boys' body image and expression of body dissatisfaction and DE may improve intervention effect. More specifically, aiming to reduce the internalization of a broader spectrum of appearances such as muscular and athletic internalization could make the preventive program more appealing and relevant to a broader spectrum of adolescents, especially boys. In addition, interventions aiming to prevent EDs or body dissatisfaction should include measures of supplement use and dissatisfaction with muscularity (270).

Nevertheless, awareness when developing and implementing the intervention is important to avoid creating potentially harmful effects. The only program reporting a long-term undesired effect was a lifestyle approach (221) that created an increase in weight and shape concerns and eating concerns among girls. This may highlight that special precautions should be taken when targeting lifestyle in girls. The individual performing the intervention needs to be educated and competent in the areas of exercise, nutrition, psychology, and adolescent development to ensure that topics are presented to and interpreted by the adolescents in a health-promotive manner, where the emphasis should be on body functionality and how a healthy lifestyle may promote a positive body experience (182, 271). All previous interventions targeting lifestyle or nutrition were led by teachers or by professionals, researchers, or students within the area of psychology. Special competence in nutrition and lifestyle seems to have been lacking. Moreover, no universal and mixed gender intervention has aimed to prevent the use of muscle-building supplements, such as protein or creatine supplements, in regular high school adolescents. Aiming to reduce the risk of ED development by targeting several psychological factors influencing body image may also create an intervention effect in supplement use. In addition, targeting supplement use may be especially relevant for adolescents who fall within the muscular and athletic-oriented spectrum of body idealization and dissatisfaction.

Finally, there is a need for increased knowledge about mediators in universal prevention interventions to bring the field forward and notably, to examine whether change mechanisms differ between boys and girls. This may seem relevant since boys tend to benefit less from ED prevention interventions than girls.

Taken together, future research may benefit from developing and performing interventions that capture a wider range of risk and protective factors for ED development and aim to capture muscularoriented dimensions of body image in both the intervention and assessments. In addition, the arenas for social influence are rapidly developing, with social media representing one of the most comprehensive social arenas for adolescents. This means that interventions may be more effective if they are developed further to also target social media and aim to make adolescents literate in unhealthy social media messages and strengthen adolescents' skills and ability to take action related to their own social media use. Of the studies presented, few created effects in multiple outcomes. It may be debated whether finding intervention effect in only one outcome is enough to create a sustained effect of reducing the risk of ED development. In addition, many interventions lose their effect during the follow-up period, which indicates that further refinements and testing are necessary to justify implementation in a universal setting. Moreover, few studies with a large sample size have included a follow-up equal to or longer than 12 months, hampering the generalizability and limiting the possibility of evaluating whether implementation of the intervention in schools is justified. There is a need for intervention studies including a large sample size that are successful in creating lasting effects in multiple risk and protective factors for ED development in both boys and girls.

Aims of the thesis

In the following three papers, we aimed to

- 1) Investigate the proportion of boys and girls using muscle-building and dieting supplements.
- 2) Investigate if such use was associated with risk and protective factors for ED development, sport and exercise participation, and immigrant status.
- Investigate the immediate and long-term effect of the HBI intervention on risk and protective factors for ED development and muscle-building and dieting supplement use among boys and girls.
- Explore potential mediators for the effect of intervention on ED symptomatology and musclebuilding supplement use in boys and girls.

Methods

Study design

The Healthy Body Image (HBI) intervention (272) is a cluster-randomized controlled trial. A clusterrandomized design with 1:1 ratio was applied to minimize contamination biases within schools. Each school represented an individual cluster to reduce the risk of diffusion of effects due to information crossover between intervention and control students. The schools were randomly allocated to either the intervention (s = 14) or control (s = 16) group to equalize school size and capture the urban-rural dimension, ensuring that all regions in the catchment area were included. The randomization was performed by a professional not affiliated with the research team.

Power calculation

The power calculation was based on two comparison groups and used an α level of .05 and an average within-cluster sample size of 70 students. The expected effect size was 0.28 and based on one previous meta-analysis investigating the intervention effect on body image-related outcomes (273). We assumed that the within-cluster dependency accounted for 3% of the variation in mental health and body image outcomes. For each group, 10 clusters were needed to achieve a statistical power of 81%. The total required sample size was calculated to be 10×2 groups \times 70 students in each cluster, resulting in a requirement of 1,400 students.

Recruitment of schools and participants

The school and participant flow at all measurement points is presented in Figure 3.

Schools

The recruitment process considered all public and private high schools from all districts in the Oslo and Akershus counties for inclusion. The study included all 12th-grade classes following a general study program. Students in vocational study programs were excluded. In the fall of 2016, 50 schools were identified to be eligible for inclusion. An invitation letter including a short description of the study was sent by email to the school principals and administrators. Schools that accepted the invitation were given a thorough description of the study, and information meetings were scheduled to provide oral study information to school leaders, teachers, and students.

Participants

A total of 3,947 students aged 16 to 18 years from the 30 consenting schools were eligible for inclusion. We arranged a meeting at each school, and all students were thoroughly informed about the study aims and the implications of participation. They were also asked to provide their email address to be reachable. The students subsequently received an information letter, an invitation to participate in the study, and an informed consent letter together with the questionnaires. After the baseline, all students who completed the posttest questionnaire were offered a movie ticket (a value of \$15). Due to limited funding, we were only able to invite participants to the posttest who had consented and partially answered the baseline questionnaire. Additional funding made it possible to reinvite all those who had consented at the baseline to the 3-month follow-up, thereby increasing the number of participants from the posttest to the 3-month follow-up. All students who consented at the baseline were reinvited to the 12-month follow-up.

Study flow

The study was conducted from March 2016 until January 2018. After ethical approval, the intervention was piloted, and adjustments were made prior to the main study. Study flow and measurement points are shown in Figure 4.

Data collection

All questionnaires were completed electronically outside school hours using the web-based survey tool Survey XACT by Ramboll, Norway. The survey tool enabled the survey to be paused during completion, and all questions had to be answered to proceed with the questionnaire. The survey tool automatically adjusted its layout to different devices, making it possible to use a mobile phone, tablet, or laptop. All respondents were included in a draw to win gift cards with a value of 500 to 2,000 NOK (\$50 to 200 USD).

Methods

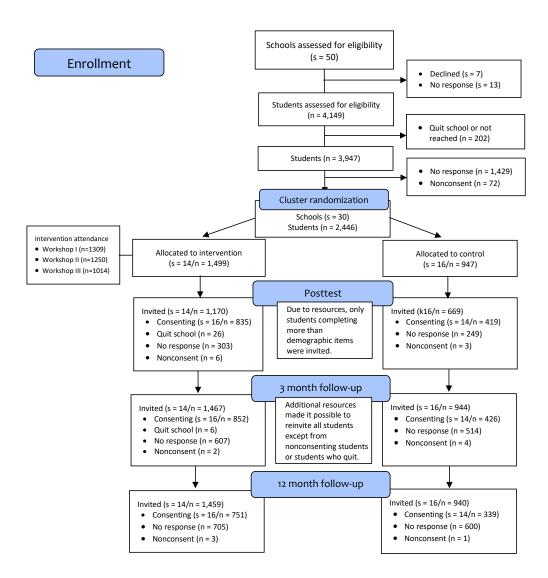
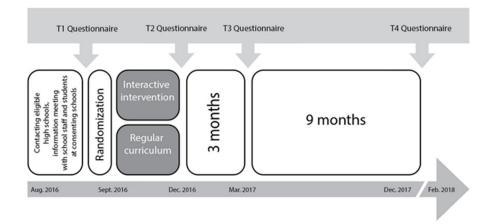
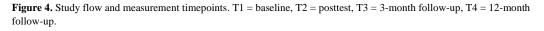


Figure 3. Recruitment, randomization and participant flow. s = number of schools (clusters), n = number of students. The figure presents number of consenting students. The number of students for the outcome measures varies between the different instruments.





Ethics

The study met the intent and requirements of the Health Research Act and the Declaration of Helsinki and was approved by the Regional Committee for Medical and Health Research Ethics (2016/142). The study was further enrolled in the international database of controlled trials at www.clinicaltrials.gov (ID: PRSNCT02901457). This work was supported by the DAM Foundation (2016/F076521) through the Norwegian Woman's Public Health Association (H1/2016). A commercial sponsor (TINE AS) supported the study after the study protocol was published but was not involved in data collection, data analysis, or the writing of the present paper.

Students at consenting schools who did not want to participate in the study (i.e., answer the questionnaires) also followed the HBI intervention. However, they were not included in the analyses because they did not complete the questionnaires. After the final 12-month follow-up, control schools were offered one lecture wherein the intervention highlights were compressed. Personal backup or stop procedures were not considered relevant due to the nature and focus of the intervention.

The Healthy Body Image intervention

Theoretical framework

The HBI intervention uses important aspects and considerations from the sociocultural theory. The theory highlights that social and cultural influences are dominant in individual development and that

learning is mainly a social process (274, 275). This framework is widely used in understanding the role of social and cultural influences in ED development (52) and is often used in body image and ED prevention interventions (see Table 1). More specifically, sociocultural theories explain how cultural and societal ideals of appearance are transmitted in social interactions with family, peers, and social and mass media and further internalized at an individual level.

The developmental theory of embodiment (276) was also applied when developing and performing the intervention to enhance the health-promotive and salutogenic features of the intervention (277). The developmental theory of embodiment builds on a philosophical mindset that the body and mind are unified and that the lived experience happens through the body shaped by cultural forces (278). The application of the theory of embodiment may provide an important dimension to ED prevention interventions that may facilitate more positive intervention outcomes (279).

Intervention method

The elaboration likelihood method of persuasion model was used when developing the intervention method to facilitate change in attitudes. This theory states that repeated exposure to written, verbal, or nonverbal messages facilitates cognitive elaboration of the content of the messages (2). Persuasion by cognitive elaboration increases the likelihood that the messages delivered in the intervention are processed through a central cognitive route as opposed to a peripheral cognitive structure change and central attitude changes, which means that new cognitions are adopted and stored in the memory. The end point of a successful cognitive elaboration process is sustained change in attitudes that in turn could predict behaviors (2).

To create cognitive elaboration, the intervention messages were repeated and implemented in several student active tasks and discussions of topics of common interest (e.g., social media use and exposure, how to promote self-esteem, and lifestyle). Moreover, the multiple-session format where intervention messages were repeated across the three workshops was chosen to facilitate cognitive elaboration.

Pilot study

In spring 2016, the intervention was piloted in one high school consisting of 120 12th-grade boys and girls. The pilot study had the same features as the HBI intervention with three workshops including the main topics (body image, social media, and lifestyle). Each workshop lasted 90 minutes and was

divided into two 45-minute sessions. The students gave feedback on intervention content, delivery style, and intervention structure (i.e., duration and time between workshops). The students also completed the questionnaire package and provided thorough feedback on the length of the questionnaire as well as the content. The workshops were also recorded to allow the researcher and presenter to actively work on their communication and dissemination skills. The student feedback resulted in reduced time spent on the workshop assignment, allowing more time for peer discussion. The students and school staff were also concerned about the overall workload resulting in the exclusion of homework between workshops. Additionally, the feedback resulted in shortening the questionnaire by excluding somewhat repetitive instruments related to body image and nutrition to reduce the risk of agreement bias (280).

Intervention content and procedure

The intervention was led by two female doctoral students educated and experienced in the field of physical activity and health, exercise, nutrition, body image, and DE. The intervention content was adapted to fit into the schools' learning objectives provided by the Ministry of Education without compromising the theoretical framework.

The intervention involved three classroom-based and interactive 90-minute workshops (two school hours including a 10-minute break) focusing on the three topics of body image and self-esteem, social media, and lifestyle. The intervention content was developed to suit adolescents' cognitive development, ability to process and evaluate messages, and abstract thinking. Teachers could be present during the intervention. However, most teachers chose to be absent during the interventions. On average, 60 students (two school classes) participated in each workshop. The intervention facilitators recorded workshop attendance for every workshop. The intervention period was approximately three months with a three- to four-week interval between each workshop. A comprehensive outline of the HBI intervention rationale, procedure, and content is provided in a protocol paper (272), and a brief summary of the content is presented in Table 2.

Table 2. Overview of the content and aims of the three workshops in the HBI intervention

#1 Body image	
Main content:	Aim:
Project introduction	Experience of meaningfulness and motivation
Influencing factors on body perception. What promotes and reduces positive body image, and how can we enforce the health promoting factors?	Body image and body acceptance
Where does body idealization come from? Why does it conflict with positive body image, and potential health consequences from striving for the idealized body?	Reduce idealization and internalization of body ideals
Fat talk and focus on lifestyle only related to appearance in	Reduce fat talk and negative body talk
everyday communication. To what degree do we participate, how does it make us feel, and can we reduce it?	Improve peer environment
Introduction to self-talk and self-esteem in WS#2	Stimulate motivation for next workshop
#2 Social media	
Main content:	Aim:
Social media perception and use. Empower yourself to choose mood enhancing over mood destructive content	Enhance media literacy
Extreme exposure without filter equals need to be critical to sources of information and awareness of retouching	Enhance media literacy
The nature of comparison, how to recognize destructive comparison and reduce its presence in everyday life	Reduce amount of comparison
Strengthen acceptance and love for individual differences,	Improve positive self-talk
defining characteristics of ones' own and among friends. Students tell and write down compliments to a friend and	Improve self-compassion
him/herself unrelated to appearance.	Improve peer environment
Experiences and benefits of positive self-talk	Improve skills to strengthen self-esteem
#3 Lifestyle	
Main content:	Aim:
Benefits on body experience from listening to bodily needs such as physical activity and healthy eating	Improve experience of embodiment
Truths and myth about lifestyle products and literature	Improve ability to reject exercise and nutritional myths - health information literacy
From aesthetic to functional focus; how can change in focus improve body experience and healthy lifestyle that again benefit well-being?	Change from potential unhealthy focus to healthy focus on the body
How may regular exercise and smart nutrition promote positive body image and what are the basic recommendations?	Body experience enhancing attitudes and behaviors

Retrieved and adapted from Sundgot-Borgen C, Bratland-Sanda S, Engen KME, Pettersen G, Friborg O, Torstveit MK, et al. The Norwegian healthy body image programme: study protocol for a randomized controlled school-based intervention to promote positive body image and prevent disordered eating among Norwegian high school students. BMC Psychology. 2018;6(1):8.

Measures

All instruments and standalone questions are listed in the appendices.

Demographic variables Students answered questions related to annual family income, parental education level, and immigration status.

Main outcome variable

Eating disorder symptomatology (Papers II and III, independent variable in Paper I) The main outcome variable, ED symptomatology, was measured with an empirically derived (281) brief version of the EDEQ (232) consisting of 11 items (EDEQ-11) from the weight concern and shape concern subscales. The EDEQ-11 has been found to act as an acceptable abbreviated measure of overall eating pathology and corresponds well with the global EDEQ score (281). The complete 22-item instrument discriminates well between ED patients and healthy individuals with a sensitivity and specificity value of 0.86 (282). The internal consistency (α) of the EDEQ-11 was 0.94 and 0.91 for the girls and boys in our sample, respectively.

Muscle-building and dieting supplement use (dependent variable in Paper I, secondary outcome variable in Paper II, and main outcome variable in Paper III)

Muscle-building supplements included protein and creatine supplements. Use of protein, creatine, and dieting supplements was measured with self-developed questions about the weekly frequency of supplement use. Protein and creatine supplements included powders usually mixed with fluid. Dieting supplements included products consumed to aid weight or fat loss (i.e., fat burners, pills, and powders). Questions were scored on a five-point Likert scale from 1 (never) to 5 (daily). All students who reported using supplements at least once per week were defined as weekly users.

Secondary outcome variables and independent variables

Self-esteem (independent variable in Paper I, secondary outcome in Paper II, and mediator in Paper III)

The Rosenberg self-esteem scale (253) is a 10-item instrument measuring global self-worth using both negatively and positively worded items scored on a four-point Likert scale ranging from strongly agree to strongly disagree. The total score ranges from 0 to 30 where a higher score represents a higher level of global self-worth. Negatively worded items were reversed. In the present study, internal consistency (α) was 0.90 and 0.92 for boys and girls, respectively.

Mental distress (independent variable in Paper I and secondary outcome Paper II) The symptom checklist-10 is a 10-item instrument assessing symptoms of anxiety and depression on a four-point Likert scale. Higher scores indicate a higher degree of mental distress. Internal consistency for the present study was measured as similar to that of previous findings drawn from a similar Norwegian sample (283) with Cronbach's α values of 0.89 and 0.90 for boys and girls, respectively.

Body image flexibility (secondary outcome for Paper II and mediator in Paper III) The Body Image Acceptance and Action Questionnaire ((141) is a measure of body image flexibility and of the ability to maintain behaviors that are consistent with chosen values when negative feelings, thoughts, body sensations, or memories related to one's own appearance are experienced. The scale includes 12 items scored on a seven-point Likert scale ranging from "never true" to "always true" and a score scale of 12 to 84. Negatively worded items were reversed for a higher score to reflect more body image flexibility.

Sociocultural attitudes toward appearance (independent variable in Paper I, secondary outcome in Paper II, and mediator in Paper III)

The Sociocultural Attitudes Towards Appearance Questionnaire-4 (98) was developed to assess societal and interpersonal aspects of appearance ideals. The questionnaire consists of five individual subscales scored on a five-point Likert scale ranging from "strongly disagree" to "strongly agree"; The three subscales thinness/low body fat internalization (thin appearance internalization), athletic/muscular internalization (muscular appearance internalization), and perceived pressure from media (media pressure) were included in the questionnaire package. The subscale scores range from 1 to 5 where a higher score indicates a higher degree of internalization or perceived pressure. Cronbach's alpha in the present sample ranged between 0.85 and 0.94 for the boys and between 0.91 and 0.95 for the girls.

Drive for leanness (independent variable in Paper I and secondary outcome in Paper II) The Drive for Leanness Scale is a measure of the desire to have relatively low body fat and toned muscles (284). Importantly, experiencing a high drive for leanness is not equivalent to wanting to be thin. The scale consists of six items scored on a six-point Likert scale ranging from 1 (never) to 6 (always). The Cronbach's alpha value for the present study was measured as 0.86 for both boys and girls. Exercise and sport participation (independent variable in Paper I) *Physical activity level* was assessed by asking the participants how many hours and minutes they spend being physically active during a normal week, where physical activity was defined within the questionnaire as "any activity making you warm and slightly breathless (i.e., physical education, activities with your family, active transportation [i.e., walking and biking to school], exercise, sports, and self-organized activities)".

Table 3. Principal component analysis of sport activities with loadings and eigenvalues for girls and boys combined (n = 1,703)

	Weight class- and gravitational sports	Aesthetic sports	General sport and exercise
Eigenvalue	2.43	1.59	1.04
Explained variance (%)	24.33	15.88	10.36
Strength/power sports	0.71		
Fitness	0.69		
Martial arts	0.60		
CrossFit	0.53		
Dance		0.78	
Yoga		0.70	
Aesthetic sports		0.62	
General endurance exercise			0.79
General resistance exercise			0.74
Ball sports			0.58

Exercise context was assessed by participants using response categories to report whether they are active members exercising at a fitness center or playing organized sports. The questions were recoded into two dichotomous variables: fitness center exercise (0 = no, 1 = yes) and organized sport participation (0 = no, 1 = yes).

The type and weekly frequency of sport participation was assessed using a self-developed questionnaire listing several different types of exercise and sports and asking how many times per week the participants engaged in different exercise or sport activities. Participants scored each activity on a four-point Likert scale ranging from never to several times per week. To reduce the number of correlated sport and exercise variables and to create meaningful groups of exercise and sport activities, a principal component analysis with varimax rotation was performed. The analysis yielded three components with eigenvalues > 1.0. The three factors were in line with previously suggested groupings of weight-sensitive sports (285): 1) weight class and gravitational sports (i.e., martial arts, CrossFit, fitness, powerlifting, and power sports), 2) aesthetic sports (i.e., endurance exercise, resistance exercise, and ball sports). Factor structure, loadings, and explained variance are shown in Table 3.

Statistical analyses

Paper I

All analyses were performed using IBM Statistical Package for the Social Sciences (SPSS) version 24. Continuous variables are presented as the mean and standard deviation (SD) and as the number of observations (n) and proportions (%) for categorical data. Between-group differences in demographic psychometric and exercise variables were tested using an independent sample t-test and Fisher's exact test. The Mann-Whitney U test was performed to investigate overall differences between boys and girls in relation to protein, creatine, and dieting supplement use. Cohen's d (d) and odds ratios were used as effect sizes for parametric and nonparametric comparisons, respectively. The alpha level was set to p = 0.05.

Comparing users and nonusers of muscle-building supplements (unpublished)

Additional analyses are included to present a broader picture of the difference between users and nonusers of muscle-building and dieting supplements. These results were originally intended to be part of Paper I. However, these results made Paper I too comprehensive and were excluded.

The variables representing the use of muscle-building and dieting supplements were recoded as follows: 1) protein supplements (0 = nonusers, 1 = users), 2) creatine supplements (0 = nonusers, 1 = users), and 3) dieting supplements (0 = nonusers, 1 = users), where nonusers did not consume any of the three supplements. Between-group differences in demographic psychometric and exercise variables were tested using an independent sample t-test and a Fisher's exact test. Cohen's d (d) and odds ratios were used as effect sizes for parametric and nonparametric comparisons, respectively. The alpha level was lowered to 0.010 for analyses investigating differences between supplement users and nonusers to reduce the risk of a type 1 error.

Explanatory factors for muscle-building supplement use

Hierarchical multiple linear regression analysis was performed to investigate potential explanatory variables for the weekly frequency of protein supplement use, creatine supplement use, and dieting supplement use. Bootstrapping was performed to handle nonnormal residual score distributions and was performed using a wild sampling method with unstandardized residuals as value variables. The number of bootstrapping samples was set to 2,000 with bias correlation and accelerated 95% confidence intervals (CIs). The variance inflation factor (\leq 5.0), tolerance (> 0.2) and condition number (<1 0), and variance decomposition proportion (> 80%) were investigated, and no violations of cut points were present (286). All variables were standardized to Z scores to ease interpretation and obtain standardized beta weights from the bootstrapped analysis.

The dependent variables were the weekly frequency of protein supplement use, creatine supplement use, and dieting supplement use. The independent variables were included in three steps as follows: Step 1) ED symptomatology (labeled "weight and shape concerns" in the published Paper I), thin appearance internalization, muscular appearance internalization, media pressure, self-esteem, and mental distress; Step 2) physical activity and sport and exercise variables: physical activity hours per week, organized sport participation (no/yes), fitness center exercise (no/yes), weight class and gravitational sports, aesthetic sports, and general sports and exercise; and Step 3) BMI and immigrant status.

The results are presented as the beta weight and 95% and CIs. Analyses were stratified by gender. The alpha level was set to p = 0.05.

Paper II

All analyses were performed using IBM SPSS version 24. The adequacy of the randomization procedure was tested with independent sample t-tests or chi-square tests examining whether group differences in the outcome variables at the baseline were nonsignificant.

Cases without any posttest data were defined as dropouts and otherwise retained. All baseline demographic measures correlating significantly with dropout status or study group (Spearman's rho = > .19) were included as a covariate if significant in the final regression model.

Due to several layers of dependency in the different outcome data, a linear mixed regression model (West, 2009) was specified. Dependency within the school clusters was accounted for by adding the school as a random factor, whereas dependency between the repeated measures was accounted for by fitting a compound symmetry matrix to the residual matrices. The analysis is also robust against missing data because it analyzes all available data owing to the maximum likelihood function (restricted type used). To account for an imperfect randomization and increase the statistical power, the baseline score of the outcome variable was added as a covariate. Fixed factors included group (mean difference between the intervention and control groups), time (mean change across the three measurement times), gender (mean difference between girls and boys), group \times time (mean difference at certain measurement occasions only), group \times gender (mean intervention difference dependent on gender), gender \times time (mean gender difference at certain measurement occasions), and group \times time \times gender (mean intervention difference at specific measurement occasions depending on gender). Type III F-tests were performed, and alpha values of < .05 were required. Hypothesized group differences observed at specific measurement times were examined as planned comparison tests (Least Significant Difference). The weekly frequency of supplement use was recoded as follows: 1 (never) = 0, 2 (1–2 times per week) = 1.5, 3 (3–4 times per week) = 3.5, 4 (5–6 times per week) = 5.5, and 5 (every day) = 7.

The results are expressed as absolute numbers (n) and percentages (%) for categorical data and model estimated means including standard errors (SEs) and SDs for continuous data. Effect sizes were calculated as standardized mean differences (or Cohen's d = estimated mean difference / observed pooled SD) and interpreted as negligible, small, moderate, or large when d = < .20, .20-.49, .50-.79, or > .79, respectively (Cohen, 1988).

Reliable and relevant change in eating disorder symptomatology and new cases of muscle-building and dieting supplement use (unpublished)

We performed additional analyses investigating reliable and relevant change in ED symptomatology to provide an additional perspective on the intervention effect and to further investigate if there were any harmful effects undetected by the main analyses. Reliable and relevant change in ED symptomatology at the 12-month follow-up was calculated using the Leeds Reliable Change Indicator (RCI; 287). The RCI was calculated for boys and girls separately as follows:

 $1.96 \times \sqrt{2 \times SE_{measure} \times SE_{measure}}$

Where the standard error of the measure (SEmeasure) was

Baseline SD
$$\times \sqrt{1 - \alpha_{reliability of measure}}$$

The criterion value for relevant significant change was calculated as follows: <u>Mean clinical population × SD in normative sample + Mean normative sample × SD in clinical sample</u> <u>SD in clinical smple + SD in normative sample</u>

The norms used for ED symptomatology (for items used in EDEQ-11) for the clinical sample was 3.80 (SD 1.45) in males (288) and 4.40 (SD 1.49) in females (289). The mean and SD for the normative samples were 0.69 (SD 1.16) in males and 2.13 (SD 1.94) for females (290). This resulted in criterion values of 2.07 and 3.41 for boys and girls, respectively. A clinically relevant change occurred in students who reduced their score from above the criterion value to below the criterion value 12 months after the intervention. Moreover, they had to demonstrate a change greater than the RCI.

The difference between intervention and control students in proportion with reliable and relevant change was investigated by using a chi-squared test and an odds ratio.

New cases of muscle-building and dieting supplement use were added into the thesis to examine whether the intervention was able to prevent use rather that "only" reduce the frequency of use among existing users. These analyses also provide another nuance to the intervention effect since "new cases" of use excluded participants who were already users of muscle-building or dieting supplements at the baseline. This seemed relevant since muscle-building and dieting supplement use was associated with dropout among control boys and girls.

A chi-squared test was performed on boys and girls separately to investigate whether the proportion of new cases of protein, creatine, and dieting supplement use at the posttest, 3-month, and 12-month follow-ups differed between the intervention and control groups.

Paper III

An independent sample t-test or Mann-Whitney U test was performed to test whether baseline characteristics differed between responders (responded at baseline and in one follow-up measure) and dropouts (responded at baseline only).

To test if there were indirect effects of the intervention on the outcomes measured at the 12-month follow-up through change in the proposed mediators (baseline-12 months), conditional latent growth curve analyses were performed in Mplus 8.4 (291). All models were performed with the robust maximum likelihood estimator. Separate models were estimated for each of the proposed mediators and for both males and females. In the conditional models, group belonging (intervention, control) was included as an independent variable, and ED symptomatology, weekly frequency of protein supplement use, and creatine supplement use were included as dependent variables together with the four waves of the proposed mediators. In all models, the intervention group was coded as 0 and the control group as 1. Within all analyses, we controlled for the baseline scores of all dependent variables (292). To evaluate model fit, we used a combination of the following fit indices (293): the comparative fit index (>.90), the standardized root mean residual (<.08), and the root mean square error of approximation (< .08). Full information maximum likelihood (FIML) was used to address missing data. More specifically, FIML is considered as the state-of-the-art missing data technique when data are considered to be missing at random (294). For each parameter within the model, standardized regression coefficients were calculated together with a p-value. For all parameters, a pvalue < .05 was considered to indicate a statistically significant effect within the model. In line with suggestions within the literature, we inspected nonsymmetric bootstrap CIs to assess mediation (295). These intervals were based on 10,000 bootstrap samples and together provide an empirical representation of the sampling distribution of the indirect effect (ab). The indirect effect was considered statistically significant if the 95% CI did not include 0 (296).

Because the participants were from different schools, we performed sensitivity analyses to investigate whether the inclusion of school belonging as a covariate would improve the model fit. The Akaike information criterion and the Bayesian information criterion were inspected to determine if the inclusion of the covariate improved the model fit. The results from all the path analyses showed that the inclusion of school as a covariate did not improve the model fit. We therefore decided to present the results for the models without the covariate included.

Results

Demographic characteristics

The response rate at the baseline was 60% of potential students with a higher number of girls than boys (girls 58%, boys 42%, $p = \le 0.010$). Demographic characteristics and baseline outcome measures for the whole study sample are presented in Tables 4 and 5. Several differences between boys and girls in demographic; psychological; and physical activity, exercise, and sport variables were present (see Tables 4 and 5).

Table 4. Baseline characteristics in boys and girls presented as means for continuous variables and percentages (number of participants) for categorical variables. Effect sizes (ES) are Cohen's d for continuous data and odds ratio for categorical data.

						ES
	N	Boys	n	Girls	p	(d/OR)
Age	1050	16.78 (0.47)	1441	16.78 (0.49)	0.868	
Body mas5s index	1019	21.73 (2.78)	1420	21.40 (2.91)	0.005	2.86 ^d
Immigrant background, % (n)	1062	14.2 (151)	1454	15.0 (218)	0.608	
Maternal university education, % (n)	1041	72 (750)	1438	71.7 (1031)	0.857	
Paternal university education, % (n)	1040	71.9 (748)	1438	67.6 (972)	0.022	1.09 ^{or}
Family income > 1 million NOK, % (n)	1042	48.5 (505)	1436	32.9 (473)	< 0.001	1.33 ^{OR}
Study program, % (n)						
General	1046	80.9 (846)	1439	82.8 (1191)	0.245	
Sports	1046	15.2 (159)	1439	7.2 (104)	< 0.001	1.52 ^{OR}
Music, dance and drama	1046	2.4 (25)	1439	6.1 (88)	< 0.001	1.95 ^{or}
Arts and design	1046	0.3 (3)	1439	1.5 (21)	0.003	3.39 ^{or}
Media and communication	1046	0.8 (8)	1439	0.8 (11)	1.000	
Eating disorder symptomatology	639	1.01 (1.18)	1082	2.50 (1.65)	< 0.001	1.49 ^d
Self-esteem	629	32.81 (5.97)	1073	29.11 (6.13)	< 0.001	6.07 ^d
Mental distress	696	1.65 (0.61)	1140	2.18 (0.74)	< 0.001	0.70 ^d
Body image flexibility	986	69.88 (10.11)	1385	58.01 (15.90)	< 0.001	13.79 ^d
Media pressure	640	2.15 (1.16)	1088	3.20 (1.24)	< 0.001	1.21 ^d
Thin appearance internalization	640	2.53 (0.95)	1088	3.34 (1.09)	< 0.001	1.04 ^d
Muscular appearance internalization	640	3.23 (1.09)	1088	3.02 (1.08)	< 0.001	1.08 ^d
Drive for leanness	969	3.69 (1.10)	1375	3.50 (1.03)	< 0.001	1.06 ^d
Weekly protein supplement use, % (n)	636	29.0 (185)	1078	9.36 (101)	< 0.001	1.93 ^{or}
Weekly creatine supplement use, % (n)	636	16.5 (105)	1078	3.0 (32)	< 0.001	2.82 ^{OR}
Weekly dieting supplement, % (n)	636	7.86 (50)	1078	6.86 (45)	0.500	
Weekly frequency of protein supplement use (0-7)	636	1.03 (1.94)	1078	0.28 (1.03)	< 0.001	1.43 ^d
Weekly frequency of creatine supplement use (0-7)	636	0.74 (1.84)	1078	0.09 (0.58)	< 0.001	1.21 ^d
Weekly frequency of dieting supplement use (0-7)	636	0.32 (1.28)	1078	0.15 (0.70)	< 0.001	0.95 ^d

Immigrants = two foreign born parents, d = Cohen's d, OR = odds ratio, n = number of participants.

Results

 Table 5. Physical activity, exercise context, and sport participation among boys and girls presented as means for continuous variables and percentages (number of participants) for categorical variables. Effect sizes (ES) are Cohen's d for continuous data and odds ratio for categorical data.

						ES
	Ν	Boys	n	Girls	р	(d/OR)
Physical activity hours/week	627	8.44 (6.16)	1071	6.84 (5.18)	< 0.001	5.56 ^d
< 7 hours per week, % (n)	627	46.4 (291)	1071	62.3 (667)	< 0.001	1.28 ^{OR}
Organized sport, % (n)	631	52.9 (334)	1076	38.3 (412)	< 0.001	1.25 ^{or}
Fitness center, % (n)	631	54.8 (346)	1076	41.8 (450)	< 0.001	1.22 ^{OR}
Both organized sport and fitness center, % (n)	631	17.6 (187)	1076	10.4 (152)	< 0.001	1.34 ^{or}
Neither organized sport nor fitness center, % (n)	631	21.9 (138)	1076	34.0 (366)	< 0.001	1.50 ^{or}
Sport and exercise participation ≥ 1 time per week						
Weight class and gravitational sports, % (n)	632	38.6 (243)	1076	25.6 (271)	< 0.001	1.83 ^{or}
Aesthetic sports, % (n)	632	9.7 (61)	1076	32.8 (348)	< 0.001	0.22 ^{or}
General sports and exercise, % (n)	632	89.0 (560)	1076	80.7 (855)	< 0.001	1.95 ^{or}
	-					

BMI = BMI, d = Cohen's d, OR = odds ratio, n = number of participants.

The baseline and 12-month follow-up scores for participants with repeated measurements qualifying for inclusion in the effect analyses are presented in Table 6. Dropout analyses revealed some differences between dropouts and responders in both boys (p = < 0.010) and girls (p = < 0.010). Control boys who dropped out consumed protein (1.71 vs. 0.97), creatine (1.50 vs. 0.69), and dieting supplements (0.86 vs. 0.19) more times per week than control boys who responded at follow-up. Additionally, control girls who dropped out consumed protein (0.55 vs. 0.20) and creatine supplements (0.20 vs. 0.04) more often than control girls who responded at follow-up. No differences in psychometric variables were observed between dropouts and responders.

percentage and number of	observ		oys	included in the e	ffect ana		irls	
	n	Intervention	n	Control	n	Intervention	n	Control
Age (yrs.)	332	16.77 (0.46)	175	16.73 (0.49)	664	16.76 (0.49)	324	16.78 (0.48)
BMI (kg/m^2)	332	21.58 (2.64)	175	21.84 (3.16)	664	21.41 (2.79)	324	21.48 (3.11)
Parental income > 1 mill	332		175				324	
NOK, % (n)		48.8 (162)		44.0 (77)	664	34.9 (232)		25.5 (83)
Immigrant status % (n)	332	13.3 (44)	175	17.1 (30)	664	13.9 (92)	324	17.8 (58)
Paternal university education % (n)	332	76.8 (255)	175	64.0 (112)	664	72.9 (484)	324	63.4 (206)
Maternal university								
education % (n)	332	79.8 (265)	175	64,6 (113)	664	74.8 (497)	324	70.8 (230)
Eating disorder pathology								
Baseline	276	0.97 (1.08)	131	1.14 (1.16)	590	2.38 (1.58)	276	2.68 (1.70)
12-month		0.69 (0.90)	67	0.68 (0.75)	436	1.59 (1.51)	177	2.44 (1.83)
Self-esteem		. ,		. ,				
Baseline	263	33.00 (5.63)	123	32.72 (6.37)	574	29.50 (5.97)	259	28.41 (6.50)
12-month	142	33.86 (6.00)	61	32.72 (6.95)	399	31.03 (6.11)	163	28.11 (7.41)
Mental distress								
Baseline	279	1.64 (0.58)	134	1.77 (0.62)	595	2.12 (0.73)	261	2.25 (0.78)
12-month	150	1.49 (0.62)	65	1.72 (0.75)	407	1.93 (0.68)	166	2.23 (0.78)
Body image flexibility								
Baseline		70.16 (9.35)	169	68.84 (11.05)	649	58.34 (15.32)	311	57.41 (16.53)
12-month	173	70.65 (11.31)	83	67.72 (12.66)	449	63.03 (16.00)	195	56.51 (19.43)
Media pressure								
Baseline		2.08 (1.13)	135	2.15 (1.17)	596	3.15 (1.25)	283	3.28 (1.27)
12-month	151	1.89 (1.03)	64	2.06 (1.09)	420	2.90 (1.27)	170	3.37 (1.23)
Thin internalization	201	2 40 (0 02)	105	2 (2 (0 02)	50.6	0.07 (1.07)	202	0 41 41 14
Baseline		2.48 (0.93)	135	2.63 (0.92)	596	3.27 (1.07)	283	3.41 (1.14)
12-month	151	2.06 (0.88)	64	2.26 (0.79)	420	2.79 (1.13)	170	3.28 (1.19)
Muscular internalization Baseline	201	222(111)	135	227(102)	506	2.01(1.00)	202	2.09(1.05)
12-month		3.23 (1.11)	64	3.37 (1.03)	596 420	3.01(1.09)	283 170	2.98(1.05) 2.73(1.00)
Drive for leanness scale	151	2.77 (1.06)	04	3.08 (1.09)	420	2.68 (1.03)	170	2.73 (1.09)
Baseline	332	3.58 (1.02)	175	3.70 (1.09)	664	3.49 (1.00)	324	3.42 (1.06)
12-month		3.63 (1.02)	86	3.86 (0.99)	467	3.37 (1.00)	202	3.56 (1.03)
Weekly protein supplement			00	5.00 (0.77)	107	5.57 (1.00)	202	5.50 (1.05)
Baseline		22.8 (67)	137	30.7 (42)	613	6.9 (42)	286	7.3 (21)
12-month		8.9 (14)	68	29.4 (20)	440	5.0 (22)	185	5.4 (10)
Weekly creatine suppleme		. ,	00	2)(20)		010 (22)	100	011 (10)
Baseline		10.5 (31)	137	17.5 (24)	613	2.3 (14)	286	2.4 (7)
12-month		3.1 (9)	68	9.7 (9)	440	1.3 (8)	185	1.6 (3)
Weekly dieting supplement	t use %							. ,
Baseline	294	5.4 (16)	137	8.0 (11)	613	3.9 (24)	286	4.5 (13)
12-month	158	1.0 (3)	68	1.4 (1)	440	2.4 (15)	185	1.6 (3)
Weekly frequency of prote	in sup	plement use (0-7	7)					
Baseline	294	0.86 (1.83)	137	1.01 (1.80)	613	0.21 (0.93)	286	0.23 (0.98)
12-month		0.56 (1.50)	68	0.96 (1.77)	440	0.26 (1.13)	185	0.14 (0.76)
Weekly frequency of creat								
Baseline		0.46 (1.48)	137	0.74 (1.82)	613	0.07 (0.56)	286	0.04 (0.30)
12-month		0.25 (1.14)	68	0.52 (1.46)	440	0.05 (0.47)	185	0.02 (0.19)
Weekly frequency of dietin	U I.	•	· ·				• • •	0.40.00
Baseline		0.25 (1.16)	137	0.24 (0.95)	613	0.10 (0.60)	286	0.10 (0.60)
12-month	158	0.06 (0.59)	68	0.02 (0.18)	440	0.08 (0.60)	185	0.05 (0.19)

Table 6. Sample characteristics and 12-month follow-up score shown as the mean and standard deviation (SD) or percentage and number of observations (n) for students included in the effect analyses.

BMI = BMI, immigrants = two foreign born parents.

Results

Paper I

Paper I investigated the proportion of girls and boys who consumed muscle-building and dieting supplements on a weekly basis and explored whether use was explained by risk or protective factors for ED development, physical activity, exercise and sport participation, and immigrant status.

Use of muscle-building and dieting supplements

More boys than girls consumed muscle-building supplements on a weekly basis (Paper I, Table 2). Furthermore, as shown in Paper I (Table 2), boys were more likely than girls to consume multiple supplements. In addition, among users of muscle-building and dieting supplements, boys were more frequent users of all three supplements than girls were (Paper I, Table 2). Immigrant boys used muscle-building and dieting supplements more often than nonimmigrant boys did, and immigrant girls used creatine supplements more often than nonimmigrant girls did.

Users versus nonusers (not published)

Differences in demographic, psychometric, and exercise and sport participation variables between boy nonusers (not consuming any supplements) and users of muscle-building and dieting supplements are presented in Table 7. Among boys, users of muscle-building and dieting supplements scored more unfavorably than nonusers on all psychometric instruments except for selfesteem among muscle building supplement users. In addition, users of muscle-building and dieting supplements were more likely to report exercising in a fitness center and participating in weightsensitive sports than nonusers were. Boys consuming muscle-building supplements were also more physically active and more likely to participate in general sports and exercise activities (i.e., endurance and resistance exercise) than nonusers were.

Among girls, protein supplement users had higher muscular internalization and lower self-esteem than nonusers did (Table 8). In addition, girl protein supplement users were more physically active, more likely to exercise in a gym, and more likely to participate in weight class and gravitational sports compared to nonusers. Girl creatine supplement users did not differ from nonusers except that a higher proportion of creatine supplement users compared to nonusers had an immigrant background. On average, girl users of dieting supplements had lower BMI and more unfavorable scores on all psychological outcomes and were more likely to exercise in a fitness center than nonusers were.

Results

Explanatory factors for use

The hierarchical multiple regression analyses showed that more frequent use of muscle-building and dieting supplements were significantly explained by immigrant status, ED symptomatology, appearance internalization, and sport and exercise participation in boys but not in girls (Paper I, Tables 3 and 4). The final model explained 23%, 25%, and 40% of the variance in creatine, protein, and dieting supplement usage among boys, respectively. In total, among girls, 5 to 6% of the variance in the use of protein, creatine, and dieting supplements was explained by the independent variables.

	Nonusers ^a	Protein ^b	$P^{* a-b}$	ES (d/OR)	Creatine $^{\circ}$	Р* а-с	ES (d/OR)	Dieting ^d	P* a-d	ES (d/OR)
BOYS (n)	428	185			105			50		
Age	16.75 (0.49)	16.78 (0.48)	0.505		16.75 (0.48)	0.982		16.76 (0.51)	0.903	
Body mass index	21.59 (2.72)	22.05 (2.76)	0.058		22.12 (3.02)	0.08		22.47 (2.59)	0.038	
Immigrant status	43 (10.0)	37 (20.0)	0.002	2.24^{OR}	24 (22.9)	0.001	2.65^{OR}	11 (22.0)	0.017	2.53^{OR}
Income > 1 million NOK	208 (48.6)	85 (45.9)	0.597		53 (50.5)	0.745		18 (36.0)	0.101	
ED symptomatology	0.84 (1.02)	1.35 (1.33)	<0.001	0.43^{d}	1.50 (1.41)	<0.001	0.54^{d}	2.46(1.59)	<0.001	1.22^{d}
Thin internalization	2.42 (0.93)	2.77 (0.96)	<0.001	0.37^{d}	2.72 (0.98)	0.006	0.31^{d}	3.22 (0.97)	<0.001	0.84^{d}
Muscular internalization	2.98 (1.06)	3.78 (0.94)	0.001	0.80^{d}	3.70 (1.00)	<0.001	0.70^{d}	3.38(1.01)	0.010	0.39^{d}
Media pressure	2.03 (1.13)	2.42 (1.19)	<0.001	0.34^{d}	2.54 (1.20)	<0.001	0.44^{d}	3.08(1.04)	<0.001	0.97^{d}
Self-esteem	32.98 (5.94)	32.14 (6.27)	0.120		31.56 (6.51)	0.031		26.94 (4.64)	<0.001	1.13^{d}
Mental distress	1.59 (0.57)	1.73 (0.65)	0.010	0.21^{d}	1.77(0.71)	0.006	0.27^{d}	2.04(0.81)	<0.001	0.64^{d}
PA hours/week	7.79 (5.54)	9.52 (7.00)	0.005	0.27^{d}	10.06 (8.52)	0.001	0.32^{d}	9.47 (12.29)	0.141	
Fitness center exercise	184 (43.0)	148 (80.0)	<0.001	5.30^{OR}	84 (80.0)	<0.001	5.30^{OR}	32 (64.0)	0.006	2.36^{OR}
Organized sport	231 (54.0)	97 (52.4)	0.725		49 (46.7)	0.192		27 (54.0)	1.000	
Weight class and gravitational sports	116 (27.1)	118 (63.8)	<0.001	4.74 ^{0R}	78 (74.3)	<0.001	7.7708	42 (84.0)	<0.001	14.12 ^{0R}
Aesthetical sports	29 (6.8)	31 (16.8)	<0.001	2.77^{OR}	24 (22.9)	<0.001	4.08^{OR}	23 (46.0)	<0.001	11.72^{OR}
General sport and exercise	370 (86.4)	176 (95.1)	0.001	3.07^{OR}	99 (94.3)	0.029	2.57^{OR}	45 (90.0)	0.659	

Table 7. Differences between male muscle building- and dieting supplement users and nonuser in demographic and psychometric variables and exercise and sport participation presented as mean and standard deviation and numbers of observations and percentage. Effect size (ES), Cohens d

Results

Table 8. Differences between female muscle building- and dieting supplement users and nonuser in demographic and psychometric variables and exercise and sport participation presented as mean and standard deviation, and numbers of observations and percentage. Effect size (ES), Cohens d	i female muscle on presented as	emale muscle building- and dieting supplement users and nonuser in demographic and presented as mean and standard deviation, and numbers of observations and percentage	dieting supj lard deviati	plement use on, and nur	ers and nonuse mbers of obser	er in demog rvations and	aphic and psychometric variables and percentage. Effect size (ES), Cohens d	tric variable ze (ES), Co	s and nens d
(d) or odds ratio (OR) is shown for significant between groups of the structure of the stru	vn for significai	nt between grou	ip differenc	es.					
	Nonisers ^a	Drotein b D* a-b	D * a-b	ES	Creatine ^c D* ^{a-c}	D* a-c	ES Dietino ^d D* ^{a-d}	D* a-d	ES

	Nonusers ^a	Protein ^b	P* ^{a-b}	ES (d/OR)	Creatine ^c	Р* а-с	ES (d/OR)	Dieting ^d	P* a-d	ES (d/OR)
					5			i		
GIRLS (n)	897	101			32			74		
Age	16.78 (0.47)	16.83 (0.49)	0.255		16.84(0.51)	0.420		16.78(0.56)	0.880	
Body mass index	21.36 (2.84)	20.79 (2.46)	0.032		21.11 (3.32)	0.636		22.34 (2.58)	0.004	0.36^{d}
Immigrant status	118 (13.2)	17 (16.8)	0.386		9 (28.1)	0.003	2.58^{OR}	5(6.8)	0.144	
Income > 1 million NOK	300 (33.4)	29 (28.7)	0.373		7 (21.9)	0.187		25 (33.8)	1.000	
ED symptomatology	2.38 (1.62)	2.58(1.62)	0.231		2.72 (1.63)	0.241		4.13 (1.30)	<0.001	1.19^{d}
Thin internalization	3.31 (1.09)	3.30(1.05)	0.952		2.93 (1.20)	0.053		3.97 (0.95)	<0.001	0.65^{d}
Muscular internalization	2.94(1.08)	3.40(1.02)	<0.001	0.43^{d}	2.79 (1.01)	0.429		3.48 (0.97)	<0.001	0.52^{d}
Media pressure	3.19(1.25)	3.00(1.25)	0.157		2.95 (1.25)	0.276		3.72 (1.11)	<0.001	0.46^{d}
Self-esteem	29.42 (6.17)	27.87 (6.05)	0.010	0.25^{d}	27.28 (5.11)	0.027		24.92 (5.58)	<0.001	0.77^{d}
Mental distress	2.15 (0.74)	2.23 (0.73)	0.329		2.20 (0.87)	0.686		2.50 (0.76)	<0.001	0.48^{d}
PA hours/week	6.62 (4.79)	8.50 (7.60)	<0.001	0.26^{d}	7.03 (6.82)	0.612		8.59 (7.20)	0.029	
Fitness center exercise	350 (39.0)	54 (53.5)	0.007	1.80	15 (49.6)	0.365		44 (59.5)	0.001	2.29^{OR}
Organized sport	341 (38.0)	39 (38.6)	0.914		12 (37.5)	1.000		29 (39.2)	0.901	
Weight class and gravitational sports	217 (24.2)	39 (38.6)	0.003	1.97	13 (40.6)	0.058		24 (32.4)	0.124	
Aesthetical sports	294 (32.8)	31 (30.7)	0.737		15 (46.9)	0.125		27 (36.5)	0.522	
General sport and exercise	719 (80.2)	85 (84.2)	0.426		21 (65.6)	0.070		61 (82.4)	0.761	
*significance level is lowered to 0.010. ED = eating disorder, PA = physical activity, Protein = protein supplement use, Creatine = Creatine supplement use. Dieting = dieting supplement use.	1 to 0.010. ED = eting supplemen	eating disorder t use.	, PA = pl	hysical act	ivity, Protein =	protein sı	applement	use, Creatine =	Creatine	

Results

Results

Paper II

Paper II presents the effect of the HBI intervention on supplement use and risk and protective factors for ED development in boys and girls. The results from the linear mixed model showing the main and interaction effects of and between group, time, and gender are presented in Paper II, Table 4. The results from the planned comparison between the intervention and control groups in the main and secondary outcomes are presented as estimated marginal mean scores at all measurement timepoints for the whole sample (Paper II, Table 5) and for boys and girls separately (Paper II, Table 6).

Intervention effect on eating disorder symptomatology

Only girls had a 12-month effect with respect to ED symptomatology since gender acted as a significant moderator for the intervention effect. In girls, a small intervention effect emerged at the posttest and gradually increased to moderate at the 12-month follow-up.

Protective factors

The intervention had a favorable effect on self-esteem that was observed 12 months after the intervention in both boys and girls. Gender moderated the intervention effect for body image flexibility where only a 3-month effect was present in boys and an immediate and 12-month effect was present in girls.

Risk factors

The intervention created an effect on mental distress that emerged at the 12-month follow-up in boys and girls. Gender moderated the intervention effect on thin appearance internalization and media pressure since a sustained effect was only observed among intervention girls. Boys experienced only an immediate effect on thin internalization that was lost by the 3-month follow-up. Gender did not act as a significant moderator for the intervention effect on muscular internalization or drive for leanness; however, planned post-hoc comparisons revealed that the effect on muscular internalization faded by the 12-month follow-up and that significant differences between the intervention and control groups in the drive for leanness were only present in girls.

Muscle-building and dieting supplement use

A significant interaction between group and time was observed for the weekly frequency of protein and creatine supplement use. The planned comparison revealed that the intervention effect was only present in boys at the 3- and 12- month follow-ups. No intervention effect was observed for dieting supplement use in boys or girls. Table 9 presents new cases of supplement use in the intervention and control groups (unpublished). Fewer new cases of protein supplement use at the 3- and 12-month follow-ups and creatine supplement use at the 12-month follow-up were observed among intervention boys compared to control boys. Fewer new cases of protein supplement use were observed among intervention girls compared to control girls at the posttest.

Table 9. New cases	* of supplement use at the	posttest and follow-ups.

	Boys						Girls					
	Intervention		Control				Inte	Intervention		Control		
	Ν	% (n)	n	% (n)	р	OR	n	% (n)	n	% (n)	р	OR
Protein supple	ement	s										
posttest	193	6.2 (12)	87	11.5 (10)	0.151		499	2.8 (14)	243	6.2 (15)	0.041	1.41
3-month	155	7.1 (11)	65	21.5 (14)	0.004	1.68	432	6.3 (27)	203	3.9 (8)	0.268	
12-month	130	5.4 (7)	50	26.0 (13)	< 0.001	2.2	427	4.4 (19)	175	4.7 (8)	1.000	
Creatine supp	lemen	its										
posttest	222	3.6 (8)	103	4.9 (5)	0.559		521	1.2 (6)	252	1.2 (3)	1.000	
3-month	180	4.4 (8)	78	6.4 (5)	0.541		450	2.0 (9)	211	1.9 (4)	1.000	
12-month	144	2.1 (3)	59	8.5 (5)	0.048	1.93	445	1.6 (7)	182	1.1 (2)	1.000	
Dieting suppl	ement	s										
posttest	235	0.9 (2)	111	0.0 (0)	1.000		513	1.8 (9)	247	2.0 (5)	0.779	
3-month	189	0.5 (1)	88	3.4 (3)	0.096		442	1.6 (7)	205	1.5 (3)	1.000	
12-month	154	0.0 (0)	65	1.5 (1)	0.297		437	2.1 (9)	179	1.8 (3)	1.000	

*Only including participants who did not use supplements at the baseline.

Reliable and relevant changes in eating disorder symptomatology (unpublished) Reliable and relevant changes in ED symptomatology are illustrated in Figure 5. In boys, the mean change in the ED symptomatology score was 0.21 (SD 0.72) in the intervention group and 0.32 (SD 0.90) in the control group. Reliable change in boys constituted a change greater than 0.81. No difference between intervention or control boys in reliable unfavorable change (4.5% vs. 4.5, p = 0.99, OR = 1.00) or reliable favorable change (15.5 vs. 22.0, p = 0.217, OR = 1.57) was observed. Moreover, the proportion of boys experiencing a clinically relevant change and clinically relevant deterioration was the same among intervention and control boys, respectively (7.1% vs. 13.4%, p = 0.136, OR = 0.492 and 1.9% vs. 1.5%, p = 0.820, OR = 1.30).

In girls (Figure 5), the mean change in the ED symptomatology score was 0.47 (SD1.17) in the intervention group and 0.19 (SD 1.26) in the control group. In girls, a reliable change was equal to a change in score greater than 1.07. More girls in the intervention group compared to the control group experienced a reliable favorable change (27.5% vs. 20.4%, p = 0.045, OR = 1.54). Moreover, fewer girls in the intervention group compared to the control group had a reliable unfavorable change (6.8% vs. 13.6%, p = 0.009, OR = 2.12).

Results

An equal proportion of intervention girls and control girls experienced a clinically relevant change in ED symptomatology score from the baseline to the 12-month follow-up (9.0% vs. 9.0%, p = 1.000, OR = 1.00). However, more control girls compared to intervention girls had a clinically relevant deterioration of their ED symptomatology (2.9% vs. 6.8%, p = 0.034, OR = 2.38).

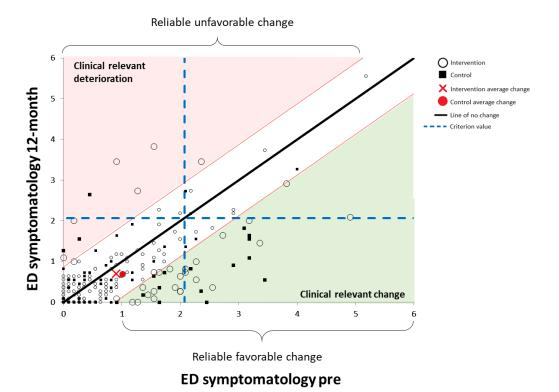
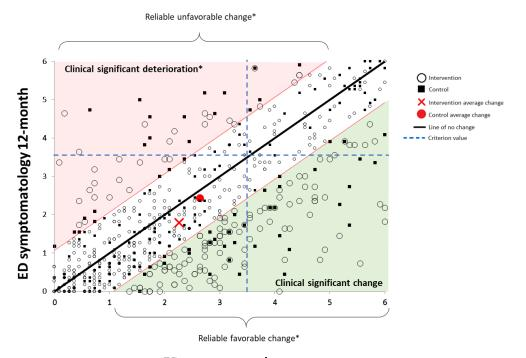
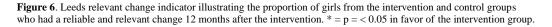


Figure 5. Leeds relevant change indicator illustrating the proportion of boys from the intervention and control groups who had a reliable and relevant change 12 months after the intervention.

Results



ED symptomatology pre



Paper III

Paper III investigated whether the intervention effect on ED symptomatology and muscle-building supplement use was facilitated by the change in the suggested mediators, namely self-esteem, body image flexibility, appearance pressure from media, thin appearance internalization, and muscular appearance internalization.

Path analyses and change mechanisms

The change from the baseline to the 12-month follow-up in self-esteem, body image flexibility, thin appearance internalization, and appearance pressure from media explained the intervention effect on ED symptomatology in girls (Paper III, Figure 2a–e). Furthermore, a significant indirect effect of the intervention on creatine supplement use 12 months after the intervention through reduced thin appearance internalization was observed in girls (Paper III, Figure 2c). Change in the suggested mediators did not explain ED symptomatology in boys or muscle-building supplement use in boys or girls at the 12-month follow-up.

Results

There was a significant relationship between the increase in body image flexibility and ED pathology 12 months after the intervention in boys (Paper III, Figure 2b). This means that a larger increase in body image flexibility observed in boys was associated with lower ED symptomatology at the 12-month follow-up in boys independent of group. Additionally, a greater decrease in thin appearance internalization between the baseline and the 12-month follow-up was associated with more frequent creatine supplement use 12 months after the intervention in boys and girls independent of group (Paper III, Figure 2c). Moreover, a significant indirect effect between change in perceived media pressure and protein supplement use at the 12-month follow-up was observed. This means that a greater increase in perceived media pressure explained less frequent protein supplement use at the 12-month follow-up in boys independent of group.

We aimed to 1) investigate the proportion of boys and girls using muscle-building and dieting supplements.; 2) investigate if such use was associated with risk and protective factors for ED development, sport and exercise participation, and immigrant status.; 3) investigate the immediate and long-term effect of the HBI intervention on risk and protective factors for ED development and muscle-building and dieting supplement use among boys and girls; and 4) explore potential mediators for the effect of intervention on ED symptomatology and muscle-building supplement use in boys and girls.

Use of muscle-building and dieting supplements (Paper I)

As many as one of five adolescents consumed muscle-building supplements one to two times per week or more often, notably among boys and immigrants. A previous study estimated that the use of muscle-building behaviors and supplements peaked at ages 20 to 22 years in boys but remained relatively stable during adolescence and young adulthood in girls (297). Comparison of our results to studies including younger adolescent boys should therefore be conducted with caution. The proportion of users in our study seems comparable to that in previous studies (Introduction, p. 13) reporting muscle-building supplement use in adolescents (189, 191, 203, 206, 208). Still, the numbers of muscle-building supplement users are at the higher end of the spectrum since we reported frequent use as opposed to lifetime or 12-month prevalence. The high number of users of muscle-building supplements in our study may relate to the fact that a large proportion of the adolescents participated in some form of organized sport (Table 5) where supplement users in our study raises concerns due to the potential health risk that may come with consuming a large volume of such supplements (199-201, 298) and may lower the barrier for future anabolic steroid use (192, 203-205).

The use of dieting supplements is considered a DE behavior often used to lose weight (299). Previous studies have highlighted that girls are more prone to try to lose weight than boys and that the use of methods traditionally associated with weight reduction was more prevalent among girls (24, 299, 300). A previous longitudinal study including US adolescents and young adults found that the weekly prevalence of dieting pills use increased in both girls (from 2% to almost 5.5%) and boys (from below 1% to almost 2%) between late adolescence and early adulthood (299). Our finding that 7 to 8% of both girls and boys consumed dieting supplements contrasts with previous studies and

suggests that the use of dieting supplements is highly prevalent among both genders in this age group.

Most studies of DE behaviors in adolescents have assessed the use of diet pills. However, diet pills only represent one group of dieting supplements. Including a broader range of dieting products such as products advertised as "fat burners" (and sold by companies with a clear muscle-building profile) may have captured adolescents who fall within the muscular-oriented dimension of body idealization and body image. This could be important since some individuals may use dieting supplements to increase muscle definition by losing fat mass without aiming to reduce their body weight. As such, consuming dieting supplements may be perceived as equally relevant for boys and girls. Many studies include reasons for use when they phrase questions assessing DE behaviors such as "Have you ever used diet pills to aid weight loss?" (41, 94, 301-304). Some also only deliver questions to participants who provide an affirmative answer to a question about whether they are "trying to lose weight" (299). Individuals who have consumed diet pills (or used other DE behaviors) to aid fat loss to increase muscle definition rather than reduce their body weight may not have been identified as "users" in some previous studies. The consequence may have been an underestimation of the prevalence of use and may have influenced the conclusion regarding how use was associated with other factors (e.g., ethnicity, socioeconomic status, exercise and sport participation, and mental health outcomes).

Muscle-building supplement use and immigrant status

In our study, use of all muscle-building and dieting supplements was more common among boys with an immigrant background. In addition, immigrant girls were more frequent users of creatine supplements compared to nonimmigrant girls. Most studies investigating muscle-building supplement use do not include a measure of immigrant status, but one study reported that boys and girls of Asian ethnicities consumed more protein supplements than non-Asians did (208). Moreover, drive for muscularity, body dissatisfaction, and body-altering methods vary between cultures and could be higher among non-White males than males of White ethnicities (305, 306). Because we assessed immigrant status rather than ethnicity, making comparisons with other studies is difficult. Immigrant status is different from ethnicity because it does not divide individuals into groups based on the background of inheritance but based on whether their parents were born inside or outside Norway. Immigrant status may therefore be a broader concept reflecting the experience of integration into the society and possibly the experience of being part of a minority or majority societal group. Some immigrant boys may be part of a culture where masculinity is strongly defined by muscularity (307), which may result in more muscle-building behaviors. Furthermore, immigrant boys in such cultures may have more friends who engage in muscle-building behaviors, which in turn could make them more likely to use muscle-building supplements due to the increased importance of peer influence during adolescence (207).

Immigrant girls were more frequent users of creatine supplements than nonimmigrant girls were. This finding is surprising and novel and not reported elsewhere. It has been reported that females with a non-Western background may experience lower muscularity drives and less appearance internalization (308). However, acculturation caused by integration may have made the immigrant girls adopt a Western appearance standard resulting in a higher idealization of an athletic body ideal (309). However, it is also likely that some of the immigrant girls in our sample originate from a Western country and thus perceived themselves as being of the ethnic majority. Another hypothesis is that immigrant girls could have been influenced by males within their culture who are also heavier users of muscle-building supplements. The origin for the last hypothesis is from previous research on female steroid users, which found that almost all female steroid users were introduced to steroids by a male they trusted (e.g., boyfriend, friend, close male relative; 310, 311). Regardless, immigrant status did not remain an independent explanatory factor for creatine supplement use when the role of ED risk and protective factors and sport and exercise participation were accounted for. This suggests that more creatine supplement use was not related to the fact that the participants were immigrants but rather to the engagement in sports where creatine supplement use is more common. However, the association between sport participation and creatine supplement use were very small, which makes this reasoning another hypothesis. Future studies could include both ethnicity and immigrant status to investigate whether creatine supplement use is more strongly related to one of these factors. Moreover, performing qualitative interviews with both immigrant and nonimmigrants girls from different ethnicities may improve the understanding of the context and nature of creatine supplement use (and other musclebuilding behaviors) among this group of girls.

Association with risk and protective factors for eating disorder development and exercise and sport participation

Enhancing muscularity, burning fat, compensating for suboptimal eating, and enhancing performance have been reported to be central motives for muscle-building supplement use in high school adolescents (312), and this use has been explained by more unfavorable body image and ED

outcomes (191, 196). Furthermore, muscle-building supplement use is more prevalent among adolescents participating in sports and weight training (206, 312). Therefore, it is unsurprising that we found that the use of muscle-building supplements in boys was associated with reporting more unfavorable scores on almost all outcomes acting as risk factors for EDs and engaging in exercise and sports emphasizing appearance, strength, and body weight.

Results from the multiple regression analyses reveal that ED symptomatology was a universal significant explanatory factor for more frequent use of all muscle-building and dieting supplements. Furthermore, more frequent use of muscle-building and dieting supplements had similar explanatory factors except for appearance internalization, which did not explain dieting supplement use. Our results also support the development and implementation of universal interventions aiming to prevent both EDs and muscle-building and dieting supplement use in adolescent boys since more frequent use could be considered a symptom of DE. Our results may suggest that interventions that are successful in reducing ED symptomatology and muscular appearance internalization may be able to prevent the use of muscle-building and dieting supplements.

As somewhat similar to the study by Yager and McLean (206), engaging in fitness center exercise and sport participation stood out as explanatory factors for more frequent use of muscle-building supplements in our study. This was not surprising because muscle-building supplements may be considered common among adult fitness center attendees (313) and adolescent athletes (314, 315). Additionally, the fitness center context may also be considered a source of appearance pressure, which may increase appearance idealization (183).

There was a significant correlation between the three different muscle-building and dieting supplements in boys where half of the boys consumed multiple muscle-building and dieting supplements. This increased the homogeneity between the three groups of supplements, especially in boys. The consequence is that the three groups of supplement use (i.e., protein, creatine, and dieting supplements) became less distinct with similar in explanatory factors for use. Moreover, explanatory factors for protein and creatine supplement use accounted for only 25% and 23% of the variance in use, respectively. This means that approximately 75% of the variance in use was explained by other factors not assessed or by measurement error. In contrast, 40% of the variation in the use of dieting supplements was explained by ED symptomatology, fitness center exercise, and participation in weight-sensitive sports.

Our results indicate that girls who consumed protein supplements were more physically active, more likely to exercise in a fitness center, and more likely to engage in weigh class and gravitational sports than nonusers were. Moreover, girls who consumed protein supplements reported higher muscular appearance internalization and lower self-esteem. Girls who consumed creatine supplements were more likely to be immigrants. Furthermore, compared to nonusers, users of dieting supplements had higher BMI, scored more unfavorably on all psychometric measures, and were more likely to exercise in a fitness center. Surprisingly, ED risk and protective factors and sport and exercise variables accounted for only 5 to 6% of the variance in the use of muscle-building and dieting supplements, indicating that almost 95% of the use is better explained by other factors or measurement errors. However, our findings are novel and indicate that the use of muscle-building and dieting supplements is almost unrelated to sport and exercise. Our results also weaken the hypothesis that muscle-building supplements are used to enhance performance in sports. Moreover, our results do not support previous findings among young females (196) that muscle-building supplements are associated with DE attitudes or behaviors. However, the absolute number of female supplement users was low, and our analyses may be hampered by a low statistical power that may have limited the ability to identify significant differences between users and nonusers and detect significant explanatory factors for use.

Our results from Paper I were that use of muscle-building and dieting supplements was common in boys and girls and related to both ED risk factors and exercise and sport participation in boys. Therefore, a suggestion is that prevention intervention should aim to reduce ED symptomatology and muscular appearance internalization and increase resilience and literacy against supplement advertising and marketing. Increased knowledge about muscle-building supplement use among adolescents, fitness center staff, and sport coaches may be beneficial when aiming to prevent use among boys who also use supplements for performance reasons. Another suggestion is that prevention efforts are especially aimed at adolescents exercising at fitness centers and those participating in weight-sensitive sports. Furthermore, there is a need for policy change and legislation to better regulate the industry and include statutory third-party testing of supplements to reduce the risk of large proportions of contaminated supplements reaching adolescent consumers (316).

Effect of the Healthy Body Image intervention (Papers II and III)

The HBI intervention is the first universal intervention reporting on the effect of both risk and protective factors for ED development and muscle-building supplement use in adolescent boys and

girls. The HBI intervention was successful in reducing risk factors for and enhancing protective factors against ED development in boys and girls and preventing supplement use among boys. However, some gender differences were present, indicating that the girls benefited more from the HBI intervention with respect to psychological outcomes than the boys did.

Effect of the intervention on eating disorder symptomatology (Paper II) The HBI intervention created an immediate small effect on ED symptomatology in girls that became moderate by the 12-month follow-up. Large variations between intervention studies in sample size, follow-up time, outcome measures, intervention method, and participant age challenge meaningful direct comparison between ED prevention studies. All of the programs except for the study by Eickman, Betts (148) had a younger age group than in our study, which may result in weaker or smaller effects (317). As summarized in the introduction (Table 1), two studies have reported favorable intervention outcomes on measures roughly comparable to the ED symptomatology (i.e., weight and shape concern subscales or the global score from the EDEQ; 148, 220). In contrast to our findings, these two interventions created moderate and large effect sizes for the difference between intervention and control girls. Unfortunately, both interventions had only posttest assessments, which limited the ability to evaluate whether the intervention effect was sustained over time. Including follow-up assessments is crucial when evaluating the effect for several reasons. First, it may not be reasonable or ethically sound to spend resources to implement an intervention creating only temporary effects (318). Second, successful programs with no immediate effect may be cut off as ineffective when they may have a maturation or sleeper effect, and third, potential harmful effects in either boys or girls may develop over time and go undetected in interventions with short follow-up time, such as in Wilksch, Paxton (221). The strengthened effect by the 12-month follow-up observed for several outcomes in our study indicates that some of the intervention content required time to mature before it was manifested in reduced ED symptomatology in girls. A maturation effect on ED symptomatology was also observed in the study by Gonzalez, Penelo (217) in boys and girls and by Warschburger and Zitzmann (226) in girls.

All of the studies reporting favorable outcomes for ED symptomatology or similar outcomes had an intervention strategy targeting media literacy alone (216) or in combination with nutrition (148, 217, 226). The only intervention that did not target media literacy was the "Life-Smart" lifestyle intervention by Wilksch and Wade (220). Unfortunately, the promising finding from the pilot study was not replicated in the main study (221). In contrast, the intervention created lasting undesired

effects in weight and shape concerns and eating concerns in girls. Our results correspond well with current systematic reviews concluding that targeting media literacy is advised for universal ED prevention (210, 319).

In contrast to girls, boys did not benefit from the HBI intervention with respect to ED symptomatology. Gender differences are discussed more thoroughly below (p. 61). However, some considerations may shed light on the findings regarding ED symptomatology in particular. Fortunately, but not in favor of the HBI intervention, all boys reduced their ED symptomatology score over the follow-up period, suggesting a decreased ED risk. The reduction in ED symptomatology observed in boys may be explained by pubertal changes such as weight gain and increased muscle mass, which brings boys closer to the male appearance ideal (320). Moreover, increased circulating testosterone in postpubertal boys is found to decrease their ED risk (75). One may argue that it could be difficult to reduce ED symptomatology exceeding the natural developmental trajectory, especially considering that boys in general had low scores in ED symptomatology at the baseline, raising the issue of floor effects and leaving little room for improvement.

Reliable and relevant change in eating disorder symptomatology (unpublished) The reliable and clinically relevant change was calculated to provide an additional perspective on our results. These results should be interpreted with caution because they, in contrast to the mixed linear model (Paper II), only include participants with data recorded at both the baseline and the 12-month follow-up, and the analysis is not adjusted for baseline scores or cluster. To our knowledge, only one universal ED prevention intervention has reported measures on reliable change (216), and none have included measures of clinically relevant change. In our study, intervention girls were more likely to experience a reliable favorable change in ED symptomatology. Moreover, control girls were twice as likely to experience clinically relevant deterioration of ED symptomatology than intervention girls were. Our results are roughly comparable to those of Wilksch and Wade (216). Additionally, compared to normative values for young females in Norway (290), the decreases in ED symptomatology from the baseline to the 12-month follow-up among intervention girls on average corresponded to a score representing the 75th percentile to the 55th percentile. These results might add to the support of the HBI program by suggesting that the effect observed among girls was reliable and relevant. Moreover, our results also underline the lack of intervention effect on ED symptomatology observed among boys. However, the reliable change index of 0.81 in boys

highlights the issue of floor effects since almost 60% of the boys could never experience a reliable (or clinically relevant) change since their ED symptomatology score was lower than 0.81 at the baseline.

Pathways of intervention effects on eating disorder symptomatology (Paper III) A promising finding was the 12-month intervention effect on all secondary psychological outcome measures in girls. As such, the HBI intervention is the first intervention to create a 12-month effect on such a high number of outcomes in girls. In addition, our results bring novel findings to the field of universal ED prevention by suggesting several potential pathways to intervention effects on ED symptomatology in girls. Moreover, this is the first study to investigate gender-specific mediators in universal ED prevention, which has been requested by Wade, Wilksch (264). In contrast to girls, we did not observe any significant mediators in boys. However, this could be explained by the fact that we did not observe any intervention effect on ED symptomatology in boys. It is also possible that the changes in the mediators were too small to generate improvements in ED symptomatology in boys.

The included secondary outcomes are recognized as possible predictors or mediators for ED development within sociocultural frameworks and the developmental theory of embodiment (54, 57, 58, 321). However, few studies have investigated the relationship between the suggested predictors and mediators and the risk of ED development using a causal design. Our finding that change in thin appearance internalization mediated the effect of the intervention on ED symptomatology in girls is somewhat similar to studies that found that general media appearance internalization acted as a mediator for intervention effect in targeted (322-324) and universal (225, 264) ED prevention programs. The study by Agam-Bitton, Abu Ahmad (225) also found that the change in media literacy but not self-esteem mediated the effect of the intervention on body esteem. In the HBI intervention, all the suggested mediators except for muscular appearance internalization acted as significant mediators between the intervention and ED symptomatology in girls. It is not possible to disentangle what kind of intervention components might account for the change in the mediators since each session targeted multiple psychological constructs. Furthermore, the intervention was developed to communicate similar messages repeated in different ways to stimulate elaboration of the intervention content. Discussion about what intervention content could have created change in the mediator is therefore mainly speculation. Likewise, discussing change in one mediator is impossible without considering change in related psychological factors since the different outcomes interact and influence each other, creating a situation of multiple mediation. For example, it is possible that the

intervention effect on thin appearance internalization was mediated by the change in both self-esteem and perceived appearance pressure (58). Moreover, the relationship between the mediator and the outcome was contemporary since we assessed the mediator and the outcome within the same time period (325). This may raise the question of whether the change in the mediator occurred prior to the change in the outcome (326). For example, improving body image or reducing weight and shape concerns (which the EDEQ-11 also is a measure of) is likely to have a positive influence on selfesteem (28, 86, 139).

Other important factors unrelated to the HBI intervention could have caused a more favorable change in the mediators and ED symptomatology among intervention girls. Testing for baseline differences in randomized controlled trials is discouraged and should not be used as a tool to evaluate the quality of the randomization (327). However, differences in baseline characteristics may be relevant when discussing the effect of the intervention. Intervention girls had lower ED symptomatology, lower mental distress, and higher self-esteem than control girls did. Intervention girls also had a higher socioeconomical status than control girls did, which was reflected in immigrant status, parental education level, and annual family income. A more positive body image and higher self-esteem at the baseline may place intervention girls on a more favorable body image trajectory and predicted their mental health over time (328, 329). Moreover, higher self-esteem observed in intervention girls may have equipped them with important resources that could have made them more resilient and capable of coping with stressful life events in the future (330). Furthermore, higher mental distress, which was observed among control girls, could negatively predict their self-esteem over time (331). Finally, lower socioeconomical background predicts a more unfavorable development of both mental and physical health (332). Solely controlling for baseline values may not fully eliminate this effect. These mechanisms cold have been responsible for some of the observed intervention effects and may be considered as potential confounding factors.

Results from the mediation analysis in boys revealed that a favorable change in body image flexibility independent of group was associated with lower ED symptomatology 12 months after the intervention. This suggests that enhancing body image flexibility in boys could be a pathway to create an intervention effect on ED symptomatology in boys. Unfortunately, the intervention only created a temporary 3-month effect in body image flexibility in boys (Paper II). This may indicate that not enough time was spent on the intervention activities targeting psychological factors, which could have created a lasting effect in body image flexibility such as self-acceptance and self-

compassion (333, 334). A higher focus on self-compassion and self-acceptance could have made the boys more capable of behaving adaptively in response to unpleasant internal experiences of their body and reduced their risk of developing DE and EDs (321).

Intervention effect on supplement use (Paper II)

The study revealed small 3- and 12-month intervention effects in muscle-building supplement use in boys even if muscle-building and dieting supplement use was associated with dropout among control boys (article II). Additional analyses (not published) revealed that the HBI intervention prevented new cases of muscle-building supplement use 12 months after the intervention. As many as 26% and 8.5% of the boys in the control group who did not consume protein or creatine supplements at the baseline began to consume protein or creatine supplements, respectively, during the follow-up period. In contrast, less than 6% and 2% of new cases of protein and creatine supplement use, respectively, were observed in intervention boys at the 12-month follow-up. The HBI intervention brings novel knowledge to the field of the prevention of muscle-building supplement use by providing evidence that universal ED prevention interventions targeting body image, media literacy, and lifestyle could be successful in preventing muscle-building supplement use in boys. Moreover, this preventive effect on supplement use may be independent of the intervention effect on ED symptomatology or other body image-related outcomes. Surprisingly and promisingly, the intervention prevented new cases of protein supplement users in girls at posttest. Fortunately, but not in favor of the HBI intervention, the number of new cases of protein supplement use was reduced to the 12-month follow-up in control girls. The body of comparable interventions is limited since only one previous pilot study has aimed to prevent supplement use in regular high school boys (265). In contrast to our study, the study by Yager, McLean (265) did not create any intervention effect on supplement use, but they observed an intervention effect in body satisfaction. This finding also adds support to the benefit of combining supplement use and body image interventions.

Pathways of intervention effects on supplement use (Paper III)

Surprisingly, none of the suggested mediators explained the intervention effect on muscle-building supplement use in boys. We did expect that a change in muscular internalization would mediate the effect on both protein and creatine supplement use since muscular internalization acted as a significant explanatory factor for use in Paper I. This indicates that other change mechanisms may apply for muscle-building supplement use in boys. One previous study of female athletes suggested that increased knowledge about supplements and nutrition could be important mediators when aiming

to prevent muscle-building supplement use and DE behaviors (269). It could be that the intervention content targeting truths and myths related to muscle-building supplement use, exercise, and nutrition reduced the boys' intentions to use supplements, as in the study by Ranby, Aiken (269).

The results further suggest that enhancing thin appearance internalization in boys and girls and perceived appearance pressure in boys could reduce the use of creatine supplements. This makes partial sense since lower thin internalization was associated with more creatine supplement use among boys (Paper I). It may also be that boys and girls who consume creatine supplements internalize different appearance standards than those portrayed in media and the society in general as reflected in lower perceived media pressure and thin appearance internalization. Knowledge about adolescent girls' use of muscle-building supplements is limited. The significant indirect effect of the intervention on more frequent creatine supplement use through reduced thin appearance internalization was surprising. The finding may be explained by the fact that intervention girls perceived the thin appearance ideal as less desirable, thus lowering the barrier for consuming creatine supplements. However, our results are conflicting since no intervention effect on creatine supplement use was present for girls in the effect study (Paper II) and no difference between intervention and control girls in new cases of creatine supplement use was observed in the additional analyses (Table 9). Creatine supplements are some of a few muscle-building supplements with a documented effect on sport performance (198). To maintain credibility, authenticity, and authority, this was mentioned by the intervention deliverers when truths and myths related to dietary supplements were discussed in the third workshop. The participants also raised this topic. All of this may have lowered the barrier to creatine supplement use for some girls.

However, since adolescents may use creatine supplements to enhance their sport performance, the use of creatine supplements may be an expression of sport participation rather than mental health issues. Furthermore, sport and exercise in general may have a beneficial effect on body image because they may enhance self-esteem and physical self-efficacy (172, 173). Therefore, exercise and sport participation could be considered a potential confounding factor because it could influence both the mediator and the outcome in our study. This suspicion may be strengthened by the first paper in which we found that sport and exercise were independent explanatory factors for muscle-building supplement use among boys.

Gender differences in intervention effects

Among the studies with more than six months of follow-up that demonstrated an effect on risk or protective factors for ED development, only five studies reported positive results for a total of six outcomes in boys, whereas positive results were observed in six studies for 13 outcomes in girls (Table 1). With respect to psychological outcomes, our finding that gender moderated the effect in half of the outcomes is therefore in line with the trend for roughly comparable studies. Our finding supports previous research that existing universal ED prevention interventions have been less effective in boys (210).

The HBI intervention was performed in a classroom setting using only physically inactive components. Considering the knowledge that boys may benefit more from active learning styles, future studies should investigate whether interventions with more active elements could increase the intervention effect in boys.

The gender differences in learning trajectories might also partly explain a weaker intervention effect in boys. Often, gender differences in cognitive development favor adolescent girls because they tend to be one to two years ahead of boys in brain development (335). For example, girls' cerebral cortex and corpus callosum are more developed, and girls' brains contain a higher white to grey matter ratio than boys' brains do (335, 336). In addition, cognitive developmental advantages in the corpus callosum, frontal lobe, and limbic system makes girls process information between the two hemispheres more rapidly (335, 336). This could make girls respond to and process classroom information faster. Moreover, girls may be better at processing multiple messages and multitasking, whereas adolescent boys could benefit more from being educated in one topic at a time (337). Using a multicomponent intervention with cognitive elaboration may not have been optimal for boys.

It has previously been problematized that ED prevention interventions have not been (sufficiently) developed to target ED risk and protective factors in boys and that special features of the intervention content and delivery style may be important to consider (270, 338). A recent study by Doley, McLean (270) found several features that could be important when developing and conducting body image or ED prevention interventions in boys. The boys emphasized the importance of having a "safe space" for sharing personal information and the use of interactive and digital delivery styles. Scholars have identified that boys consider body image to be a "girl thing," which may increase the barrier to sharing and engaging in the intervention (338). Like other universal ED prevention interventions, the HBI intervention relied on a social code of trust and information sharing (270). This may be a natural

setting for girls because they are more prone to socialize with their peers by discussing their emotions than boys are (339). This may indicate that the intervention context may not have been optimal for boys. In retrospect, the HBI intervention could have been more aware of creating a safe space for boys to share since they may be more insecure about how their thoughts are received by others (270). However, boys expressed that they value the opportunity to discuss body image and mental health with trusted friends and that they appreciate the opportunity to hear others' opinions (270). An experience during the workshop was that performing the intervention for entire classes enabled the boys (and girls) to work and discuss with someone they trusted. We also got the impression that both boys and girls perceived the classroom setting as a safe space.

Scholars have debated whether interventions should be performed in a gender-specific or coeducational setting. "Girls only" interventions have been suggested for targeted ED prevention (317). However, the evidence supports conducting coeducational interventions for universal prevention. The study by Agam-Bitton, Abu Ahmad (225) found that a coeducational setting outperformed the "girls only" intervention. In support of a coeducational intervention, adolescents are in a time of development where social relations and peers are important influences for their selfperception and body image (340). Universal interventions performed in a natural social context of peers (e.g., a school class) may first result in important attitudinal changes on a group level, which in turn may facilitate improvements in ED risk and protective factors on an individual level. Moreover, research in the past years suggests that body ideals among girls and boys have become more similar since muscularity and leanness are also idealized in girls (113, 341). Developing interventions that also target muscularity-oriented body image may benefit boys as well as girls. However, the evidence for weaker intervention effects observed among boys in our study and previous studies raises the question of whether boys could benefit more from a "boys only" intervention. No study has compared the effect of a "boys only" intervention with a coeducational intervention. One may speculate whether boys as opposed to girls could benefit more from participating in a "boys only" intervention since this may enhance the focus on male-specific topics and the perception of a "safe space" for sharing personal and sensitive information.

In the HBI intervention, both facilitators were females. This could have benefited the girls, but the alliance with the boys may have been hampered since boys relate more to other males and could perceive a male deliverer as more credible, which influences how messages are elaborated (335). Additionally, even if the HBI intervention was piloted and included user involvement, the research

group was primarily comprised of females. Including young adult males in the planning, development, and delivery may have been favorable for the boys as suggested by Doley, McLean (270). However, in favor of the HBI intervention, both facilitators were professionals within the fields targeted in the HBI intervention and were therefore most likely perceived as trustworthy by the participants.

Internal validity

Study design

The randomized controlled design should have ensured that factors influencing the outcome were similar between the intervention and control groups. School size (numbers of available students) and demographic location were randomization factors. However, the randomization was performed at a group level and not at an individual level, which may have increased the risk of a skewed randomization.

The intervention group could be considered a healthier population than the control group since intervention boys and girls had more favorable outcomes on most measures. Moreover, the intervention group had higher socioeconomic status, which is likely to influence mental and physical health (332). Baseline scores of the outcomes were included as covariates, which increased the likelihood that the observed intervention effect was caused by the HBI intervention.

Repeated measures

Regression to the mean (i.e., more extreme values tend to naturally regress to more normal values when measures are repeated) is a normal phenomenon in study designs using repeated measures (342). Applying a randomized design may limit the consequence of regression to the mean because the randomization should ensure that the control and intervention groups have similar outcomes at the baseline. However, in our case, the intervention group appeared healthier than the control group, which may increase the risk of regression to the mean and weaken the ability to detect an intervention effect (e.g., the control group had a larger regression to the mean than the intervention group did).

The internal validity may be hampered by repeated measures since the participant could become familiar with the questionnaires and thus answer them more favorably over time. This could have resulted in improvements not caused by the intervention but rather by social desirability bias. This might especially apply among intervention participants who were exposed to intervention messages about desired and less desired attitudes or behaviors.

The questionnaire included a high number of instruments that could have created respondent fatigue, which could result in less reflective and sincere responses to later items. This could have made the intervention and control groups' answers to later items in the questionnaire more similar and diluted a possible intervention effect. This bias is likely to be similar in intervention and control groups since they received the same questionnaire, making this issue less problematic for the baseline questionnaire as opposed to the follow-up assessments. Moreover, the questionnaire was answered electronically outside school hours with the possibility of pausing at any time.

Response rate, attrition, and dropout

The study faced a significant loss of participants to the follow-up assessments, more notably among boys than girls. Moreover, the response rate was higher among intervention participants than among control participants. In addition, muscle-building and dieting supplement use in boys and muscle-building supplement use in girls were associated with dropout in the control group. This limits the validity of the results from the repeated measures since the data was missing at random and not missing completely at random. However, the statistical analyses used in Papers II and III have been found to produce unbiased results when data are missing at random (294, 343). With respect to the statistical power and power calculation, the loss of responders to follow-ups reduced the statistical power and increased the likelihood of a type II error, especially in boys. This may result in a situation with statistical power too low to detect an actual intervention effect. Importantly, the questionnaire had to be answered outside school hours, resulting in a lower response rate. There is a need to obtain ethical permission to answer questionnaires within school hours to reduce attrition in future studies.

Operationalizing and assessing eating disorder symptomatology

Instruments used to assess body image and ED symptoms have traditionally been developed for use by females. Additionally, the EDEQ (232) was developed for use by females and to discriminate between female ED patients and controls. Moreover, the brief version used in our study was also developed from data about a female sample (281). The EDEQ may perform moderate to high in reflecting overall ED symptomatology in males and has been found an acceptable method to identify EDs if the cutoff value is lowered (344). Scholars have thus argued that the EDEQ may not be an optimal instrument to measure ED symptomatology or body image concerns in boys (345-348) since many males may experience a muscularity-oriented phenotype of DE and EDs that is not captured by traditional instruments (349). Therefore, additional measures on muscularity-oriented attitudes and behaviors were included as advised by Murray, Nagata (349). This challenge may be reflected in the

presence of floor effects when EDEQ or EDEQ-11 is used in a nonclinical sample of boys. The mean EDEQ-11 score for boys in our study was close to the reliable change index. This resulted in a low number of boys with the potential to experience a reliable favorable change.

Another issue is the operationalization of ED symptomatology. The study developing the EDEQ-11 found that the brief version consisting of 11 items was an acceptable measure of overall ED pathology in a nonclinical sample (281). It is important to be clear that the EDEQ-11 only contains items from the weight and shape concerns subscales. This means that the EDEQ-11 may also be considered a measure of weight and shape concerns. Still, higher scores are associated with greater odds of either developing or having a clinical ED diagnosis, making the EDEQ-11 a measure of ED risk (281).

Intervention fidelity

Other important factors that may challenge internal validity are intervention fidelity and protocol adherence. If fidelity is low, one ends up evaluating the effect of an unknown or random intervention. However, several measures were taken to maximize fidelity. The same two professionals worked as a pair in both the preparation phase and during all the workshops at every school and were highly coordinated. The workshop materials and presentations were developed prior to the intervention start and were reused for each of the workshops. The materials and presentation provided a rigid and systematic overview of the content and topics to target and discuss for each workshop. Due to ethical considerations, the workshops were not video recorded, limiting the possible direct evaluation of protocol adherence.

Experimenter bias

A potential factor limiting the internal validity is the absence of blinding. Kethe M. E. Svantorp-Tveiten (KMEST) was engaged in all parts of the study such as intervention development, study design, school logistics, intervention delivery, writing of the papers, and statistical analyses (except from the analyses in Paper III). Due to the nature of the study and her role in the work, blinding was not possible. KMEST and the other PhD student (CSB) delivering the workshop were very motivated in the intervention delivery and convinced that the intervention would influence risk and protective factors for ED development. Importantly, KMEST and other members of the project group did not engage in the data collection, which limits the possibility that the lack of blinding influenced the validity of the findings. Some of the participants in the control group could have been disappointed that they did not receive the intervention. This may be reflected in a lower participant rate in the control group and potentially favored those with a special interest in answering questions related to mental health and body image. However, differences in response rate were observed prior to randomization, which makes it unlikely that lower motivation due to group allocation caused a lower response rate. In addition, the control schools were informed that they could receive an abbreviated workshop after the study period. Resources such as gift cards, school and classroom visits, reminder emails, and SMS messages were used to enhance the response rate.

External validity

Generalizability of the intervention delivery

Several nonspecific and unmeasured features of an intervention could be highly responsible for the effect of an intervention (350). One of these factors could be the nature of the alliance and relationship between the intervention deliverer and the participant(s). The deliverer(s)' personal characteristics, age, profession, and competence stand out as important features for alliance development, perceived intervention credibility, and authority (270, 351). The students most likely perceived the two professionals who delivered the intervention, KMEST and CSB, as credible authorities. Experiences from intervention delivery were that we were able to create a positive atmosphere and safe space for sharing where most participants perceived the intervention as important and interesting. Moreover, the participants in the intervention (and control group) were told that by participating in the intervention, they were providing important knowledge about mental health and body image promotion. These factors stand out as important nonspecific factors in the HBI intervention that most likely had a positive influence on the intervention effect. However, these factors were not a part of the theoretical framework of the intervention and were not assessed. If other deliverers can reproduce the intervention, delivery remains uncertain. However, other professionals with a similar age and attitude in the field who are comfortable and competent in delivering intervention to adolescents could replicate the intervention delivery.

Generalizability of the results

The school response rate was 60%, which is an acceptable response rate (352). The schools were located in central, subrural, and rural areas with different socioeconomic statuses. However, limitations apply since our study includes a sample with a lower proportion of immigrants than the population in Oslo and Akershus counties. The proportion of adolescents with immigrant status in

Oslo and Akershus counties was 27% in 2016. Moreover, the only inclusion criteria were that schools had to offer a vocational study program and participants had to attend a vocational study program in the 12th grade. It is likely that the results from our study can be generalized to adolescents and schools in similar areas with a population with a lower proportion of immigrants.

Ethical considerations

The risk of harmful effects of the intervention

Being part of an intervention focusing on body image may raise awareness about own body image, society's appearance standards, and lifestyle in individuals who did not have any special experiences or reflections prior to the intervention or completing the questionnaires (221). However, one could argue that the HBI intervention minimized this risk since the emphasis was placed on promoting protective factors for ED development such as a positive body image, self-esteem, and individual and social rejection of appearance and lifestyle standards. The HBI intervention had a health promotive approach, which means that we not only aimed at reducing unhealthy influences or risk factors but also worked to strengthen and develop skills that the adolescents could use as tools to improve their own and their peers' body experience.

School resources

The schools are in a situation with limited resources. Having the school reallocate valuable school hours may raise ethical questions since teachers are already struggling to cover the obligatory class curriculum within the ordinary school hours. Moreover, some students could have an urgent need for the specific curricular education provided by their teachers to achieve the subjects' learning objectives. To accommodate the schools and students, we developed the intervention to suit the learning objectives in several different classes, limiting the perceived loss of subject-specific teaching time. In addition, since we did not rely on the teachers to deliver the workshops, they were free to perform other tasks that they often could not prioritize. Moreover, the intervention was developed as an answer to the Norwegian government's concern about the mental health of Norwegian adolescents and their request for school-based efforts to improve "life-managing skills" and body image (29, 30). Thus, the schools, teachers, and adolescents likely perceived the intervention as important and beneficial.

Funding sources

The HBI study was founded by the Norwegian Women's Public Health Association and the Dam Foundation. These two organizations are nonprofit organizations and represent valuable and essential

financial contributors to the field of public health promotion. An additional commercial sponsor (Tine AS) was found after the intervention was conducted and provided finances to send gift cards (for a movie ticket with a value of 150 NOK) to the participants who completed the questionnaire to increase the response rate. However, neither of the funders or sponsors participated in or influenced the study development, intervention delivery, assessments, data analyses, or dissemination of the results.

Conclusion

Conclusions

Paper I

The number of weekly muscle-building and dieting supplement users was high in this sample of late adolescents, and muscle-building supplement use was more common among boys compared to girls. Immigrant boys used more muscle-building and dieting supplements than their nonimmigrant counterparts, and creatine supplementation was more common among immigrant girls than nonimmigrant girls. The use of muscle-building and dieting supplements was associated with risk factors for ED development and participation in exercise and sports emphasizing power, leanness, and appearance in boys but not in girls. Prevention and policy change are warranted to avoid negative health consequences of muscle-building and dieting supplement use. Preventive efforts may also be targeted toward boys engaged in fitness center exercise and weight class, gravitational, and aesthetic sports.

Paper II

The HBI intervention was successful in reducing risk and enhancing protective factors for ED development with sustained effects found at the12-month follow-up. Girls benefited more from the intervention with respect to risk and protective factors for ED development. However, the HBI intervention was equally successful in enhancing self-esteem and reducing mental distress in girls and boys. Furthermore, the HBI intervention prevented muscle-building supplement use in boys with effects sustained to the 12-month follow-up.

Paper III

The results support that the HBI intervention effect on several risk and protective factors for ED development acted as mediators for the intervention effect on ED symptomatology in girls but not in boys. Our findings suggest that targeting self-esteem, body image flexibility, perceived appearance pressure, and thin appearance internalization is beneficial when aiming to reduce ED symptomatology in girls. No significant mediators were observed for muscle-building supplement use in boys or girls or for ED symptomatology in boys. However, our results indicate that enhancing body image flexibility could also facilitate reduced ED symptomatology in boys.

Scientific impact and future research

The HBI study has provided important knowledge about ED symptomatology and supplement use among adolescents and highlighted the need to prevent both EDs and supplement use in adolescents. The HBI study has also provided insight about immediate and 12-month effects of the HBI intervention on risk and protective factors for ED development and muscle-building supplement use in boys and girls. Moreover, the study has found gender differences in pathways of intervention effect and provided knowledge about mechanisms of change in ED symptomatology and supplement use in girls and boys.

Future studies could beneficially focus on replication and areas of improvement. First, the HBI intervention needs to be replicated to ensure its external validity.

Second, refining the intervention to improve intervention effect, especially in boys, is warranted. Future interventions could benefit from considering important intervention features identified by Doley, McLean (270) to improve the effect on boys. One important lesson learned from delivering the HBI intervention was the advantage of two professionals working in pairs when delivering the workshop. This enabled more active and dynamic workshops with the possibility to interact more closely with the students and meant that more time could be spent with each participant during discussions. In addition, utilizing two facilitators with different personal characteristics and competences may have made the intervention relevant to more participants. However, using two professionals requires good communication, preparation, and cooperation, which may require additional resources. Importantly, future intervention may benefit from including a male intervention deliverer to increase perceived relevance and credibility among boys.

Third, further knowledge regarding the prevention of supplement use is needed to determine whether it is possible to develop an intervention successful in both reducing the risk of ED development and preventing supplement use, especially since the use of muscle-building supplements and ED risk factors seemed to be unrelated in girls.

Fourth, the field of universal ED and supplement use prevention could benefit from more knowledge regarding pathways of intervention effects with a focus on multiple mediation models to better grasp the complexity in change mechanisms.

Fifth, the investigation of the dose-response relationship regarding how many workshops are necessary to achieve intervention effects may be beneficial to enhance the cost-benefit relationship.

Scientific impact and future research

Sixth, since we observed sleeper and maturation effects in several outcomes, future studies should include a follow-up period of more than 12 months in order to evaluate whether effects fade or emerge.

Finally, to strengthen the ability to draw conclusions about clinical relevance, future studies could benefit from including measures of EDs (e.g., clinical interviews) similar to the intervention study by Martinsen, Bahr (353). Moreover, interventions including boys would benefit from including measures more adapted for assessing ED symptomatology, body image, and EDs in boys.

Societal impact

Questions about clinical relevance should be raised since the effect of universal ED prevention programs is often small. This is not surprising since baseline outcome values in universal prevention interventions rarely reach a clinical level (14, 354). However, even minor improvements and small effect sizes for change in ED symptomatology in universal interventions could potentially result in important changes on a population level (355). Moreover, small improvements in several psychological variables could together have an impact on public health (356). After refinements and replication (318), the schools could benefit from implementing the intervention into their daily curriculum. The HBI intervention was developed to fit into existing school subject learning objectives. The intervention could therefore act as an additional resource for the schools since it would provide an alternative curriculum that may also have the benefit of promoting mental health and reducing the risk of ED development. The following are some suggestions of content from the HBI intervention that could be implemented in existing school subjects:

- Language classes could include the intervention content to strengthen the adolescents' ability to remain critical toward sources of information and communication.
- Social science classes could include content strengthening media literacy, such as discussing appearance internalization, social media, and the appearance industry.
- Natural science classes could include topics such as natural body development, growth and development, puberty, body composition, and the importance of energy availability in maintaining health. Natural science could also include topics addressing the association between psychological, social, and physical health.
- Food and health classes could put more emphasis on how eating habits can enhance well-being and mental health. Food and health classes could also include content to strengthen lifestyle literacy, making the adolescent resilient to unhealthy lifestyle trends portrayed in mass and social media.
- Physical education classes have the potential to directly influence mental health since engaging in physical activity may influence brain physiology (357) and enhance physical self-efficacy and global self-esteem (172, 173, 273). Further intervention content that could be implemented in physical education classes is knowledge about realistic exercise adaption and natural adolescent body development. Moreover, the emphasis should be on body functionality rather than appearance in relation to physical activity and exercise.

References

References

1. Thompson JK, Stice E. Thin-ideal internalization: Mounting evidence for a new risk factor for body-image disturbance and eating pathology. Curr Dir Psychol Sci. 2001;10(5):181-3.

2. Petty RE, Cacioppo JT. The elaboration likelihood model of persuasion. Communication and persuasion: Springer; 1986. p. 1-24.

3. Hoyt WD, Kogan LR. Satisfaction with body image and peer relationships for males and females in a college environment. Sex Roles. 2001;45(3):199-215.

4. Ortega-Luyando M, Alvarez-Rayón G, Garner DM, Amaya-Hernández A, Bautista-Díaz ML, Mancilla-Díaz JM. Systematic review of disordered eating behaviors: Methodological considerations for epidemiological research. Rev Mex de Trastor Aliment. 2015;6(1):51-63.

 Wu J, Liu J, Li S, Ma H, Wang Y. Trends in the prevalence and disability-adjusted life years of eating disorders from 1990 to 2017: results from the Global Burden of Disease Study 2017.
 Epidem Psych Sci. 2020;29:e191.

6. Schwartz C, Drexl K, Fischer A, Fumi M, Löwe B, Naab S, et al. Universal prevention in eating disorders: A systematic narrative review of recent studies. Ment Health Prev. 2019;14:200162.

7. Min J-A, Lee C-U, Lee C. Mental health promotion and illness prevention: a challenge for psychiatrists. Psychiatry Investig. 2013;10(4):307-16.

8. World Health Organization. Promoting mental health: Concepts, emerging evidence, practice: Summary report: World Health Organization; 2004.

9. Lehtinen V, Riikonen E, Lahtinen E. Promotion of mental health on the European agenda. Finland.: National Research and Development Centre for Welfare and Health; 1997.

10. Ricciardelli LA, Williams RJ. Use of supplements and drugs to change body image and appearance among boys and male adolescents. Chemically modified bodies: The use of diverse substances for appearance enhancement. New York, NY: Palgrave Macmillan; 2016. p. 13-30.

11. Stice E, Onipede ZA, Marti CN. A meta-analytic review of trials that tested whether eating disorder prevention programs prevent eating disorder onset. Clin Psychol Rev. 2021:102046.

12. Wilksch SM. How can we improve dissemination of universal eating disorder risk reduction programs? Eat Behav. 2017;25:58-61.

13. Becker CB. Our critics might have valid concerns: Reducing our propensity to conflate. Eat Disord. 2016;24(1):79-89.

14. Wilksch SM. Where did universal eating disorder prevention go? Eat Disord. 2014;22(2):184-92.

Gustavson K, Knudsen AK, Nesvåg R, Knudsen GP, Vollset SE, Reichborn-Kjennerud T.
 Prevalence and stability of mental disorders among young adults: findings from a longitudinal study.
 BMC Psychiatry. 2018;18(1):65.

16. Trautmann S, Rehm J, Wittchen H-U. The economic costs of mental disorders. EMBO reports. 2016;17(9):1245-9.

 Baranne ML, Falissard B. Global burden of mental disorders among children aged 5– 14 years. Child Adolesc Psychiatry Ment Health. 2018;12(1):19.

18. Kessler RC, Angermeyer M, Anthony JC, De Graaf R, Demyttenaere K, Gasquet I, et al. Lifetime prevalence and age-of-onset distributions of mental disorders in the World Health Organization's World Mental Health Survey Initiative. World psychiatry : official journal of the World Psychiatric Association (WPA). 2007;6(3):168-76.

 Ward ZJ, Rodriguez P, Wright DR, Austin SB, Long MW. Estimation of Eating Disorders Prevalence by Age and Associations With Mortality in a Simulated Nationally Representative US Cohort. JAMA Netw Open. 2019;2(10):e1912925-e.

20. Kieling C, Baker-Henningham H, Belfer M, Conti G, Ertem I, Omigbodun O, et al. Child and adolescent mental health worldwide: evidence for action. The Lancet. 2011;378(9801):1515-25.

21. Arango C, Díaz-Caneja CM, McGorry PD, Rapoport J, Sommer IE, Vorstman JA, et al. Preventive strategies for mental health. Lancet Psychiat. 2018;5(7):591-604.

22. Bakken A. Young in Oslo 2018 (Norweigjan: Ung i Oslo 2018). Oslo: NOVA; 2018. Contract No.: 978-82-7894-665-7.

 Bakken A, Sletten M, Eriksen I. Generation Performance? Adoelscents Perception of Pressure and Stress (Norwegian: Generasjon prestasjon? Ungdoms opplevelse av press og stress). 2018;2:46-76.

24. Neumark-Sztainer D, Wall M, Larson NI, Eisenberg M, Loth K. Dieting and disordered eating behaviors from adolescence to young adulthood: findings from a 10-year longitudinal study. J Am Diet Assoc. 2011;111(7):1004-11.

25. Torstveit MK, Aagedal-Mortensen K, Stea TH. More than half of high school students report disordered eating: a cross sectional study among Norwegian boys and girls. PloS one. 2015;10(3):e0122681.

References

26. Sparti C, Santomauro D, Cruwys T, Burgess P, Harris M. Disordered eating among Australian adolescents: Prevalence, functioning, and help received. Int J Eat Disord. 2019;52(3):246-54.

27. Kärkkäinen U, Mustelin L, Raevuori A, Kaprio J, Keski-Rahkonen A. Do Disordered Eating Behaviours Have Long-term Health-related Consequences? Eur Eat Disord Rev. 2018;26(1):22-8.

28. Meland E, Breidablik HJ, Thuen F, Samdal GB. How body concerns, body mass, self-rated health and self-esteem are mutually impacted in early adolescence: a longitudinal cohort study. BMC Public Health. 2021;21(1):496.

Norwegian Ministry of Health and Care Services. #Adoelscenthealth - The Norwegian
 Governments Stretgy for Adoelscent health 2016-2021 (Norwegian: #Ungdomshelse - Regjeringens
 Strategi for Ungdomshelse 2016-2021). 2016. p. 1-44.

 Meld. St. 28. Subjects - Specialization - Understanding - A Renewal of the knowledge promotion (norwegian: Fag – Fordypning – Forståelse — En fornyelse av Kunnskapsløftet). Oslo: Minestry of Education; 2015-2016.

31. Smink FR, van Hoeken D, Oldehinkel AJ, Hoek HW. Prevalence and severity of DSM-5 eating disorders in a community cohort of adolescents. Int J Eat Disord. 2014;47(6):610-9.

32. Flament MF, Henderson K, Buchholz A, Obeid N, Nguyen HN, Birmingham M, et al. Weight Status and DSM-5 Diagnoses of Eating Disorders in Adolescents From the Community. J Am Acad Child Adolesc Psychiatry. 2015;54(5):403-11.e2.

33. Galmiche M, Déchelotte P, Lambert G, Tavolacci MP. Prevalence of eating disorders over the 2000–2018 period: a systematic literature review. Am J Clin Nutr. 2019;109(5):1402-13.

34. Hammerle F, Huss M, Ernst V, Bürger A. Thinking dimensional: prevalence of DSM-5 early adolescent full syndrome, partial and subthreshold eating disorders in a cross-sectional survey in German schools. BMJ open. 2016;6(5):e010843.

35. Limbers CA, Cohen LA, Gray BA. Eating disorders in adolescent and young adult males: prevalence, diagnosis, and treatment strategies. Adolesc Health Med Ther. 2018;9:111-6.

36. Mitchison D, Mond J, Bussey K, Griffiths S, Trompeter N, Lonergan A, et al. DSM-5 full syndrome, other specified, and unspecified eating disorders in Australian adolescents: prevalence and clinical significance. Psychol Med. 2020;50(6):981-90.

37. Campbell K, Peebles R. Eating disorders in children and adolescents: state of the art review. Pediatrics. 2014;134(3):582-92.

38. Qian J, Wu Y, Liu F, Zhu Y, Jin H, Zhang H, et al. An update on the prevalence of eating disorders in the general population: a systematic review and meta-analysis. Eat Weight Disord. 2021.

 Dzielska A, Kelly C, Ojala K, Finne E, Spinelli A, Furstova J, et al. Weight Reduction Behaviors Among European Adolescents—Changes From 2001/2002 to 2017/2018. J Adolesc Health. 2020;66(6, Supplement):S70-S80.

40. Westmoreland P, Krantz MJ, Mehler PS. Medical complications of anorexia nervosa and bulimia. Am J Med. 2016;129(1):30-7.

 Goldschmidt AB, Wall MM, Choo T-HJ, Evans EW, Jelalian E, Larson N, et al. Fifteen-year Weight and Disordered Eating Patterns Among Community-based Adolescents. Am J Prev Med. 2018;54(1):e21-e9.

 Nieto-Martínez R, González-Rivas JP, Medina-Inojosa JR, Florez H. Are Eating Disorders Risk Factors for Type 2 Diabetes? A Systematic Review and Meta-analysis. Curr Dia Rep. 2017;17(12):138.

43. Mathisen TF, Rosenvinge JH, Friborg O, Pettersen G, Stensrud T, Hansen BH, et al. Body composition and physical fitness in women with bulimia nervosa or binge-eating disorder. Int J Eat Disord. 2018;51(4):331-42.

44. van Hoeken D, Hoek HW. Review of the burden of eating disorders: mortality, disability, costs, quality of life, and family burden. Curr Opin Psycol. 2020;33(6):521-7.

45. Fichter MM, Quadflieg N. Mortality in eating disorders - results of a large prospective clinical longitudinal study. Int J Eat Disord. 2016;49(4):391-401.

46. Schaumberg K, Welch E, Breithaupt L, Hübel C, Baker JH, Munn-Chernoff MA, et al. The Science Behind the Academy for Eating Disorders' Nine Truths About Eating Disorders. Eur Eat Disord Rev. 2017;25(6):432-50.

47. Suokas JT, Suvisaari JM, Gissler M, Löfman R, Linna MS, Raevuori A, et al. Mortality in eating disorders: a follow-up study of adult eating disorder patients treated in tertiary care, 1995–2010. Psychiatry Res. 2013;210(3):1101-6.

 Shisslak CM, Crago M, Estes LS. The spectrum of eating disturbances. Int J Eat Disord. 1995;18(3):209-19.

49. Murray SB, Griffiths S, Mond JM. Evolving eating disorder psychopathology:

Conceptualising muscularity-oriented disordered eating. Br J Psych. 2016;208(5):414-5.

50. Lavender JM, Brown TA, Murray SB. Men, Muscles, and Eating Disorders: an Overview of Traditional and Muscularity-Oriented Disordered Eating. Curr Psych Rep. 2017;19(6):32.

51. Pennesi J-L, Wade TD. A systematic review of the existing models of disordered eating: Do they inform the development of effective interventions? Clin Psychol Rev. 2016;43:175-92.

References

52. Ata RN, Schaefer LM, Thompson JK. Sociocultural Theories of Eating Disorders. In: Smolak L, Levine MP, editors. The Wiley Handbook of Eating Disorders John Wiley & Sons, Ltd.; 2015. p. 269-82.

53. Schaefer LM, Rodgers RF, Thompson JK, Griffiths S. A test of the tripartite influence model of disordered eating among men. Body image. 2021;36:172-9.

 Girard M, Chabrol H, Rodgers RF. Support for a Modified Tripartite Dual Pathway Model of Body Image Concerns and Risky Body Change Behaviors in French Young Men. Sex Roles.
 2018;78(11):799-809.

55. Tylka TL, Andorka MJ. Support for an expanded tripartite influence model with gay men. Body image. 2012;9(1):57-67.

56. Rodgers RF, Chabrol H, Paxton SJ. An exploration of the tripartite influence model of body dissatisfaction and disordered eating among Australian and French college women. Body image. 2011;8(3):208-15.

57. Rodgers RF, Slater A, Gordon CS, McLean SA, Jarman HK, Paxton SJ. A biopsychosocial model of social media use and body image concerns, disordered eating, and muscle-building behaviors among adolescent girls and boys. J Youth Adolesc. 2020;49(2):399-409.

58. Rodgers RF, Paxton SJ, McLean SA. A biopsychosocial model of body image concerns and disordered eating in early adolescent girls. J Youth Adolesc. 2014;43(5):814-23.

59. Rodgers RF, Ganchou C, Franko DL, Chabrol H. Drive for muscularity and disordered eating among French adolescent boys: A sociocultural model. Body image. 2012;9(3):318-23.

Rogers CB, Webb JB, Jafari N. A systematic review of the roles of body image flexibility as correlate, moderator, mediator, and in intervention science (2011–2018). Body image. 2018;27:43-60.

61. Cardoso A, Oliveira S, Ferreira C. Negative and positive affect and disordered eating: The adaptive role of intuitive eating and body image flexibility. Clin Psychologist. 2020;24(2):176-85.

62. Wendell JW, Masuda A, Le JK. The role of body image flexibility in the relationship between disordered eating cognitions and disordered eating symptoms among non-clinical college students. Eat Behav. 2012;13(3):240-5.

63. Trace SE, Baker JH, Peñas-Lledó E, Bulik CM. The genetics of eating disorders. Annu Rev Clin Psychol. 2013;9:589-620.

64. Baker JH, Girdler SS, Bulik CM. The role of reproductive hormones in the development and maintenance of eating disorders. Expert Rev Obstet Gynecol. 2012;7(6):573-83.

65. Diaz FD, Shope MM, Culbert KM. An examination of pubertal timing effects on drive for muscularity in men. Psychol Men Masculinities. 2020.

66. Ullsperger JM, Nikolas MA. A meta-analytic review of the association between pubertal timing and psychopathology in adolescence: Are there sex differences in risk? Psychol Bull. 2017;143(9):903-38.

67. Markey CN. Invited commentary: Why body image is important to adolescent development. Springer; 2010.

68. Sawyer SM, Azzopardi PS, Wickremarathne D, Patton GC. The age of adolescence. Lancet Child Adolesc Health. 2018;2(3):223-8.

69. Rapee RM, Oar EL, Johnco CJ, Forbes MK, Fardouly J, Magson NR, et al. Adolescent development and risk for the onset of social-emotional disorders: A review and conceptual model. Behav Res Ther. 2019;123:103501.

70. Loomba-Albrecht LA, Styne DM. Effect of puberty on body composition. Curr Opin Endocrinol Diabetes Obes. 2009;16(1):10-5.

71. Hargreaves DA, Tiggemann M. Idealized media images and adolescent body image: "comparing" boys and girls. Body image. 2004;1(4):351-61.

 McNicholas F, Dooley B, McNamara N, Lennon R. The Impact of Self-Reported Pubertal Status and Pubertal Timing on Disordered Eating in Irish Adolescents. Eur Eat Disord Rev. 2012;20(5):355-62.

73. Culbert KM, Burt SA, Sisk CL, Nigg JT, Klump KL. The effects of circulating testosterone and pubertal maturation on risk for disordered eating symptoms in adolescent males. Psychol Med. 2014;44(11):2271-86.

74. Klump KL, Perkins PS, Burt SA, McGue M, Iacono WG. Puberty moderates genetic influences on disordered eating. Psychol Med. 2007;37(5):627.

75. Culbert KM, Burt SA, McGue M, Iacono WG, Klump KL. Puberty and the genetic diathesis of disordered eating attitudes and behaviors. J Abnorm Psychol. 2009;118(4):788.

76. O'Connor SM, Culbert KM, Mayhall LA, Burt SA, Klump KL. Differences in genetic and environmental influences on body weight and shape concerns across pubertal development in females. J Psychiatr Res. 2020;121:39-46.

77. Himmerich H, Bentley J, Kan C, Treasure J. Genetic risk factors for eating disorders: an update and insights into pathophysiology. Ther Adv Psychopharmacol. 2019;9:2045125318814734.

References

78. Izydorczyk B, Sitnik-Warchulska K. Sociocultural Appearance Standards and Risk Factors for Eating Disorders in Adolescents and Women of Various Ages. Front Psychol. 2018;9(429).

79. Rudolph KD. Puberty as a developmental context of risk for psychopathology. Handbook of developmental psychopathology: Springer; 2014. p. 331-54.

80. Syed M, McLean KC. Understanding identity integration: Theoretical, methodological, and applied issues. J Adolesc. 2016;47:109-18.

81. Andrews JL, Ahmed SP, Blakemore S-J. Navigating the Social Environment in Adolescence: The Role of Social Brain Development. Biol Psychiatry. 2021;89(2):109-18.

82. Trompeter N, Bussey K, Hay P, Griffiths S, Murray SB, Mond J, et al. Fear of negative evaluation among eating disorders: Examining the association with weight/shape concerns in adolescence. Int J Eat Disord. 2019;52(3):261-9.

83. Albert D, Chein J, Steinberg L. The teenage brain: Peer influences on adolescent decision making. Curr Dir Psychol Sci. 2013;22(2):114-20.

84. Martinsen M, Bratland-Sanda S, Eriksson AK, Sundgot-Borgen J. Dieting to win or to be thin? A study of dieting and disordered eating among adolescent elite athletes and non-athlete controls. Br J Sports Med. 2010;44(1):70-6.

85. Tebar WR, Canhin DS, Colognesi LA, von Ah Morano AE, Silva DT, Christofaro DG. Body dissatisfaction and its association with domains of physical activity and of sedentary behavior in a sample of 15,632 adolescents. Int J Adolesc Med Health. 2020.

 Duchesne A-P, Dion J, Lalande D, Bégin C, Émond C, Lalande G, et al. Body dissatisfaction and psychological distress in adolescents: Is self-esteem a mediator? J Health Psychol. 2017;22(12):1563-9.

87. Wang SB, Haynos AF, Wall MM, Chen C, Eisenberg ME, Neumark-Sztainer D. Fifteen-year prevalence, trajectories, and predictors of body dissatisfaction from adolescence to middle adulthood. Clin Psychol Sci. 2019;7(6):1403-15.

Keel PK, Forney KJ. Psychosocial risk factors for eating disorders. Int J Eat Disord.
 2013;46(5):433-9.

89. American Psychiatric Association. Feeding and eating disorders. 5 ed: American Psychiatric Association; 2013.

90. Micali N, Ploubidis G, De Stavola B, Simonoff E, Treasure J. Frequency and patterns of eating disorder symptoms in early adolescence. J Adolesc Health. 2014;54(5):574-81.

91. Shirasawa T, Ochiai H, Nanri H, Nishimura R, Ikeda K, Hoshino H, et al. Association between distorted body image and changes in weight status among normal weight preadolescents in Japan: a population-based cohort study. Arch Pubic Health. 2016;74(1):1-6.

92. Kantanista A, Osiński W, Borowiec J, Tomczak M, Król-Zielińska M. Body image, BMI, and physical activity in girls and boys aged 14–16 years. Body image. 2015;15:40-3.

93. Kopcakova J, Veselska ZD, Geckova AM, Van Dijk JP, Reijneveld SA. Is Being a Boy and Feeling Fat a Barrier for Physical Activity? The Association between Body Image, Gender and Physical Activity among Adolescents. Int J Environ Res Public Health. 2014;11(11):11167-76.

94. Neumark-Sztainer D, Paxton SJ, Hannan PJ, Haines J, Story M. Does body satisfaction matter? Five-year longitudinal associations between body satisfaction and health behaviors in adolescent females and males. J Adolesc Health. 2006;39(2):244-51.

95. Ferreiro F, Seoane G, Senra C. Gender-related risk and protective factors for depressive symptoms and disordered eating in adolescence: A 4-year longitudinal study. J Youth Adolesc. 2012;41(5):607-22.

96. Kim D-S, Kim H-S. Body-image dissatisfaction as a predictor of suicidal ideation among Korean boys and girls in different stages of adolescence: A two-year longitudinal study. J Adolesc Health. 2009;45(1):47-54.

97. Bornioli A, Lewis-Smith H, Smith A, Slater A, Bray I. Adolescent body dissatisfaction and disordered eating: Predictors of later risky health behaviours. Soc Sci Med. 2019;238:112458.

98. Schaefer LM, Burke NL, Thompson JK, Dedrick RF, Heinberg LJ, Calogero RM, et al. Development and validation of the Sociocultural Attitudes Towards Appearance Questionnaire-4 (SATAQ-4). Psychol Assess. 2015;27(1):54-67.

99. Bratland-Sanda S, Sundgot-Borgen J. Symptoms of eating disorders, drive for muscularity and physical activity among Norwegian adolescents. Eur Eat Disord Rev. 2012;20(4):287-93.
100. Stice E, van Ryzin MJ. A prospective test of the temporal sequencing of risk factor emergence in the dual pathway model of eating disorders. J Abnorm Psychol. 2019;128(2):119.

101. Schaefer LM, Harriger JA, Heinberg LJ, Soderberg T, Thompson JK. Development and validation of the sociocultural attitudes towards appearance questionnaire-4-revised (SATAQ-4R). Int J Eat Disord. 2017;50(2):104-17.

102. Lang B, Rancourt D. Drive for leanness: Potentially less maladaptive compared to drives for thinness and muscularity. Eat Weight Disord. 2019:1-11.

References

103. Deighton-Smith N, Bell BT. Objectifying fitness: A content and thematic analysis of# fitspiration images on social media. Psychol Pop Media Cult. 2018;7(4):467.

104. Kelley CC, Neufeld JM, Musher-Eizenman DR. Drive for thinness and drive for muscularity: opposite ends of the continuum or separate constructs? Body image. 2010;7(1):74-7.

105. Uhlmann LR, Donovan CL, Zimmer-Gembeck MJ, Bell HS, Ramme RA. The fit beauty

ideal: A healthy alternative to thinness or a wolf in sheep's clothing? Body image. 2018;25:23-30.

106. Anderson M, Jiang J. Teens, social media & Technology 2018. PEW Research Center; 2018.

107. Sabbagh C. Avoid Food Bloggers When Looking for Nutritional Advice. European

Conference on Obesity (ECO) 2019; April 28th - may 1st, 2019. MedScape2019.

108. Tiggemann M, Zaccardo M. 'Strong is the new skinny': A content analysis of# fitspiration images on Instagram. J Health Psychol. 2016:1359105316639436.

109. Boepple L, Thompson JK. A content analytic comparison of fitspiration and thinspiration websites. Int J Eat Disord. 2016;49(1):98-101.

 Pilgrim K, Bohnet-Joschko S. Selling health and happiness how influencers communicate on Instagram about dieting and exercise: mixed methods research. BMC Public Health.
 2019;19(1):1054.

Jong ST, Drummond MJN. Exploring online fitness culture and young females. Lei stud.
 2016;35(6):758-70.

112. Pugmire R, Lyons AC. 'You can tell kind of about the body': young children, health, fitness and fatness. Sport Educ Soc. 2018;23(6):533-46.

113. Wiklund E, Jonsson E, Coe A-B, Wiklund M. 'Strong is the new skinny': navigating fitness hype among teenagers in northern Sweden. Sport Educ Soc. 2017:1-14.

114. Vannucci A, Flannery KM, Ohannessian CM. Social media use and anxiety in emerging adults. J Affect Disord. 2017;207:163-6.

115. Frison E, Eggermont S. Browsing, posting, and liking on Instagram: The reciprocal relationships between different types of Instagram use and adolescents' depressed mood.Cyberpsychol Behav Soc Netw. 2017;20(10):603-9.

116. Marengo D, Longobardi C, Fabris MA, Settanni M. Highly-visual social media and internalizing symptoms in adolescence: The mediating role of body image concerns. Comput Hum Behav. 2018;82:63-9.

117. Santarossa S, Woodruff SJ. #SocialMedia: Exploring the Relationship of Social Networking Sites on Body Image, Self-Esteem, and Eating Disorders. SM+S. 2017;3(2):2056305117704407.

118. Turner PG, Lefevre CE. Instagram use is linked to increased symptoms of orthorexia nervosa. Eat Weight Disord. 2017;22(2):277-84.

119. Craig W, Boniel-Nissim M, King N, Walsh SD, Boer M, Donnelly PD, et al. Social media use and cyber-bullying: a cross-national analysis of young people in 42 countries. J Adolesc Health. 2020;66(6):S100-S8.

120. Landstedt E, Persson S. Bullying, cyberbullying, and mental health in young people. Scand J Public Health. 2014;42(4):393-9.

 Chae J. Explaining Females' Envy Toward Social Media Influencers. Media Psychol. 2018;21(2):246-62.

122. Lee HY, Jamieson JP, Reis HT, Beevers CG, Josephs RA, Mullarkey MC, et al. Getting fewer "Likes" than others on social media elicits emotional distress among victimized adolescents. Child Dev. 2020;91(6):2141-59.

123. Marengo D, Montag C, Sindermann C, Elhai JD, Settanni M. Examining the links between active Facebook use, received likes, self-esteem and happiness: A study using objective social media data. Telemat Inform. 2021;58:101523.

124. Sherman LE, Hernandez LM, Greenfield PM, Dapretto M. What the brain 'Likes': neural correlates of providing feedback on social media. Soc Cogn Affect Neurosci. 2018;13(7):699-707.

125. Marttila E, Koivula A, Räsänen P. Does excessive social media use decrease subjective wellbeing? A longitudinal analysis of the relationship between problematic use, loneliness and life satisfaction. Telemat Inform. 2021;59:101556.

126. Houghton S, Lawrence D, Hunter SC, Rosenberg M, Zadow C, Wood L, et al. Reciprocal Relationships between Trajectories of Depressive Symptoms and Screen Media Use during Adolescence. J Youth Adolesc. 2018;47(11):2453-67.

Scherr S, Toma CL, Schuster B. Depression as a predictor of Facebook surveillance and envy.
 J Media Psychol. 2018.

128. Kircaburun K, Alhabash S, Tosuntaş ŞB, Griffiths MD. Uses and Gratifications of Problematic Social Media Use Among University Students: a Simultaneous Examination of the Big Five of Personality Traits, Social Media Platforms, and Social Media Use Motives. Int J Ment Health Addict. 2020;18(3):525-47.

129. Steinsbekk S, Wichstrøm L, Stenseng F, Nesi J, Hygen BW, Skalická V. The impact of social media use on appearance self-esteem from childhood to adolescence–A 3-wave community study. Comput Hum Behav. 2021;114:106528.

130. Thorisdottir IE, Sigurvinsdottir R, Asgeirsdottir BB, Allegrante JP, Sigfusdottir ID. Active and Passive Social Media Use and Symptoms of Anxiety and Depressed Mood Among Icelandic Adolescents. Cyberpsychol Behav Soc Netw. 2019;22(8):535-42.

131. Baumeister RF. The self. In: Gilbert DT, Fiske ST, Lindzey G, editors. The handbook of social psychology. 1. 4 ed: Oxford University Press; 1998. p. 680-740.

132. von Soest T, Wichstrøm L, Kvalem IL. The development of global and domain-specific selfesteem from age 13 to 31. J Pers Soc Psychol. 2016;110(4):592.

133. Kuster F, Orth U. The long-term stability of self-esteem: Its time-dependent decay and nonzero asymptote. Pers Soc Psychol Bull. 2013;39(5):677-90.

134. Orth U, Robins RW. The development of self-esteem. Curr Dir Psychol Sci. 2014;23(5):381-7.

135. Donnellan MB, Kenny DA, Trzesniewski KH, Lucas RE, Conger RD. Using trait-state models to evaluate the longitudinal consistency of global self-esteem from adolescence to adulthood. J Res Pers. 2012;46(6):634-45.

136. Orth U, Erol RY, Luciano EC. Development of self-esteem from age 4 to 94 years: A metaanalysis of longitudinal studies. Psychol Bull. 2018;144(10):1045.

137. Kuster F, Orth U, Meier LL. High self-esteem prospectively predicts better work conditions and outcomes. Soc Psychol Personal Sci. 2013;4(6):668-75.

 Colmsee I-SO, Hank P, Bošnjak M. Low Self-Esteem as a Risk Factor for Eating Disorders. Z Psychol. 2021.

139. Cruz-Sáez S, Pascual A, Wlodarczyk A, Echeburúa E. The effect of body dissatisfaction on disordered eating: The mediating role of self-esteem and negative affect in male and female adolescents. J Health Psychol. 2020;25(8):1098-108.

140. Linardon J, Anderson C, Messer M, Rodgers RF, Fuller-Tyszkiewicz M. Body image flexibility and its correlates: A meta-analysis. Body image. 2021;37:188-203.

141. Sandoz EK, Wilson KG, Merwin RM, Kate Kellum K. Assessment of body image flexibility: The Body Image-Acceptance and Action Questionnaire. J Contextual Behav Sci. 2013;2(1):39-48.

142. Tylka TL, Wood-Barcalow NL. What is and what is not positive body image? Conceptual foundations and construct definition. Body image. 2015;14:118-29.

143. Wu L, Niu G, Ni X, Shao X, Luo Y. Body image flexibility moderates the association between photo-related activities on WeChat moments and the body dissatisfaction of female adolescents in China. Curr Psychol. 2019.

144. He J, Cai Z, Chen X, Lu T, Fan X. Validation of the Chinese Version of the Body Image Acceptance and Action Questionnaire and the Mediating Role of Body Image Flexibility in the Relationship Between Body Dissatisfaction and Psychological Distress. Behav Ther. 2021;52(3):539-51.

145. Perey I, Koenigstorfer J. Appearance Comparisons and Eating Pathology: A Moderated Serial Mediation Analysis Exploring Body Image Flexibility and Body Appreciation as Mediators and Self-Compassion as Moderator. Body image. 2020;35:255-64.

146. Moore M, Masuda A, Hill ML, Goodnight BL. Body image flexibility moderates the association between disordered eating cognition and disordered eating behavior in a non-clinical sample of women: A cross-sectional investigation. Eat Behav. 2014;15(4):664-9.

147. Webb JB. Body image flexibility contributes to explaining the link between body dissatisfaction and body appreciation in White college-bound females. J Contextual Behav Sci. 2015;4(3):176-83.

148. Eickman L, Betts J, Pollack L, Bozsik F, Beauchamp M, Lundgren J. Randomized controlled trial of REbeL: A peer education program to promote positive body image, healthy eating behavior, and empowerment in teens. Eat Disord. 2018;26(2):127-42.

149. Watson D, Clark LA, Tellegen A. Development and validation of brief measures of positive and negative affect: the PANAS scales. J Pers Soc Psychol. 1988;54(6):1063.

150. Stringer DM. Negative Affect. In: Gellman MD, Turner JR, editors. Encyclopedia of Behavioral Medicine. New York: Springer; 2013. p. 1303-4.

151. Larsen JT, Hershfield H, Stastny BJ, Hester N. On the relationship between positive and negative affect: Their correlation and their co-occurrence. Emotion. 2017;17(2):323.

152. Stice E, Marti CN, Durant S. Risk factors for onset of eating disorders: Evidence of multiple risk pathways from an 8-year prospective study. Behav Res Ther. 2011;49(10):622-7.

153. Heywood S, McCabe MP. Negative affect as a mediator between body dissatisfaction and extreme weight loss and muscle gain behaviors. J Health Psychol. 2006;11(6):833-44.

154. Martín J, Arostegui I, Loroño A, Padierna A, Najera-Zuloaga J, Quintana JM. Anxiety and depressive symptoms are related to core symptoms, general health outcome, and medical comorbidities in eating disorders. Eur Eat Disord Rev. 2019;27(6):603-13.

155. Bodell LP, Pearson CM, Smith KE, Cao L, Crosby RD, Peterson CB, et al. Longitudinal associations between emotion regulation skills, negative affect, and eating disorder symptoms in a clinical sample of individuals with binge eating. Eat Behav. 2019;32:69-73.

156. Song M, Zheng Y, Qi L, Hu FB, Chan AT, Giovannucci EL. Associations between genetic variants associated with body mass index and trajectories of body fatness across the life course: a longitudinal analysis. Int J Epidem. 2017;47(2):506-15.

157. Warrington NM, Wu YY, Pennell CE, Marsh JA, Beilin LJ, Palmer LJ, et al. Modelling BMI trajectories in children for genetic association studies. PloS one. 2013;8(1):e53897.

158. Cortes-Garcia L, Viddal KR, Wichstrøm L, Senra C. Mediating role of depressive symptoms linking insecure attachment and disordered eating in adolescents: A multiwave longitudinal study. Dev Psychopathol. 2020:1-13.

159. Steinsbekk S, Belsky J, Wichstrøm L. Parental feeding and child eating: an investigation of reciprocal effects. Child Dev. 2016;87(5):1538-49.

 Steinsbekk S, Barker ED, Llewellyn C, Fildes A, Wichstrøm L. Emotional Feeding and Emotional Eating: Reciprocal Processes and the Influence of Negative Affectivity. Child Dev. 2018;89(4):1234-46.

161. Mühlig Y, Antel J, Föcker M, Hebebrand J. Are bidirectional associations of obesity and depression already apparent in childhood and adolescence as based on high-quality studies? A systematic review. Obes Rev. 2016;17(3):235-49.

162. Da Silva MA, Singh-Manoux A, Brunner EJ, Kaffashian S, Shipley MJ, Kivimäki M, et al. Bidirectional association between physical activity and symptoms of anxiety and depression: the Whitehall II study. Eur J Epidemiol. 2012;27(7):537-46.

163. Bahrami S, Steen NE, Shadrin A, O'Connell K, Frei O, Bettella F, et al. Shared genetic loci between body mass index and major psychiatric disorders: a genome-wide association study. JAMA psych. 2020;77(5):503-12.

164. Berkowitz SA, Witt AA, Gillberg C, Råstam M, Wentz E, Lowe MR. Childhood body mass index in adolescent-onset anorexia nervosa. Int J Eat Disord. 2016;49(11):1002-9.

165. Yilmaz Z, Gottfredson NC, Zerwas SC, Bulik CM, Micali N. Developmental Premorbid Body Mass Index Trajectories of Adolescents With Eating Disorders in a Longitudinal Population Cohort. J Am Acad Child Adolesc Psychiatry. 2019;58(2):191-9.

166. Calzo JP, Sonneville KR, Haines J, Blood EA, Field AE, Austin SB. The Development of Associations Among Body Mass Index, Body Dissatisfaction, and Weight and Shape Concern in Adolescent Boys and Girls. J Adolesc Health. 2012;51(5):517-23.

167. Puhl RM, Heuer CA. The stigma of obesity: a review and update. Obesity. 2009;17(5):941.

168. Pearl RL. Weight Bias and Stigma: Public Health Implications and Structural Solutions. Issues Policy Rev. 2018;12(1):146-82.

169. Wu YK, Berry DC. Impact of weight stigma on physiological and psychological health outcomes for overweight and obese adults: a systematic review. J Adv Nurs. 2018;74(5):1030-42.

170. Girard M, Rodgers RF, Chabrol H. Prospective predictors of body dissatisfaction, drive for thinness, and muscularity concerns among young women in France: A sociocultural model. Body image. 2018;26:103-10.

171. Rodgers RF, McLean SA, Paxton SJ. Longitudinal relationships among internalization of the media ideal, peer social comparison, and body dissatisfaction: Implications for the tripartite influence model. Dev Psychol. 2015;51(5):706.

172. Gothe NP, Erlenbach E, Engels H-J. Exercise and self-esteem model: Validity in a sample of healthy female adolescents. Curr Psychol. 2021.

173. Campbell A, Hausenblas HA. Effects of exercise interventions on body image: A metaanalysis. J Health Psychol. 2009;14(6):780-93.

174. Mikkelsen K, Stojanovska L, Polenakovic M, Bosevski M, Apostolopoulos V. Exercise and mental health. Maturitas. 2017;106:48-56.

175. Hausenblas HA, Cook BJ, Chittester NI. Can exercise treat eating disorders? Exerc Sport Sci Rev. 2008;36(1):43-7.

176. Bansal Y, Kuhad A. Mitochondrial dysfunction in depression. Curr Neuropharmacol. 2016;14(6):610-8.

177. Szuhany KL, Bugatti M, Otto MW. A meta-analytic review of the effects of exercise on brain-derived neurotrophic factor. J Psychiatr Res. 2015;60:56-64.

 Lloyd BA, Hake HS, Ishiwata T, Farmer CE, Loetz EC, Fleshner M, et al. Exercise increases mTOR signaling in brain regions involved in cognition and emotional behavior. Behav Brain Res. 2017;323:56-67.

179. Takács J. Regular physical activity and mental health. The role of exercise in the prevention of, and intervention in depressive disorders. Psychiatr Hung. 2014;29(4):386-97.

180. Moya NA, Tanner MK, Smith AM, Balolia A, Davis JKP, Bonar K, et al. Acute exercise enhances fear extinction through a mechanism involving central mTOR signaling. Neurobiol Learn Mem. 2020;176:107328.

Cook BJ, Hausenblas HA. The Role of Exercise Dependence for the Relationship between
 Exercise Behavior and Eating Pathology:Mediator or Moderator? J Health Psychol. 2008;13(4):495-502.

182. Homan KJ, Tylka TL. Appearance-based exercise motivation moderates the relationship between exercise frequency and positive body image. Body image. 2014;11(2):101-8.

183. Mathisen TF, Aambø J, Bratland-Sanda S, Sundgot-Borgen C, Svantorp-Tveiten K, Sundgot-Borgen J. Body figure idealization and body appearance pressure in fitness instructors. Front Psychol. 2020;11:3527.

184. Sundgot-Borgen J, Meyer NL, Lohman TG, Ackland TR, Maughan RJ, Stewart AD, et al. How to minimise the health risks to athletes who compete in weight-sensitive sports review and position statement on behalf of the Ad Hoc Research Working Group on Body Composition, Health and Performance, under the auspices of the IOC Medical Commission. Br J Sports Med. 2013;47(16):1012-22.

185. Sundgot-Borgen J. Risk and trigger factors for the development of eating disorders in female elite athletes. Med Sci Sports Exerc. 1994;26(4):414-9.

186. Bratland-Sanda S, Sundgot-Borgen J. Eating disorders in athletes: Overview of prevalence, risk factors and recommendations for prevention and treatment. Eur J Sport Sci. 2013;13(5):499-508.

 Sundgot-Borgen J, Fasting K, Brackenridge C, Torstveit MK, Berglund B. Sexual harassment and eating disorders in female elite athletes - a controlled study. Scand J Med Sci Sports.
 2003;13(5):330-5.

188. Conviser JH, Tierney AS, Nickols R. Assessment of athletes with eating disorders: Essentials for best practice. J Clinic Sport Psych. 2018;12(4):480-94.

189. Bell A, Dorsch KD, McCreary DR, Hovey R. A look at nutritional supplement use in adolescents. J Adolesc Health. 2004;34(6):508-16.

190. Yesalis CE, Bahrke MS. Doping among adolescent athletes. Best Pract Res Clin Endocrin metabol. 2000;14(1):25-35.

191. Yager Z, O'Dea JA. Relationships between body image, nutritional supplement use, and attitudes towards doping in sport among adolescent boys: implications for prevention programs. J Int Soc Sports Nutr. 2014;11:13-.

192. Hildebrandt T, Harty S, Langenbucher JW. Fitness supplements as a gateway substance for anabolic-androgenic steroid use. Psychol Addict Behav. 2012;26(4):955-62.

193. Sandvik MR, Bakken A, Loland S. Anabolic–androgenic steroid use and correlates in Norwegian adolescents. Eur J Sport Sci. 2018;18(6):903-10.

194. O'Dea J, Cinelli RL. Use of drugs to change appearance in girls and female adolescents. Chemically modified bodies. 2016:51-76.

195. Mccabe MP, Ricciardelli LA, Holt K. A longitudinal study to explain strategies to change weight and muscles among normal weight and overweight children. Appetite. 2005;45(3):225-34.
196. Nagata JM, Peebles R, Hill KB, Gorrell S, Carlson JL. Associations between ergogenic

supplement use and eating behaviors among university students. Eat Disord. 2020:1-17.

197. Bergeron MF, Mountjoy M, Armstrong N, Chia M, Côté J, Emery CA, et al. International Olympic Committee consensus statement on youth athletic development. Br J Sports Med. 2015;49(13):843-51.

198. Jagim AR, Stecker RA, Harty PS, Erickson JL, Kerksick CM. Safety of Creatine Supplementation in Active Adolescents and Youth: A Brief Review. Front Nutr. 2018;5(115).

199. Tiwari K. Supplement (mis) use in adolescents. Curr Opin Pediatr. 2020;32(4):471-5.

200. Or F, Kim Y, Simms J, Austin SB. Taking Stock of Dietary Supplements' Harmful Effects on Children, Adolescents, and Young Adults. J Adolesc Health. 2019;65(4):455-61.

201. Walpurgis K, Thomas A, Geyer H, Mareck U, Thevis M. Dietary Supplement and Food Contaminations and Their Implications for Doping Controls. Foods. 2020;9(8).

202. Pope Jr HG, Wood RI, Rogol A, Nyberg F, Bowers L, Bhasin S. Adverse health

consequences of performance-enhancing drugs: an Endocrine Society scientific statement. Endocr Rev. 2014;35(3):341-75.

203. Hoffman JR, Faigenbaum AD, Ratamess NA, Ross R, Kang J, Tenenbaum G. Nutritional supplementation and anabolic steroid use in adolescents. Med Sci Sports Exerc. 2008;40(1):15-24.
204. Backhouse SH, Whitaker L, Petróczi A. Gateway to doping? Supplement use in the context of preferred competitive situations, doping attitude, beliefs, and norms. Scand J Med Sci Sports.
2013;23(2):244-52.

205. Hurst P, Ring C, Kavussanu M. Athletes using ergogenic and medical sport supplements report more favourable attitudes to doping than non-users. J Sci Med Sport. 2020.

206. Yager Z, McLean SA. Muscle building supplement use in Australian adolescent boys: relationships with body image, weight lifting, and sports engagement. BMC Pediatrics.2020;20(1):89.

207. Smolak L, Murnen SK, Thompson JK. Sociocultural influences and muscle building in adolescent boys. Psychol Men Masc. 2005;6(4):227.

208. Eisenberg ME, Wall M, Neumark-Sztainer D. Muscle-enhancing behaviors among adolescent girls and boys. Pediatrics. 2012;130(6):1019-26.

209. Miech R, Johnston L, O'Malley P, Bachman J, Schulenberg J, Patrick M. Monitoring the Future national survey results on drug use, 1975-2019: Secondary school students. University of Michigan, Institute for Social Research; 2020.

210. Le LK, Barendregt JJ, Hay P, Mihalopoulos C. Prevention of eating disorders: A systematic review and meta-analysis. Clin Psychol Rev. 2017;53:46-58.

211. O'Dea JA, Abraham S. Improving the body image, eating attitudes, and behaviors of young male and female adolescents: A new educational approach that focuses on self-esteem. Int J Eat Disord. 2000;28(1):43-57.

212. Dalle Grave R, De Luca L, Campello G. Middle school primary prevention program for eating disorders: A controlled study with a twelve-month follow-up. Eat Disord. 2001;9(4):327-37.

213. Wade TD, Davidson S, O'Dea JA. A preliminary controlled evaluation of a school-based media literacy program and self-esteem program for reducing eating disorder risk factors. Int J Eat Disord. 2003;33(4):371-83.

214. Ghaderi A, Mårtensson M, Schwan H. "Everybody's different": A primary prevention program among fifth grade school children. Eat Disord. 2005;13(3):245-59.

215. Mccabe MP, Ricciardelli LA, Salmon J. Evaluation of a prevention program to address body focus and negative affect among children. J Health Psychol. 2006;11(4):589-98.

216. Wilksch SM, Wade TD. Reduction of shape and weight concern in young adolescents: a 30-month controlled evaluation of a media literacy program. J Am Acad Child Adolesc Psychiatry. 2009;48(6):652-61.

217. Gonzalez M, Penelo E, Gutierrez T, Raich RM. Disordered eating prevention programme in schools: a 30-month follow-up. Eur Eat Disord Rev. 2011;19(4):349-56.

218. Wilksch SM. School-based eating disorder prevention: a pilot effectiveness trial of teacherdelivered M edia S mart. Early Intervention in Psychiatry. 2013;9(1):21-8.

219. Bird EL, Halliwell E, Diedrichs PC, Harcourt D. Happy Being Me in the UK: A controlled evaluation of a school-based body image intervention with pre-adolescent children. Body image. 2013;10(3):326-34.

220. Wilksch SM, Wade TD. Life Smart: A Pilot Study of a School-Based Program to Reduce the Risk of Both Eating Disorders and Obesity in Young Adolescent Girls and Boys. J Pediatr Psychol. 2013;38(9):1021-9.

221. Wilksch SM, Paxton SJ, Byrne SM, Austin SB, McLean SA, Thompson KM, et al. Prevention Across the Spectrum: a randomized controlled trial of three programs to reduce risk factors for both eating disorders and obesity. Psychol Med. 2014;45(9):1811-23.

222. Mora M, Penelo E, Gutierrez T, Espinoza P, Gonzalez ML, Raich RM. Assessment of two school-based programs to prevent universal eating disorders: media literacy and theatre-based methodology in Spanish adolescent boys and girls. Sci W J. 2015;2015:328753.

223. Johnson C, Burke C, Brinkman S, Wade TD. Effectiveness of a school-based mindfulness program for transdiagnostic prevention in young adolescents. Behav Res Ther. 2016;81:1-11.

224. Gumz A, Weigel A, Daubmann A, Wegscheider K, Romer G, Lowe B. Efficacy of a prevention program for eating disorders in schools: a cluster-randomized controlled trial. BMC Psychiatry. 2017;17(1):293.

225. Agam-Bitton R, Abu Ahmad W, Golan M. Girls-only vs. mixed-gender groups in the delivery of a universal wellness programme among adolescents: A cluster-randomized controlled trial. PloS one. 2018;13(6):e0198872.

226. Warschburger P, Zitzmann J. The Efficacy of a Universal School-Based Prevention Program for Eating Disorders among German Adolescents: Results from a Randomized-Controlled Trial. J Youth Adolesc. 2018;47(6):1317-31.

227. Jordana Ovejero O, Espinoza Guzmán P, González González M, Subiza Pérez I, Becerra Castro A, Raich Escursell RM, et al. Universal prevention program of eating, weight and body image problems in adolescents: A 12-month follow-up. Psicothema. 2020.

228. Diedrichs PC, Atkinson MJ, Garbett KM, Leckie G. Evaluating the "Dove Confident Me" Five-Session Body Image Intervention Delivered by Teachers in Schools: A Cluster Randomized Controlled Effectiveness Trial. J Adolesc Health. 2021;68(2):331-41.

229. Garbett KM, Lewis-Smith H, Chaudhry A, Shroff H, Dhillon M, White P, et al. Acceptability and preliminary efficacy of a school-based body image intervention in urban India: A pilot randomised controlled trial. Body image. 2021;37:282-90.

230. Hilbert A, Buerger A, Hartmann AS, Spenner K, Czaja J, Warschburger P. Psychometric evaluation of the eating disorder examination adapted for children. Eur Eat Disord Rev. 2013;21(4):330-9.

231. Fairburn CG, Beglin SJ. Assessment of eating disorders: interview or self-report questionnaire? Int J Eat Disord. 1994;16(4):363-70.

232. Fairburn CG, Beglin SJ. Eating disorder examination questionnaire. Cogn Behav Ther Eat Disord. 2008;309:313.

233. Garner DM, Olmstead MP, Polivy J. Development and validation of a multidimensional eating disorder inventory for anorexia nervosa and bulimia. Int J Eat Disord. 1983;2(2):15-34.

234. Stunkard AJ, Messick S. The three-factor eating questionnaire to measure dietary restraint, disinhibition and hunger. J Psychosom Res. 1985;29(1):71-83.

235. Garner DM, Olmsted MP, Bohr Y, Garfinkel PE. The eating attitudes test: psychometric features and clinical correlates. Psychol Med. 1982;12(4):871-8.

236. Maloney MJ, McGUIRE JB, Daniels SR. Reliability testing of a children's version of the Eating Attitude Test. J American Academy of Child Am Adolescent Psyc. 1988;27(5):541-3.

237. Garner DM, Garfinkel PE. The Eating Attitudes Test: An index of the symptoms of anorexia nervosa. Psychol Med. 1979;9(2):273-9.

238. Morgan JF, Reid F, Lacey JH. The SCOFF questionnaire: assessment of a new screening tool for eating disorders. BMJ. 1999;319(7223):1467-8.

239. Strien T, Frijters J, Bergers GP, Defares P. The Dutch Eating Behavior Questionnaire(DEBQ) for assessment of restrained, emotional, and external eating behavior. Int J Geo Inf Sci.1986.

240. Killen JD, Taylor CB, Hammer LD, Litt I, Wilson DM, Rich T, et al. An attempt to modify unhealthful eating attitudes and weight regulation practices of young adolescent girls. Int J Eat Disord. 1993;13(4):369-84.

241. Stunkard AJ, Coll M, Lundquist S, Meyers A. Obesity and eating style. Arch Gen Psychiatry. 1980;37(10):1127-9.

242. O'Dea JA, Abraham S, Heard R. Food habits, body image and weight control practices of young male and female adolescents. Aust J Nutr Dietics. 1996.

243. Reas DL, Whisenhunt BL, Netemeyer R, Williamson DA. Development of the body checking questionnaire: A self-report measure of body checking behaviors. Int J Eat Disord. 2002;31(3):324-33.

244. Ricciardelli LA, McCabe MP, Holt KE, Finemore J. A biopsychosocial model for understanding body image and body change strategies among children. J Appie Developmental Psyc.
2003;24(4):475-95. 245. Mendelson BK, Mendelson MJ, White DR. Body-esteem scale for adolescents and adults. J Pers Assess. 2001;76(1):90-106.

246. Durkin SJ, Paxton SJ. Predictors of vulnerability to reduced body image satisfaction and psychological wellbeing in response to exposure to idealized female media images in adolescent girls. J Psychosom Res. 2002;53(5):995-1005.

247. Thompson JK, van den Berg P, Roehrig M, Guarda AS, Heinberg LJ. The sociocultural attitudes towards appearance scale-3 (SATAQ-3): development and validation. Int J Eat Disord. 2004;35(3):293-304.

248. Cusumano DL, Thompson JK. Body image and body shape ideals in magazines: exposure, awareness, and internalization. Sex Roles. 1997;37(9):701-21.

249. Toro J, Castro J, Gila A, Pombo C. Assessment of sociocultural influences on the body shape model in adolescent males with anorexia nervosa. Eur Eat Disord Rev. 2005;13:351-9.

250. Toro J, Salamero M, Martinez E. Assessment of sociocultural influences on the aesthetic body shape model in anorexia nervosa. Acta Psychiatr Scand. 1994;89(3):147-51.

251. Beck J. Manual for the beck youth inventories. San Antonio, TX: Harcourt Assessment; 2005.

252. Harter S. The perceived competence scale for children. Child Dev. 1982:87-97.

253. Rosenberg M. Society and the adolescent self-image. Princeton, NJ: Princeton University Press; 1965.

254. Robins RW, Hendin HM, Trzesniewski KH. Measuring global self-esteem: Construct validation of a single-item measure and the Rosenberg Self-Esteem Scale. Pers Soc Psychol Bull. 2001;27(2):151-61.

255. Beck AT, Ward CH, Mendelson M, Mock J, Erbaugh J. An inventory for measuring depression. Arch Gen Psychiatry. 1961;4(6):561-71.

256. Kroenke K, Spitzer RL, Williams JBW. The PHQ-9. J Gen Intern Med. 2001;16(9):606-13.

257. Spitzer RL, Kroenke K, Williams JB, Löwe B. A brief measure for assessing generalized anxiety disorder: the GAD-7. Arch Intern Med. 2006;166(10):1092-7.

258. Kovacs M, Preiss M. CDI. Children's Depression Inventory New York: Multi-Health Systems. 1992.

259. Joiner Jr TE, Catanzaro SJ, Laurent J. Tripartite structure of positive and negative affect, depression, and anxiety in child and adolescent psychiatric inpatients. J Abnorm Psychol. 1996;105(3):401.

260. Lovibond PF, Lovibond SH. The structure of negative emotional states: Comparison of the Depression Anxiety Stress Scales (DASS) with the Beck Depression and Anxiety Inventories. Behav Res Ther. 1995;33(3):335-43.

261. Spielberger CD, Gorsuch RL, Lushene RE, Lushene RE. STAI manual for the State-Trait Anxiety Inventory ("self-evaluation questionnaire"). Palo Alto [Calif.]: Consulting Psychologists Press; 1970.

262. March JS, Sullivan K, Parker J. Test–retest reliability of the multidimensional anxiety scale for children. J Anxet Anxiety Dis. 1999;13(4):349-58.

263. Fernández-Berrocal P, Extremera N, Ramos N. Validity and reliability of the Spanish modified version of the Trait Meta-Mood Scale. Psychol Rep. 2004;94(3):751-5.

264. Wade TD, Wilksch SM, Paxton SJ, Byrne SM, Austin SB. Do universal media literacy programs have an effect on weight and shape concern by influencing media internalization? Int J Eat Disord. 2017;50(7):731-8.

265. Yager Z, McLean SA, Li X. Body image outcomes in a replication of the ATLAS program in Australia. Psychol Men Masculinities. 2019;20(3):418.

266. Sagoe D, Holden G, Rise ENK, Torgersen T, Paulsen G, Krosshaug T, et al. Doping prevention through anti-doping education and practical strength training: The Hercules program. perf Enh health. 2016;5(1):24-30.

267. Elliot DL, Goldberg L, Moe EL, DeFrancesco CA, Durham MB, Hix-Small H. Preventing Substance Use and Disordered Eating: Initial Outcomes of the ATHENA (Athletes Targeting Healthy Exercise and Nutrition Alternatives) Program. Arch Pediatr Adolesc Med. 2004;158(11):1043-9.

268. Elliot DL, Goldberg L, Moe EL, DeFrancesco CA, Durham MB, McGinnis W, et al. Longterm outcomes of the ATHENA (Athletes Targeting Healthy Exercise & Nutrition Alternatives) program for female high school athletes. J Alcho Drug Edu. 2008;52(2):73.

269. Ranby KW, Aiken LS, Mackinnon DP, Elliot DL, Moe EL, McGinnis W, et al. A mediation analysis of the ATHENA intervention for female athletes: prevention of athletic-enhancing substance use and unhealthy weight loss behaviors. J Pediatr Psychol. 2009;34(10):1069-83.

270. Doley JR, McLean SA, Griffiths S, Yager Z. Designing body image and eating disorder prevention programs for boys and men: Theoretical, practical, and logistical considerations from boys, parents, teachers, and experts. Psychol Men Masculinities. 2021;22(1):124.

271. Tylka TL, Piran N. Focusing on the positive: An introduction to the volume. Handbook of positive body image and embodiment. 2019:1-8.

272. Sundgot-Borgen C, Bratland-Sanda S, Engen KME, Pettersen G, Friborg O, Torstveit MK, et al. The Norwegian healthy body image programme: study protocol for a randomized controlled school-based intervention to promote positive body image and prevent disordered eating among Norwegian high school students. BMC Psychology. 2018;6(1):8.

273. Hausenblas HA, Fallon EA. Exercise and body image: A meta-analysis. Psychol Health.2006;21(1):33-47.

274. Lantolf JP. Introducing sociocultural theory. Lantolf JP, editor. Oxford: Oxford University Press; 2000. 1-26 p.

275. Vygotsky LS. Mind in society: The development of higher psychological processes: Harvard university press; 1980.

276. Piran N, Teal TL. The developmental theory of embodiment. . In: McVey G, Piran N,

Ferguson HB, editors. Preventing eating-related and weight related disorders: collaborative research, advocacy, and policy change. Waterloo: Wilfred Laurier Press; 2012. p. 171–99.

277. Antonovsky A. A somewhat personal odyssey in studying the stress process. stress Med. 1990;6(2):71-80.

278. Piran N. Journeys of embodiment at the intersection of body and culture: The developmental theory of embodiment. Academic Press; 2017. p. 1-40.

279. Piran N. New possibilities in the prevention of eating disorders: The introduction of positive body image measures. Body image. 2015;14:146-57.

280. Graeff TR. Response Bias. In: Kempf-Leonard K, editor. Encyclopedia of Social Measurement. New York: Elsevier; 2005. p. 411-8.

281. Friborg O, Reas DL, Rosenvinge JH, Ro O. Core pathology of eating disorders as measured by the Eating Disorder Examination Questionnaire (EDE-Q): the predictive role of a nested general (g) and primary factors. Int J Methods Psychiatr Res. 2013;22(3):195-203.

282. Rø Ø, Reas DL, Stedal K. Eating disorder examination questionnaire (EDE-Q) in Norwegian adults: Discrimination between female controls and eating disorder patients. Eur Eat Disord Rev. 2015;23(5):408-12.

283. Kleppang AL, Hagquist C. The psychometric properties of the Hopkins Symptom Checklist-10: a Rasch analysis based on adolescent data from Norway. Fam Pract. 2016;33(6):740-5.

284. Smolak L, Murnen SK. Drive for leanness: Assessment and relationship to gender, gender role and objectification. Body image. 2008;5(3):251-60.

285. Sundgot-Borgen J, Meyer NL, Lohman TG, Ackland TR, Maughan RJ, Stewart AD, et al. How to minimise the health risks to athletes who compete in weight-sensitive sports review and position statement on behalf of the Ad Hoc Research Working Group on Body Composition, Health and Performance, under the auspices of the IOC Medical Commission. British journal of sports medicine. 2013;47(16):1012-22.

Kim JH. Multicollinearity and misleading statistical results. Korean J Anesthesiol. 2019;72(6):558-69.

287. Morley S, Dowzer CN. Manual for the Leeds Reliable Change Indicator: Simple Excel(tm) applications for the analysis of individual patient and group data. V3.1 - with graph ed. Leeds, UK. : University of Leeds; 2014.

288. Reas DL, Øverås M, Rø Ø. Norms for the Eating Disorder Examination Questionnaire (EDE-Q) among high school and university men. Eat Disord. 2012;20(5):437-43.

289. Dahlgren CL, Stedal K, Rø Ø. Eating Disorder Examination Questionnaire (EDE-Q) and Clinical Impairment Assessment (CIA): clinical norms and functional impairment in male and female adults with eating disorders. Nord J Psychiatry. 2017;71(4):256-61.

290. Rø Ø, Reas DL, Lask B. Norms for the Eating Disorder Examination Questionnaire among female university students in Norway. Nord J Psychiatry. 2010;64(6):428-32.

291. Muthén LK, Muthén BO. Mplus: Statistical Analysis with Latent Variables: User's Guide. 8 ed. Los Angeles, CA2017.

292. Vickers AJ, Altman DG. Analysing controlled trials with baseline and follow up measurements. BMJ (Clinical research ed). 2001;323(7321):1123-4.

293. Marsh HW. Application of confirmatory factor analysis and structural equation modeling in sport and exercise psychology. In: Tenenbaum G, Eklund RC, editors. Handbook of sport psychology. New York: John Wiley & Sons, Inc; 2007. p. 774–98.

294. Enders CK. Applied missing data analysis: Guilford press; 2010.

295. Preacher KJ, Hayes AF. Asymptotic and resampling strategies for assessing and comparing indirect effects in multiple mediator models. Behav Res Methods. 2008;40(3):879-91.

296. Hayes AF, Rockwood NJ. Regression-based statistical mediation and moderation analysis in clinical research: Observations, recommendations, and implementation. Behav Res Ther. 2017;98:39-57.

297. Nagata JM, Ganson KT, Griffiths S, Mitchison D, Garber AK, Vittinghoff E, et al. Prevalence and correlates of muscle-enhancing behaviors among adolescents and young adults in the United States. Int J Adolesc Med Health. 2020.

298. Pope HG, Jr., Wood RI, Rogol A, Nyberg F, Bowers L, Bhasin S. Adverse Health Consequences of Performance-Enhancing Drugs: An Endocrine Society Scientific Statement. Endocr Rev. 2014;35(3):341-75.

299. Stephen EM, Rose JS, Kenney L, Rosselli-Navarra F, Weissman RS. Prevalence and correlates of unhealthy weight control behaviors: findings from the national longitudinal study of adolescent health. J Eating Eating Disord. 2014;2(1):16.

300. Gritz ER, Crane LA. Use of diet pills and amphetamines to lose weight among smoking and nonsmoking high school seniors. Health comm. 1991;10(5):330.

301. Serdula MK, Collins ME, Williamson DF, Anda RF, Pamuk E, Byers TE. Weight Control Practices of U.S. Adolescents and Adults. Ann Intern Med. 1993;119(7_Part_2):667-71.

302. Neumark-Sztainer D, Wall M, Eisenberg ME, Story M, Hannan PJ. Overweight status and weight control behaviors in adolescents: Longitudinal and secular trends from 1999 to 2004. Prev Med. 2006;43(1):52-9.

303. Boutelle K, Neumark-Sztainer D, Story M, Resnick M. Weight Control Behaviors Among Obese, Overweight, and Nonoverweight Adolescents. J Pediatr Psychol. 2002;27(6):531-40.

304. Chao YM, Pisetsky EM, Dierker LC, Dohm F-A, Rosselli F, May AM, et al. Ethnic differences in weight control practices among U.S. adolescents from 1995 to 2005. Int J Eat Disord. 2008;41(2):124-33.

305. Ricciardelli LA, McCabe MP, Williams RJ, Thompson JK. The role of ethnicity and culture in body image and disordered eating among males. Clinical psychology review. 2007;27(5):582-606.
306. White EK, Mooney J, Warren CS. Ethnicity, eating pathology, drive for muscularity, and muscle dysmorphia in college men: a descriptive study. Eat Disord. 2019;27(2):137-51.

307. Khosravi S. Displaced masculinity: gender and ethnicity among Iranian men in Sweden. Iran Stud. 2009;42(4):591-609.

308. Warren CS, Gleaves DH, Rakhkovskaya LM. Score reliability and factor similarity of the Sociocultural Attitudes Towards Appearance Questionnaire-3 (SATAQ-3) among four ethnic groups. J Eatng Eating Disord. 2013;1(1):14.

309. Ball K, Kenardy J. Body weight, body image, and eating behaviours: Relationships with ethnicity and acculturation in a community sample of young Australian women. Eat Behav. 2002;3(3):205-16.

310. Börjesson A, Gårevik N, Dahl M-L, Rane A, Ekström L. Recruitment to doping and helpseeking behavior of eight female AAS users. Subst Abuse Treat Prev Policy. 2016;11(1):11.

311. Havnes IA, Jørstad ML, Innerdal I, Bjørnebekk A. Anabolic-androgenic steroid use among women – A qualitative study on experiences of masculinizing, gonadal and sexual effects. Int J Drug Pol. 2021;95:102876.

312. Erdağ D, Tosun Ö, Yavuz HU. The Use of Dietary Supplements Among Public High School Students in North Cyprus. Cypr J Med Sci. 2020;5(2):157-62.

313. Ruano J, Teixeira VH. Prevalence of dietary supplement use by gym members in Portugal and associated factors. J Int Soc Sports Nutr. 2020;17(1):11.

314. Jovanov P, Đorđić V, Obradović B, Barak O, Pezo L, Marić A, et al. Prevalence, knowledge and attitudes towards using sports supplements among young athletes. J Int Soc Sports Nutr. 2019;16(1):27.

315. Knapik JJ, Steelman RA, Hoedebecke SS, Austin KG, Farina EK, Lieberman HR. Prevalence of Dietary Supplement Use by Athletes: Systematic Review and Meta-Analysis. Sports Med. 2016;46(1):103-23.

316. Cohen PA, Maller G, DeSouza R, Neal-Kababick J. Presence of banned drugs in dietary supplements following FDA recalls. JAMA. 2014;312(16):1691-3.

317. Stice E, Shaw H, Marti CN. A meta-analytic review of eating disorder prevention programs: Encouraging findings. Annu Rev Clin Psychol. 2007;3:207-31.

318. Flay BR, Biglan A, Boruch RF, Castro FG, Gottfredson D, Kellam S, et al. Standards of Evidence: Criteria for Efficacy, Effectiveness and Dissemination. Prev Sci. 2005;6(3):151-75.

319. Kusina JR, Exline JJ. Beyond body image: A systematic review of classroom-based

interventions targeting body image of adolescents. Adolesc Res Rev. 2019;4(3):293-311.

320. McCabe MP, Ricciardelli LA, Finemore J. The role of puberty, media and popularity with peers on strategies to increase weight, decrease weight and increase muscle tone among adolescent boys and girls. J Psychosom Res. 2002;52(3):145-53.

321. Webb JB, Wood-Barcalow NL, Tylka TL. Assessing positive body image: Contemporary approaches and future directions. Body image. 2015;14:130-45.

322. Stice E, Presnell K, Gau J, Shaw H. Testing mediators of intervention effects in randomized controlled trials: An evaluation of two eating disorder prevention programs. J Consult Clin Psychol. 2007;75(1):20-32.

323. Seidel A, Presnell K, Rosenfield D. Mediators in the dissonance eating disorder prevention program. Behav Res Ther. 2009;47(8):645-53.

324. Stice E, Marti CN, Rohde P, Shaw H. Testing mediators hypothesized to account for the effects of a dissonance-based eating disorder prevention program over longer term follow-up. J Consult Clin Psychol. 2011;79(3):398.

325. Zhu S, Sagherian K, Wang Y, Nahm E-S, Friedmann E. Longitudinal Moderated Mediation Analysis in Parallel Process Latent Growth Curve Modeling in Intervention Studies. Nurs Res. 2021;70(3):184-92.

326. Holland PW. Causal inference, path analysis and recursive structural equations models. ETS Res Rep Ser. 1988;1988(1):i-50.

327. de Boer MR, Waterlander WE, Kuijper LDJ, Steenhuis IHM, Twisk JWR. Testing for baseline differences in randomized controlled trials: an unhealthy research behavior that is hard to eradicate. Int J Behav Nutr Phys Act. 2015;12(1):4.

328. Nelson SC, Kling J, Wängqvist M, Frisén A, Syed M. Identity and the body: Trajectories of body esteem from adolescence to emerging adulthood. Dev Psychol. 2018;54(6):1159.

329. Boden JM, Fergusson DM, Horwood LJ. Does adolescent self-esteem predict later life outcomes? A test of the causal role of self-esteem. Dev Psychopathol. 2008;20(1):319-39.

330. Gurung UN, Sampath H, Soohinda G, Dutta S. Self-esteem as a protective factor against adolescent psychopathology in the face of stressful life events. J Indian Assoc Child Adolesc Ment Health. 2019;15(2).

331. Coffey JK, Warren MT. Comparing adolescent positive affect and self-esteem as precursors to adult self-esteem and life satisfaction. Motiv Emot. 2020:1-12.

332. Kivimäki M, Batty GD, Pentti J, Shipley MJ, Sipilä PN, Nyberg ST, et al. Association between socioeconomic status and the development of mental and physical health conditions in adulthood: a multi-cohort study. lancet Pub Health. 2020;5(3):e140-e9.

333. Ong CW, Barney JL, Barrett TS, Lee EB, Levin ME, Twohig MP. The role of psychological inflexibility and self-compassion in acceptance and commitment therapy for clinical perfectionism. J Contextual Behav Sci. 2019;13:7-16.

334. Marshall E-J, Brockman RN. The Relationships Between Psychological Flexibility, Self-Compassion, and Emotional Well-Being. J Cogn Psychother. 2016(1):60-72.

335. Giedd JN, Clasen LS, Lenroot R, Greenstein D, Wallace GL, Ordaz S, et al. Puberty-related influences on brain development. Mol Cell Endocrinol. 2006;254-255:154-62.

 Lenroot RK, Giedd JN. Sex differences in the adolescent brain. Brain Cogn. 2010;72(1):46-55.

337. Gurian M, Stevens K. How the brain learns: inherent differences between boys and girsl. In: Gurian M, Stevens K, editors. Boys and girls learn differently! A guide for eachers and parents. 10. Neq York: John Wiley & Sons; 2010. p. 15-43.

338. Hargreaves DA, Tiggemann M. 'Body Image is for Girls': A Qualitative Study of Boys' Body Image. J Health Psychol. 2006;11(4):567-76.

339. Oransky M, Marecek J. "I'm Not Going to Be a Girl" Masculinity and Emotions in Boys'Friendships and Peer Groups. Journal of Adolescent Research - J ADOLESCENT RES.2009;24:218-41.

340. Helfert S, Warschburger P. A prospective study on the impact of peer and parental pressure on body dissatisfaction in adolescent girls and boys. Body image. 2011;8(2):101-9.

341. Holland G, Tiggemann M. "Strong beats skinny every time": Disordered eating and compulsive exercise in women who post fitspiration on Instagram. Int J Eat Disord. 2017;50(1):76-9.
342. Barnett AG, van der Pols JC, Dobson AJ. Regression to the mean: what it is and how to deal

with it. Int J Epidem. 2004;34(1):215-20.

343. Bell ML, Rabe BA. The mixed model for repeated measures for cluster randomized trials: a simulation study investigating bias and type I error with missing continuous data. Trials. 2020;21(1):148.

344. Schaefer LM, Smith KE, Leonard R, Wetterneck C, Smith B, Farrell N, et al. Identifying a male clinical cutoff on the Eating Disorder Examination-Questionnaire (EDE-Q). Int J Eat Disord. 2018;51(12):1357-60.

345. Griffiths S, Murray SB, Touyz S. Disordered eating and the muscular ideal. J Eatng Eating Disord. 2013;1(1):15.

346. Mond J, Hall A, Bentley C, Harrison C, Gratwick-Sarll K, Lewis V. Eating-disordered behavior in adolescent boys: eating disorder examination questionnaire norms. Int J Eat Disord. 2014;47(4):335-41.

347. Murray SB, Rieger E, Hildebrandt T, Karlov L, Russell J, Boon E, et al. A comparison of eating, exercise, shape, and weight related symptomatology in males with muscle dysmorphia and anorexia nervosa. Body image. 2012;9(2):193-200.

348. Øverås M, Rø Ø. Norms for the Eating Disorder Examination Questionnaire (EDE-Q) Among High School and University Men AU - Reas, Deborah L. Eating Disorders. 2012;20(5):437-43.

349. Murray SB, Nagata JM, Griffiths S, Calzo JP, Brown TA, Mitchison D, et al. The enigma of male eating disorders: A critical review and synthesis. Clin Psychol Rev. 2017;57:1-11.

350. Donovan HS, Kwekkeboom KL, Rosenzweig MQ, Ward SE. Nonspecific Effects in Psychoeducational Intervention Research. West J Nurs Res. 2009;31(8):983-98.

351. Yager Z, Diedrichs PC, Ricciardelli LA, Halliwell E. What works in secondary schools? A systematic review of classroom-based body image programs. Body image. 2013;10(3):271-81.

352. Fincham JE. Response rates and responsiveness for surveys, standards, and the Journal. Am J Pharm Educ. 2008;72(2):43-.

353. Martinsen M, Bahr R, Børresen R, Holme I, Pensgaard AM, Sundgot-Borgen J. Preventing eating disorders among young elite athletes: a randomized controlled trial. Med Sci Sports Exerc. 2014;46(3):435-47.

354. Franko DL, Cousineau TM, Rodgers RF, Roehrig JP. BodiMojo: effective Internet-based promotion of positive body image in adolescent girls. Body image. 2013;10(4):481-8.

355. Huppert FA. A New Approach to Reducing Disorder and Improving Well-Being. Perspect Psychol Sci. 2009;4(1):108-11.

356. Glasgow RE, Vogt TM, Boles SM. Evaluating the public health impact of health promotion interventions: the RE-AIM framework. Am J Public Health. 1999;89(9):1322-7.

357. Belcher BR, Zink J, Azad A, Campbell CE, Chakravartti SP, Herting MM. The Roles of Physical Activity, Exercise, and Fitness in Promoting Resilience During Adolescence: Effects on Mental Well-Being and Brain Development. Biological Psychiatry: Cognitive Neuroscience and Neuroimaging. 2021;6(2):225-37.

Papers and appendices

Paper I







Protein, Creatine, and Dieting Supplements Among Adolescents: Use and Associations With Eating Disorder Risk Factors, Exercise-, and Sports Participation, and Immigrant Status

Kethe Marie Engen Svantorp-Tveiten ¹*, Oddgeir Friborg², Monica Klungland Torstveit³, Therese Fostervold Mathisen⁴, Christine Sundgot-Borgen ^{1†}, Jan Harald Rosenvinge²,

Solfrid Bratland-Sanda⁵, Gunn Pettersen⁶ and Jorunn Sundgot-Borgen¹

¹ Department of Sports Medicine, The Norwegian School of Sport Sciences, Oslo, Norway, ² Department of Psychology, UIT -The Arctic University of Norway, Tromsø, Norway, ³ Department of Sport Science and Physical Education, University of Agder, Kristiansand, Norway, ⁴ Health and laboratory science, Department of Nursing, Østfold University College, Halden, Norway, ⁵ Department of Sports, Physical Education and Outdoor Studies, University of South-Eastern Norway, Kongsberg, Norway, ⁶ Department of Health and Care Sciences, UIT - The Arctic University of Norway, Tromsø, Norway

OPEN ACCESS

Edited by:

Floris Wardenaar, Arizona State University, United States

Reviewed by:

Daan Hoogervorst, HAN University of Applied Sciences, Netherlands Lawrence L. Spriet, University of Guelph, Canada

*Correspondence: Kethe Marie Engen Svantorp-Tveiten kmengen@nih.no

[†]Present address:

Christine Sundgot-Borgen, Regional Department for Eating Disorders, Oslo University Hospital, Oslo, Norway

Specialty section:

This article was submitted to Sport and Exercise Nutrition, a section of the journal Frontiers in Sports and Active Living

Received: 18 June 2021 Accepted: 13 September 2021 Published: 13 October 2021

Citation:

Svantorp-Tveiten KME, Friborg O, Torstveit MK, Mathisen TF, Sundgot-Borgen C, Rosenvinge JH, Bratland-Sanda S, Pettersen G and Sundgot-Borgen J (2021) Protein, Creatine, and Dieting Supplements Among Adolescents: Use and Associations With Eating Disorder Risk Factors, Exercise-, and Sports Participation, and Immigrant Status. Front. Sports Act. Living 3:727372. doi: 10.3389/fspor.2021.727372 **Objective:** This study aimed to estimate the number of weekly users of protein, creatine, and dieting supplements and to explore whether weekly use was related to eating disorder (ED) risk factors, exercise, sports participation, and immigrant status.

Methods: In total, 629 and 1,060 high school boys and girls, respectively, self-reported weekly frequency of protein, creatine, and dieting supplement use, and weight and shape concerns, appearance internalization and pressure, self-esteem, mental distress, physical activity level, exercise context, and the type and weekly frequency of sport played. Multiple hierarchical regression analyses were performed to investigate explanatory factors for supplement use.

Results: More boys than girls used protein and creatine supplements. Immigrant boys had more frequent use of all supplements than non-immigrant boys, and immigrant girls used creatine supplements more frequently than non-immigrant girls. In total, 23–40 and 5–6% of the variation in the weekly frequency of supplement use in boys and girls, respectively, was explained by immigrant status, ED risk factors, and exercise and sports participation. More frequent use of protein, creatine and dieting supplements in boys was significantly explained by more weight and shape concerns, fitness center exercise, and weight-sensitive sports participation. Depending on the type of supplement, more frequent use of supplements in girls was significantly explained by lower self-esteem, more engagement in weight-sensitive sports, and less engagement in general sport and exercise activities.

1

Conclusion: Weekly supplement use was common and more frequent among boys than girls. The weekly use of protein, creatine, and dieting supplements was related to ED risk factors, exercise and sports participation, and immigrant status in boys but not in girls.

Keywords: dietary supplement, body image (MeSH), exercise (MeSH), mental health (MeSH), sport (MeSH), eating disorder, immigrant status, adolescent (MeSH)

INTRODUCTION

The sports supplement industry has grown rapidly during the past decade (Marqual IT Solutions Pvt., Ltd. Research and Markets, 2019). Sports supplements represent a large group of dietary supplements used by most adult and adolescent high-performance athletes, and they may have an indirect or direct and assumed or documented effect on sports performance (Knapik et al., 2016). Among the most commonly used sports supplements in the general adolescent population are protein, creatine, and dieting supplements, such as fat burners and appetite suppressants (Eisenberg et al., 2012; Tiwari, 2020), and are used to achieve a more muscular and lean appearance (Knapik et al., 2016).

The long-term health effects of protein and creatine supplements are not well-known (Pope et al., 2014). Even if properly administered use of non-contaminated creatine or protein supplements in experimental studies has not been linked to health risks in adults (Jagim et al., 2018), research suggests that use in a natural setting is related to several negative health outcomes in adolescents (Or et al., 2019; Tiwari, 2020); this is partially related to a high proportion of contaminated products (Walpurgis et al., 2020), leading to severe and unintended health consequences (Hoffman et al., 2008; Pope et al., 2014). In addition, the use of protein and creatine supplements may also act as a gateway to future steroid use (Backhouse et al., 2013; Hurst et al., 2020). Consequently, adolescents should not use supplements to enhance performance or appearance (Bergeron et al., 2015).

Previous studies involving older adolescents in the general population found that up to 50% of boys (Hoffman et al., 2008; Eisenberg et al., 2012; Yager and McLean, 2020) and 20% of girls (Eisenberg et al., 2012) had ever used or used protein supplements during the past year. Meanwhile, the estimated overall proportion of general adolescents currently or previously using creatine supplements varies from 0.6 to 22.2% in boys and 0.6 to 3% in girls (Hoffman et al., 2008; Jagim et al., 2018; Miech et al., 2020; Yager and McLean, 2020). A recent study also found the 30-day prevalence of diet pill use in late adolescent boys and girls to be 1.5 and 1.7%, respectively (Miech et al., 2020).

Several factors predict the use of protein and creatine supplements; among these is gender (Eisenberg et al., 2012). Ethnicity is suggested as another factor possibly explaining supplement use as a means of changing appearance (Eisenberg et al., 2012; Yager and McLean, 2020). Males of non-white ethnicities may experience more drive for muscularity (Swami, 2016) and body dissatisfaction and engage in more extreme body change strategies (Ricciardelli et al., 2007), while girls of some non-white ethnicities may experience less body dissatisfaction than white ethnicities (Kimber et al., 2015). In addition, boys of Asian ethnicity are found to use more "muscle enhancing" supplements than non-Asians (Eisenberg et al., 2012). However, existing findings are conflicting and inconclusive (Eisenberg et al., 2012; Kimber et al., 2015; Yager and McLean, 2020). Therefore, investigating immigrant status relative to supplement use, as opposed to ethnicity, may contribute further to the understanding of supplement use in adolescents. The experiences of first or second-generation immigrants could also potentially differ from those of later-generation immigrants (Forbes, 2010; Swami, 2016). This may partially be explained by how sociocultural characteristics fade over time with integration and how integrated individuals perceive themselves as more powerful and with less stress related to identity and masculinity (Liu and Concepcion, 2010). Other factors which may explain protein, creatine, and dieting supplement use are exercise and sports participation. Previous studies have examined the association between protein supplement use and sports participation, finding that a greater number of sports played (Yager and McLean, 2020), but not participating in a sports club in general (Eisenberg et al., 2012), was associated with protein supplement use. Furthermore, the association between supplement use and participation in weight training is conflicting (Yager and O'Dea, 2014; Yager and McLean, 2020). The role of exercise context and frequency of playing different types of sports in relation to protein, creatine, and dieting supplement use has not been investigated to date in the general adolescent population. Different sports and exercise contexts may be perceived as objectifying appearance (Sundgot-Borgen et al., 2021) and place a greater emphasis on muscularity and strength, which may lead to the use of supplements advertised as being muscularity and performanceenhancing (Sandvik et al., 2018).

Most studies investigating supplement use in adolescents have observed athletes, and less knowledge exists regarding such use in the general adolescent population, especially in girls. Previous studies have found that body image, selfesteem, and internalization of appearance ideals are associated with muscle-building behaviors in general, where supplement use is incorporated (Smolak et al., 2005; Smolak and Stein, 2010; Rodgers et al., 2020). However, only two studies have investigated the association between body image, exercise or sports participation, and protein supplement use in regular adolescents (Yager and O'Dea, 2014; Yager and McLean, 2020), finding that use is explained by body dissatisfaction (Yager and O'Dea, 2014), muscularity beliefs, number of sports activities,

and weight training (Yager and McLean, 2020). None of these studies included girls; however, one older study including both girls and boys found that supplement use in general was associated with body image and appearance idealization but not exercise and sports participation (Field et al., 2005). Furthermore, the inclusion of measures of a wider range of exercise and sports characteristics, such as physical activity level, exercise contexts, multiple types of sport activities, and the frequency of sports participation (Yager and McLean, 2020), have been requested. Creatine is considered one of the most potent legal sports supplements on the market, with a documented effect on high-intensity and short-duration physical performance (Hall and Trojian, 2013). Therefore, its use could be solely explained by exercise and sports participation and the desire for enhanced performance. No studies have investigated explanatory factors for creatine supplementation in general adolescents. However, recent studies including adults found that ergogenic supplement use (such as creatine) was explained by eating disorder (ED) cognitions and behaviors in both males and females (Nagata et al., 2020a); moreover, users had more positive attitudes toward doping (Hurst et al., 2019). As such, knowledge of whether and how creatine supplement use is associated with ED risk factors and exercise behaviors in adolescents is warranted.

The association between dieting supplement use and psychological factors is known in girls (Wang et al., 2014), yet knowledge on this matter in adolescent boys is sparse. Although several high-quality studies have reported on the annual or lifetime prevalence of protein, creatine, and dieting supplement use, no studies in the past decade have reported the proportion of adolescents using these supplements weekly or more often, this information is important for several reasons. More frequent users may differ from occasional users since they may be more driven toward enhancing performance and appearance. The sports supplement industry is growing, yet knowledge about the "severity" of use in adolescents is limited. Hence, knowledge regarding whether more frequent use is associated with more unfavorable outcomes is unknown. Such knowledge may indicate whether preventive efforts should be aimed at frequent users or users in general.

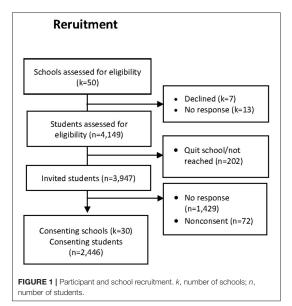
Therefore, this study aimed (1) to estimate the proportion of late adolescent boys and girls using protein, creatine, and dieting supplements weekly and (2) to investigate whether ED risk factors, exercise and sports participation, and immigrant status explain the variance in the weekly frequency of protein, creatine, and dieting supplement use.

MATERIALS AND METHODS

Recruitment

The current cross-sectional study included baseline assessments from an intervention study (Sundgot-Borgen et al., 2018) aiming to promote a positive body image and to reduce the risk of ED development (The healthy body image program; HBI) in 16–18-year-old high school adolescents. In the fall of 2016, all public and private high schools in the Oslo and Akershus counties were asked to participate in the study. The request, together with the study information, was presented to the school





principals and administrators. Of the 50 eligible schools, 30 agreed to participate. A meeting was arranged at each school, and all students were thoroughly informed of the study aims and the implications of participation. The students subsequently received information and informed consent letters together with the questionnaires. **Figure 1** shows the school and participant flow. Of the 3,947 invited students, 2,446 gave their consent to participate in the study. In total, 757 students did not answer questions about supplement use, resulting in 1,689 students being included in the cross-sectional analyses.

Measures

Demographics and Body Mass Index

Participant age (years), body weight (kg), body height (cm), and immigrant status were assessed by self-report. Immigrant status was assessed according to the definition given by Statistics Norway regarding a first- or second-generation immigrant (two foreign-born parents) and did not include individuals who were foreign-born, had two foreign-born parents, or adopted by Norwegian-born parents. Self-reported body weight and height were used to calculate body mass index (BMI).

Protein, Creatine, and Dieting Supplement Use

Usage of protein, creatine, and dieting supplements were the main outcome variables. Outcomes were measured with self-developed questions on the weekly frequency of supplement use. Protein and creatine supplements included powders usually mixed with fluid. Dieting supplements included products consumed to aid weight or fat loss (i.e., fat burners, pills, and powders). Questions were scored on a five-point Likert scale from 1 (never) to 5 (daily). All students who reported

using supplements at least one time per week were defined as "weekly users."

Eating Disorder Risk Factors

Weight and shape concerns were measured with an empirically derived brief version of the Eating Disorder Examination Questionnaire (Friborg et al., 2013). The scale consists of 11 items scored on a Likert scale ranging from 0 to 6, where a higher score reflects greater weight and shape concerns. Cronbach's alpha in this sample was 0.91 and 0.94 for boys and girls, respectively.

The sociocultural attitudes toward appearance questionnaire-4 (Schaefer et al., 2015) was used to assess societal and interpersonal aspects of appearance ideals. Three subscales thin/low body fat internalization (Thin internalization), muscular/athletic internalization (Muscular internalization), and perceived pressure from media (Media pressure)—were included in this study. Items were scored on a five-point Likert scale ranging from "strongly disagree" to "strongly agree," where a higher score indicates a higher degree of internalization or perceived pressure. Cronbach's alpha for the three subscales ranged from 0.85 to 0.94 in boys and 0.91 to 0.95 in girls.

The Rosenberg self-esteem scale (Rosenberg, 1965) measures global self-worth and was used as a measure of self-esteem. The scale consists of 10 items scored on a five-point Likert scale ranging from 1 to 4, where a higher score represents higher self-esteem. Cronbach's alpha was 0.90 and 0.92 in boys and girls, respectively.

Mental distress was measured by the Hopkins Symptom Checklist 10, which assesses symptoms of anxiety and depression (Strand et al., 2003). The scale comprises 10 items scored on a five-point Likert scale ranging from 0 to 4, where higher scores represent more mental distress. Cronbach's alpha for this present sample was 0.89 and 0.90 in boys and girls, respectively.

Exercise- and Sports Participation

Physical activity level was assessed by asking the participants how many hours and minutes they spent being physically active during a normal week. Physical activity was defined within the questionnaire as "any activity making you warm and slightly breathless (e.g., physical education, activities with your family, active transportation (i.e., walking and biking to school, exercise, sports, and self-organized activities)."

Exercise context was assessed by participants reporting whether they were active members and exercising at a fitness center or in organized sports using response categories. The questions were recoded into two dichotomous variables: fitness center exercise (0 = no, 1 = yes) and organized sport participation (0 = no, 1 = yes).

The type and weekly frequency of sports participation were assessed by a self-developed questionnaire listing several different types of exercise/sports and asking how many times per week they engaged in different exercise or sport activities. Participants scored each activity on a four-point Likert scale ranging from never to several times per week. To reduce the number of correlated sports and exercise variables and create meaningful groups of exercise and sport activities, a principal component analysis with varimax rotation was performed. The analysis yielded three components with Eigenvalues > 1.0. This three-factor solution aligned with previously suggested groupings of weight-sensitive sports (Sundgot-Borgen et al., 2013): (1) weight class and gravitational sports (martial arts, CrossFit, fitness, powerlifting, weightlifting and power sports), (2) aesthetic sports (gymnastics, diving, figure skating, dance, and yoga), and (3) general exercise and sports activities (endurance exercise, resistance exercise, and ball game sports). Factor structure, loadings, and explained variance are provided in the **Supplementary Table 1**.

Statistical Analyses

All analyses were performed using IBM SPSS statistics version 24. Continuous variables are presented as means and standard deviation, while categorical data are presented as the number of observations (n) and proportions (%). Between-group differences in demographic psychometric and exercise variables were tested using an independent sample t-test and Fisher's exact test. The Mann-Whitney U-test was performed to investigate overall differences between boys and girls regarding protein, creatine, and dieting supplement use. Cohen's d (d) and odds ratios were used as effect sizes for parametric and nonparametric comparisons, respectively. The alpha level was set to p = 0.05. Hierarchical multiple linear regression analysis was performed to investigate potential explanatory variables for protein supplement use, creatine supplement use, and dieting supplement use. Bootstrapping was performed to handle nonnormal residual score distributions and was performed using a wild sampling method with unstandardized residuals as value variables. The number of bootstrap samples was set to 2000 with bias-corrected and accelerated 95% confidence intervals. The variance inflation factor (\leq 5.0), condition number (<10), and variance decomposition proportion (>80%) were investigated, and no violations of cut points existed (Kim, 2019). All variables were standardized to Z scores to ease interpretation and to obtain standardized beta weights from the bootstrapped analysis.

The dependent variables were weekly protein, creatine, and dieting supplement use. The independent variables were included in three steps as follows. Step (1) immigrant status with BMI as the adjustment variable. Step (2) weight and shape concerns, thin internalization, muscular internalization, media pressure, self-esteem, and mental distress. Finally, Step (3) physical activity, sports, and exercise variables: physical activity hours/week, organized sports participation (no/yes), fitness center exercise (no/yes), weight class and gravitational sports, aesthetic sports, and general sports and exercise. The results are presented as the standardized beta weight and 95% confidence intervals. All analyses were stratified by gender.

Ethics

The study met the intent and requirements of the Health Research Act and the Helsinki Declaration regarding informed consent and unconditional withdrawal and was approved by the Regional Committee for Medical and Health Research Ethics (2016/142). This work was supported by the DAM foundation (2016/FO76521), through the Norwegian Woman's Public Health Association (H1/2016). A commercial sponsor (TINE AS) supported the study after the study protocol was published (Sundgot-Borgen et al., 2018) but was not involved in data collection, data analysis, or the writing of the present article.

RESULTS

Students who did not answer questions about supplement use were classified as dropouts. They were not included in the analysis. Dropouts did not differ from respondents in demographic or psychometric measures.

Demographic characteristics, psychometric scores, and exercise and sport participation in girls and boys are presented in **Table 1**. Overall, boys used more protein (U = 265514.50, Z = -10.73, p = <0.001) and creatine (U = 849429.50, Z = -10.09, p = <0.001) supplements compared to girls. No between-group differences were observed for dieting supplement use (**Table 2**). Girls who used supplements consumed these less often than boys who used supplements in combination (**Table 2**). Immigrant boys consumed protein (U = 267184.50, Z = 3.58, p = <0.001), creatine (U = 25588.00, Z = 3.17, p = 0.002) and dieting (U = 23901.50, Z = 2.05, p = 0.040) supplements more frequently than non-immigrant boys. Immigrant girls consumed creatine supplements more frequently than non-immigrant girls (U = 66960, Z = 2.56, p = 0.010).

The hierarchical multivariable regression analyses for weekly frequency of protein, creatine, and dieting supplement use in boys and girls are shown in **Tables 3**, **4**, respectively. In boys, the first step including immigrant status, adjusted for BMI, explained 1–2% of the variance in protein and creatine supplement use and 9% of the variance in dieting supplement use. The inclusion of psychometric measures in step 2 of the analyses significantly

improved the explained variance to 13, 11, and 20% for weekly frequency of protein, creatine, and dieting supplement use, respectively. The inclusion of exercise and sport participation variables in the final step doubled the explained variance for both protein, creatine, and dieting supplement use.

In girls, the first step including immigrant status only explained 1, 3, and 5 % of the variance in the weekly frequency of protein, creatine, and dieting supplement use, respectively. Including psychometric variables in the second step and exercise and sport participation variables in the final step only marginally improved the explained variance.

DISCUSSION

As expected, boys were almost four times more likely to report weekly use of protein and creatine supplements and were more frequent users than girls. Interestingly, immigrant boys were more frequent users of all supplements, and immigrant girls used creatine supplements more frequently than their nonimmigrant counterparts. The use of protein, creatine, and dieting supplements was more strongly associated with ED risk factors as well as exercise and sport participation in boys than in girls.

Boys

Boys who were more frequent users of protein, creatine, and dieting supplements could be characterized by higher weight and shape concerns, as fitness center exercisers, and as more active in weight-class and gravitational sports. Unsurprisingly, more frequent use of protein and creatine supplements was explained by higher muscular internalization, and more frequent use of creatine supplements was associated with less thin appearance ideal internalization. Experiencing lower levels of thin appearance internalization might be a positive outcome

TABLE 1 | Descriptive characteristics for boys and girls presented as the mean (standard deviation) or number of observations (percentage) with Cohen's d (d) or odds ratio (OR) as effect size (ES) for scale and dichotomous variables, respectively.

	Boys (<i>n</i> = 629)	Girls (<i>n</i> = 1,060)	p	ES
Age	16.76 (0.48)	16.78 (0.48)	0.437	
BMI (kg/m ²)	21.78 (2.80)	21.38 (2.84)	0.005	0.14 ^d
Immigrants, n (%)	82 (13.0)	140 (13.2)	0.951	
Weight and shape concerns	1.0 (1.6)	2.5 (1.7)	<0.001	1.05 ^d
Thin internalization	2.5 (0.95)	3.3 (1.1)	<0.001	0.36 ^d
Muscular internalization	3.2 (1.1)	3.0 (1.1)	<0.001	0.20 ^d
Media pressure	2.1 (1.2)	3.2 (1.2)	<0.001	0.88 ^d
Self-esteem	32.8 (6.0)	29.1 (6.2)	<0.001	0.61 ^d
Mental distress	1.6 (0.6)	2.2 (0.7)	<0.001	0.81 ^d
Physical activity (hours/week)	8.44 (6.11)	6.84 (5.19)	<0.001	0.28 ^d
Fitness center exercise, n (%)	346 (55.0)	441 (41.6)	<0.001	1.72 ^{OR}
Organized sports participation, n (%)	333 (52.9)	406 (38.3)	<0.001	1.81 ^{OR}
Weight class and gravitational sports, n (%)	243 (38.6)	271 (25.6)	<0.001	1.83 ^{0R}
Aesthetic sports, n (%)	61 (9.7)	348 (32.8)	<0.001	0.22 ^{OR}
General sports and exercise, n (%)	560 (89.0)	855 (80.7)	<0.001	1.95 ^{0R}

BMI, body mass index; ^dCohen's d; ^{OR}odds ratio. Significant differences (p values) are highlighted in bold.

TABLE 2 Supplement use, frequency of use and number of supplements used in boys and girls. presented as the number of observations (%).

	Boys (n = 629)	Girls (<i>n</i> = 1,060)	P	OR
Weekly protein supplement use, <i>n</i> (%)	185 (29.4)	101 (9.5)	<0.001	3.96
Frequency of use ^a				
1–2 days/week	70 (37.8)	54 (53.5)	0.013	0.53
3–4 days/week	65 (35.1)	27 (26.7)	0.185	
5–6 days/week	19 (10.3)	11 (10.9)	0.843	
Everyday	31 (16.8)	9 (8.9)	0.059	
Weekly creatine supplement use, n (%)	105 (16.7)	32 (3.0)	<0.001	6.44
Frequency of use ^a				
1-2 days/week	18 (17.1)	15 (46.9)	0.002	0.23
3-4 days/week	44 (41.9)	12 (37.5)	0.687	
5-6 days/week	11 (10.5)	3 (9.4)	1.000	
Everyday	32 (30.5)	2 (6.2)	0.005	6.58
Weekly dieting supplement use, n (%)	50 (7.9)	74 (7.0)	0.500	
Frequency of use ^a				
1–2 days/week	16 (32.0)	57 (77.0)	<0.001	0.14
3–4 days/week	14 (28.0)	11 (14.9)	0.109	
5–6 days/week	5 (10.0)	1 (1.4)	0.039	8.11
Everyday	15 (30.0)	5 (6.8)	0.001	5.91
Number of supplements/aids used				
Using one supplement/aid	102 (50.7)	128 (78.5)	<0.001	0.28
Using two supplements/aids	59 (29.4)	26 (16.0)	0.003	2.19
Using all three supplements/aids	40 (19.9)	9 (5.5)	<0.001	4.2

^aFrequency of use among users.

Odds ratio (OR) is shown for significant between group differences was tested by applying Fishers exact test. Significant differences (p values) are highlighted in bold.

regarding ED development. However, results from previous research conclude that increased internalization of muscularity without thinness internalization is predictive of more severe muscle dysmorphia in males (Klimek et al., 2018). More frequent use of dieting supplements was explained by higher weight and shape concerns and more frequent participation in weightclass and gravitational and aesthetic sports was expected since disordered eating (DE) is more prevalent among athletes in these sports (Sundgot-Borgen et al., 2013). Our results suggest that more frequent use of protein, creatine, and dieting supplements in boys is associated with factors known to increase the risk of developing ED considering the higher weight and shape concerns, muscular internalization (Taylor, 2016; Schaefer et al., 2017), and engagement in exercise and sport participation emphasizing appearance and leanness (Sundgot-Borgen et al., 2013, 2021). The current study reflects and expands previous research findings that the use of protein and creatine supplements is associated with higher muscle-oriented body dissatisfaction (Yager and O'Dea, 2014) and drive for muscularity in adolescent boys (Yager and McLean, 2020), as well as ED pathology in males (Nagata et al., 2020a). In contrast, a roughly comparable study concluded that protein supplement use was only associated with the number of sports played and weight training and not body image (Yager and McLean, 2020). The current study expands current knowledge by indicating that one should consider the "severity" of supplement use rather than "any use." Furthermore,

the findings indicate that it may be wise to give attention to boys who frequently consume supplements regularly since this may indicate a problematic relationship with body image and exercise.

Girls

More frequent use of protein- and creatine supplements was associated with having slightly lower self-esteem, higher muscular internalization (not creatine users), and performing weight-sensitive sports. Dieting supplement use in girls was, as expected, associated with more weight and shape concerns and less participation in general sports and exercise activities. Although the association was weak, self-esteem is considered a fundamental psychological state important for mental health and quality of life later in life and in the transition to adulthood (Boden et al., 2008). Interestingly, performing general endurance and strength exercises and ball game activities stood out as potential protective factors for dieting supplement use in girls. This is not surprising considering that general physical activity and exercise affect physical fitness, body composition, and physical self-efficacy, which in turn predict increased body esteem and global self-esteem in girls (Gothe et al., 2021). Importantly, immigrant status, ED risk factors, and exercise and sport participation variables only accounted for 5-6% of the variation in protein, creatine, and dieting supplement use in girls, thus more than 94% of the variance is explained by other non-measured factors or measurement error. Comparable

		Protein			Creatine			Dieting	
	Step 1 B _{95%Cl}	Step 2 B _{95%CI}	Step 3 B 95%CI	Step 1 B _{95%CI}	Step 2 B _{95%} cı	Step 3 B 95%CI	Step 1 B _{95%CI}	Step 2 B _{95%CI}	Step 3 B _{95%} cı
Immigrant status (yes/no)	0.13 049 0.212	0.12 03410.200	0.08 -0.00910.159	0.10 02110.190	0.08 -0.002 0.169	0.03 -0.050 0.121	0.10.02210.184	0.05 -0.034 0.126	-0.01 -0.07610.090
Weight and shape concerns		0.20 10010.312	0.18 06910.289		0.26 13810.363	0.22 099 0.331		0.42 25610.580	0.38 225 0.543
Thin internalization		-0.08 -0.177 0.014	-0.03 -0.128 0.069		-0.14 -0.2341-0.035	-0.11 -0.2061-0.011		0.04 -0.03210.103	0.04 -0.034[0.102
Muscular internalization		0.31 227 0.385	0.19 0.09210.297		0.21 118 0.297	0.12 018 0.220		-0.06 -0.1111-0.002	-0.08 -0.155 0.006
Media pressure		0.05 -0.07610.095	-0.01 -0.083 0.088		0.04 -0.042 0.123	0.03 -0.057 0.112		0.02 -0.055/0.113	-0.01 -0.08310.082
Self-esteem		0.01 -0.080 0.107	0.05 -0.04210.148		0.04 -0.062/0.143	0.08 -0.022 0.180		-0.07 -0.17710.036	-0.03 -0.134 0.075
Mental distress		0.01 -0.087 0.95	0.02 -0.07610.110		0.01 -0.084[0.117	0.02 -0.079/0.131		-0.05 -0.161 0.078	-0.03 -0.14010.098
Physical activity (hours/week)			-0.04 -0.124 0.052			0.02 -0.078/0.099			-0.04 -0.132 0.056
Fitness center exercise (yes/no)			0.20 0.122 0.276			0.09 011 10.168			0.10 024 0.170
Organized sports participation (yes/no)			-0.01 -0.101 0.083			-0.04 -0.13210.048			0.08 -0.011 0.172
Weight class/gravitational sports			0.250.147/0.360			0.31 196 0.425			0.19 08810.290
Aesthetic sports			0.07 -0.01610.151			0.15 056 p.249			0.36 244 0.474
General sports and exercise			0.01 -0.089 0.104			-0.01 -0.09510.092			-0.04 -0.14010.064
BMI (kg/m²)	0.06 -0.001 0.134	-0.03 -0.104 0.045	-0.08 -0.147 0.002	-0.04.035 0.096	-0.05 -0.129 0.024		0.03 -0.04310.095	-0.10 -0.183 -0.023	-0.12 -0.2041-0.041
F	7.50 ^a	13.08 ^a	15.837 ^a	3.93^a	8.85 ^a	14.71 ^a	3.77	16.49 ^a	18.60 ^a
Adjusted R ²	0.02 ^b	0.13 ^b	0.25°	0.01°	0.11 ^b	0.23 ^b	0.09°	0.20 ^b	0.40 ^b

Svantorp-Tveiten et al.

Sport Supplement Use in Adolescents

		Protein			Creatine			Dieting	
	Step 1 B _{95%Cl}	Step 2 B _{95%} cı	Step 3 B _{95%Cl}	Step 1 B _{95%Cl}	Step 2 B _{95%} cı	Step 3 B 95%cl	Step 1 B _{95%Cl}	Step 2 B _{95%CI}	Step 3 B _{95%Cl}
Immigrant status (yes/no)	0.05 -0.02610.118	0.05 -0.01610.124	0.04 -0.03610.116	0.10 00210.191	0.09 -0.002 0.172	0.08 -0.01810.168	-0.03 -0.092 0.020	-0.03 -0.08310.018	-0.04.09610.013
Weight and shape concerns		-0.01 -0.140 0.144	-0.01 -0.174 0.105		0.05-0.167 0.268			0.21 015 0.372	0.20 007 0.368
Thin internalization		-0.06 -0.153 0.034	-0.05.18610.031		-0.100.24510.038	-0.09 -0.232 0.057		-0.04 -0.158 0.034	-0.03 -0.149 0.118
Muscular internalization		0.130.06010.200	0.06 -0.030 0.131		0.02 -0.045 0.075	-0.04 -0.116 0.031		0.07 00710.114	0.05 -0.024 0.118
Media pressure		-0.11 -0.181 0.039	-0.10 -0.067 0.068		-0.05 -0.120 0.028	-0.03 -0.10410.045		-0.08 -0.105 0.079	-0.07 -0.091 0.093
Self-esteem		-0.17 -0.258 -0.083	-0.17 -0.258 -0.080		-0.16 -0.265 -0.054	-0.16 -0.266 -0.047		-0.08 -0.17210.015	-0.08 -0.174 0.021
Mental distress		-0.05 -0.133 0.022	-0.06 -0.152 0.013		-0.06 -0.162 0.041	-0.07 -0.169 0.031		-0.01 -0.105 0.080	-0.03 -0.116 0.068
Physical activity (hours/week)			0.07 -0.019 0.158			0.02 -0.075 0.122			0.05 -0.025 0.122
Fitness center exercise (yes/no)			0.01 -0.050 0.080			0.02 -0.069/0.033			0.04 -0.031 0.111
Organized sports participation (yes/no)			-0.05 -0.110 0.031			0.02 -0.075 0.093			0.01 -0.055 0.086
Weight class/gravitational sports			0.14 06010.237			0.16 04010.284			0.08 -0.023 0.201
Aesthetic sports			0.04 -0.021 0.108			0.09 00810.174			0.06 -0.005 0.129
General sports and exercise			0.01 -0.07210.086			-0.02 -0.102 0.067			-0.09 -0.173 -0.016
BMI (kg/m ²)	-0.04 -0.098 0.016	0.04 -0.103 0.028	-0.04 -0.113/0.036	-0.03 -0.079/0.023 -0.04 -0.113/0.028	-0.04 -0.113 0.028	0.04 -0.1090.035	0.09 035[0.153	0.04 -0.03610.103	0.04 -0.035 0.107
۲.	5.58^{a}	4.32 ^a	4.82 ^a	5.58 ^a	4.23 ^a	4.82 ^a	5.13 ^b	7.37 ^a	5.953 ^a
Adjusted R ²	0.03°	0.05°	0.05	0.01 ^d	0.03 ^d	0.06d	0.05 ^d	0.06 ^d	0.06 ^d

Svantorp-Tveiten et al.

lardized coefficient; 95 % CI, 95% confidence interva	
and	BMI.
B, SI	for
001;	istea
0	e adji
ige =	were
chan	ses,
Ъ.	analy
5, ^d p	All i
0.05	bold.
V	đ
c, c	ighte
0.01	Ilhlir
V	are
d_q '	nd Cl
.001	tsar
×	reigh
$d_{e} = d_{e}$	eta w
dex.	0.05) be
ass in	0.0 ≥ 0.0
3	t (c
body	Significan
3MI, b	Signi

Frontiers in Sports and Active Living | www.frontiersin.org

Sport Supplement Use in Adolescents

literature is lacking. However, the findings of the current study are in contrast to one recent study concluding that the use of ergogenic supplements is associated with ED pathology in adult women (Nagata et al., 2020a). The results of the current study add novel information about the association between supplement use and ED risk factors and exercise in adolescent girls. This study further refines current knowledge about the association between muscle-building strategies and DE in girls (Rodgers et al., 2020) by asserting that protein, creatine, and dieting supplement use in general may not be as relevant in the context of DE without considering motives for use (i.e., for appearance or performance reasons).

Immigrant Status

The significant explained variance from immigrant status regarding protein and creatine supplement use vanished when sport and exercise variables were entered into the analyses. The results of this study suggest that the difference in use among immigrant and non-immigrant boys found initially may be partially explained by differences in sport and exercise participation. This finding expands current research concluding that muscle-building behaviors differ between ethnicities (Eisenberg et al., 2012; Nagata et al., 2020b); this finding indicates that differences in sport and exercise participation may explain the previously observed ethnic differences in supplement use. The significant explained variance from immigrant status regarding dieting supplements disappeared when ED risk factors were included in the analyses, indicating that the difference between immigrant and non-immigrants use of dieting supplements found in our study could be partially explained by differences in psychological measures (e.g., higher weight and shape concerns) among immigrant boys compared to non-immigrant boys. That creatine supplement use was more common among immigrant girls than non-immigrant girls is a novel finding not reported in previous studies. However, the association between immigrant status and creatine supplement use was weak and not well explained by the variables included in the current study.

Number of Users

The findings of this study may indicate that protein and creatine supplement use is more common in Norwegian adolescents compared to American and Australian adolescents (Miech et al., 2020; Yager and McLean, 2020). This may raise the question of whether supplement use has increased over time (Field et al., 2005; Eisenberg et al., 2012) to a level comparable to what adult elite athletes used 15 years ago (Sundgot-Borgen et al., 2003). Previous research in adolescents has highlighted that adolescents do not hold a sufficient amount of knowledge regarding the proper use and potential health consequences of sports supplements (Whitehouse and Lawlis, 2017). Additionally, there was a notably high number of infrequent creatine supplement users in the current sample. For creatine supplementation to be effective, the supplement must be consumed daily in combination with exercise and not consumed as a "pre-workout supplement" (Hall and Trojian, 2013). This finding may suggest that knowledge about proper use may be poor in both genders. Increasing knowledge about proper use may be warranted. However, there may be several other explanations for infrequent use, such as lack of finances to purchase supplements or the lack of routines making it hard to remember to consume creatine daily. The large proportion of supplement users in the current sample raises further concerns due to potential negative health consequences (Or et al., 2019; Tiwari, 2020), unknown longterm health effects (Pope et al., 2014), high risk of consuming contaminated products (Hoffman et al., 2008; Pope et al., 2014; Walpurgis et al., 2020). and future steroid use (Backhouse et al., 2013; Hurst et al., 2020).

Strengths and Limitations

The strengths of this study include large sample size and the inclusion of both girls and boys. The study also assessed both protein and creatine and dieting supplement use, as well as more frequent use than previous research. The inclusion of several psychological measures and assessment of physical activity level, exercise contexts, and different types and weekly frequency of sports participation, as suggested by previous studies, is also of note. However, the proportion of nonresponders was large, and the sample of girls who used supplements was small, increasing the risk of type II error for those results. Another limitation is the use of a cross-sectional design limiting the ability to draw conclusions regarding causality between the variables examined. Furthermore, we did not include measures of other dietary supplements that may be less associated with body image and ED outcomes (e.g., vitamin supplements) (O'Dea, 2003). Therefore, the findings cannot be generalized to other dietary supplements. This study did not include measures regarding the duration of or reasons for supplement use; therefore, reasons for use can only be considered speculations. It is likely that long-time users differ from shorttime users in psychological, sport, and exercise variables. In addition, the study did not assess competitive level of sport participation which limits the ability to investigate the influence of competitive sport participation on the results. Finally, only measuring physical activity level by subjective measures as well as using self-reported body height and weight provides a well-known bias.

Implications and Future Research

Prevention of supplement use in adolescents is warranted due to the high proportion of young users in the current study. Prevention programs should aim to increase knowledge about supplements and resilience and literacy toward supplement advertising and marketing. Prevention efforts are also suggested to be especially aimed at adolescent boys exercising at fitness centers and those participating in weight-sensitive sports. Increasing knowledge about exercise adaptation, nutrition, and supplement use in adolescents among trainers in fitness centers and sports teams may also prevent adolescent use of supplements. Policy change and legislation are also needed to better regulate the industry and include statutory third-party testing of supplements to reduce the risk of large proportions of contaminated supplements reaching consumers (Cohen et al., 2014). Future research should include measures of a wide range of DE and weight and body change strategies and aims to model how these factors explain supplement use in both males and females. Future studies should also aim to enlighten why general adolescents consume supplements, to better understand their personal rationale for use. Finally, interventions aiming to prevent DE or to promote a positive body image in adolescents should also target supplement use and include such use as an outcome measure, especially in boys.

CONCLUSION

The number of weekly supplement users was high in this sample of late adolescents, and protein and creatine supplement use was more common among boys compared to girls. Immigrant boys used more protein, creatine, and dieting supplements than their non-immigrant counterparts, and creatine supplementation was more common in immigrant girls than non-immigrant girls Use of protein, creatine, and dieting supplements was associated with some risk factors for ED development and participation in exercise and sport participation emphasizing power, leanness, and appearance in boys but not in girls. Interventions, prevention, and policy change are warranted to avoid negative health consequences from supplement use. Preventive efforts should be targeted toward boys engaged in fitness center exercise, weight class, gravitational and aesthetic sports.

DATA AVAILABILITY STATEMENT

The raw data supporting the conclusions of this article will be made available by the authors, without undue reservation.

REFERENCES

- Backhouse, S. H., Whitaker, L., and Petróczi, A. (2013). Gateway to doping? Supplement use in the context of preferred competitive situations, doping attitude, beliefs, and norms. *Scand. J. Med. Sci. Sports* 23, 244–52. doi: 10.1111/j.1600-0838.2011.01374.x
- Bergeron, M. F., Mountjoy, M., Armstrong, N., Chia, M., Côté J., Emery, C. A., et al. (2015). International olympic committee consensus statement on youth athletic development. *Br. J. Sports Med.* 49, 843–851. doi: 10.1136/bjsports-2015-094962
- Boden, J. M., Fergusson, D. M., and Horwood, L. J. (2008). Does adolescent selfesteem predict later life outcomes? A test of the causal role of self-esteem. *Dev. Psychopathol.* 20, 319–339. doi: 10.1017/S0954579408000151
- Cohen, P. A., Maller, G., DeSouza, R., and Neal-Kababick, J. (2014). Presence of banned drugs in dietary supplements following FDA recalls. JAMA 312, 1691–1693. doi: 10.1001/jama.2014.10308
- Eisenberg, M. E., Wall, M., and Neumark-Sztainer, D. (2012). Muscle-enhancing behaviors among adolescent girls and boys. *Pediatrics* 130, 1019–1026. doi: 10.1542/peds.2012-0095
- Field, A. E., Austin, S. B., Camargo, C. A., Taylor, C. B., Striegel-Moore, R. H., Loud, K. J., et al. (2005). Exposure to the mass media, body shape concerns, and use of supplements to improve weight and shape among male and female adolescents. *Pediatrics* 116, e214–e20. doi: 10.1542/peds.2004-2022
- Forbes, G. B. (2010). "Cross-cultural research methods and the study of gender," in *Handbook of Gender Research in Psychology*, eds J. C. Chrisler and D. R.

ETHICS STATEMENT

The studies involving human participants were reviewed and approved by Regional Committees for Medical and Health Research Ethics. Written informed consent from the participants' legal guardian/next of kin was not required to participate in this study in accordance with the national legislation and the institutional requirements.

AUTHOR CONTRIBUTIONS

KS-T, OF, MT, CS-B, SB-S, JR, GP, and JS-B contributed to the design and implementation of the research. KS-T, OF, and JS-B contributed to the analysis of the results. All authors contributed to the writing of the manuscript.

FUNDING

This work was supported by the DAM foundation (2016/FO76521), through the Norwegian Woman's Public Health Association (H1/2016). A commercial sponsor (TINE AS) supported the study after the study protocol was published but was not involved in data collection, data analysis, or the writing of the present paper.

ACKNOWLEDGMENTS

We like to thank all participating schools and students.

SUPPLEMENTARY MATERIAL

The Supplementary Material for this article can be found online at: https://www.frontiersin.org/articles/10.3389/fspor. 2021.727372/full#supplementary-material

McCreary (New York, NY: Springer), 159-177. doi: 10.1007/978-1-4419-14 65-1_8

- Friborg, O., Reas, D. L., Rosenvinge, J. H., and Ro, O. (2013). Core pathology of eating disorders as measured by the Eating Disorder Examination Questionnaire (EDE-Q): the predictive role of a nested general (g) and primary factors. Int. J. Methods Psychiatr. Res. 22, 195–203. doi: 10.1002/mpr.1389
- Gothe, N. P., Erlenbach, E., and Engels, H.-J. (2021). Exercise and self-esteem model: validity in a sample of healthy female adolescents. *Curr. Psychol.* 2021, 1–9. doi: 10.1007/s12144-021-01390-7
- Hall, M., and Trojian, T. H. (2013). Creatine Supplementation. *Curr. Sports Med. Rep.* 12, 240–244. doi: 10.1249/JSR.0b013e31829cdff2
- Hoffman, J. R., Faigenbaum, A. D., Ratamess, N. A., Ross, R., Kang, J., and Tenenbaum, G. (2008). Nutritional supplementation and anabolic steroid use in adolescents. *Med. Sci. Sports Exerc.* 40, 15–24. doi: 10.1249/mss.0b013e31815a5181
- Hurst, P., Kavussanu, M., Boardley, I., and Ring, C. (2019). Sport supplement use predicts doping attitudes and likelihood via sport supplement beliefs. J. Sports Sci. 37, 1734–1740. doi: 10.1080/02640414.2019.1589920
- Hurst, P., Ring, C., and Kavussanu, M. (2020). Athletes using ergogenic and medical sport supplements report more favourable attitudes to doping than non-users. J. Sci. Med. Sport 24, 307–311. doi: 10.1016/j.jsams.2020.09.012
- Jagim, A. R., Stecker, R. A., Harty, P. S., Erickson, J. L., and Kerksick, C. M. (2018). Safety of creatine supplementation in active adolescents and youth: a brief review. *Front. Nutr.* 5:115. doi: 10.3389/fnut.2018. 00115

- Kim, J. H. (2019). Multicollinearity and misleading statistical results. Korean J. Anesthesiol. 72, 558–569. doi: 10.4097/kja.19087
- Kimber, M., Couturier, J., Georgiades, K., Wahoush, O., and Jack, S. M. (2015). Ethnic minority status and body image dissatisfaction: a scoping review of the child and adolescent literature. J. Immigr. Minor. Health 17, 1567–1579. doi: 10.1007/s10903-014-0082-z
- Klimek, P., Murray, S. B., Brown, T., Gonzales, I. V. M., and Blashill, A. J. (2018). Thinness and muscularity internalization: associations with disordered eating and muscle dysmorphia in men. *Int. J. Eat. Disord.* 51, 352–357. doi: 10.1002/eat.22844
- Knapik, J. J., Steelman, R. A., Hoedebecke, S. S., Austin, K. G., Farina, E. K., and Lieberman, H. R. (2016). Prevalence of dietary supplement use by athletes: systematic review and meta-analysis. *Sports Med.* 46, 103–123. doi: 10.1007/s40279-015-0387-7
- Liu, W. M., and Concepcion, W. R. (2010). "Redefining Asian American identity and masculinity," in *Culturally Responsive Counseling With Asian American Men*, eds W. M. Liu, D. K. Iwamoto, and M. H. Chae (Routledge/Taylor & Francis Group), p. 127–44.
- Marqual IT Solutions Pvt., Ltd. Research and Markets (2019). Global Protein Supplements Market (2019–2025). Available online at: https://www. researchandmarkets.com/reports/4778819/global-protein-supplementsmarket-2019-2025 (accessed April 1, 2021).
- Miech, R., Johnston, L., O'Malley, P., Bachman, J., Schulenberg, J., and Patrick, M. (2020). Monitoring the Future National Survey Results on Drug Use, 1975-2019: Secondary School Students. Michigan: University of Michigan, Institute for Social Research. doi: 10.3998/2027.42/150622
- Nagata, J. M., Ganson, K. T., Griffiths, S., Mitchison, D., Garber, A. K., Vittinghoff, E., et al. (2020b). Prevalence and correlates of muscle-enhancing behaviors among adolescents and young adults in the United States. *Int. J. Adolesc. Med. Health.* 2020, 1–11. doi: 10.1515/jjamh-2020-0001
- Nagata, J. M., Peebles, R., Hill, K. B., Gorrell, S., and Carlson, J. L. (2020a). Associations between ergogenic supplement use and eating behaviors among university students. *Eat Disord*. 2020, 1–17. doi: 10.1080/10640266.2020.1712637
- O'Dea, J. A. (2003). Consumption of nutritional supplements among adolescents: usage and perceived benefits. *Health Educ. Res.* 18, 98–107. doi: 10.1093/her/18.1.98
- Or, F., Kim, Y., Simms, J., and Austin, S. B. (2019). Taking stock of dietary supplements' harmful effects on children, adolescents, and young adults. J. Adolesc. Health 65, 455–461. doi: 10.1016/j.jadohealth.2019.03.005
- Pope, H. G. Jr., Wood, R. I., Rogol, A., Nyberg, F., Bowers, L., and Bhasin, S. (2014). Adverse health consequences of performance-enhancing drugs: an Endocrine Society scientific statement. *Endocr. Rev.* 35, 341–375. doi:10.1210/er.2013-1058
- Ricciardelli, L. A., McCabe, M. P., Williams, R. J., and Thompson, J. K. (2007). The role of ethnicity and culture in body image and disordered eating among males. *Clin. Psychol. Rev.* 27, 582–606. doi: 10.1016/j.cpr.2007.01.016
- Rodgers, R. F., Slater, A., Gordon, C. S., McLean, S. A., Jarman, H. K., and Paxton, S. J. (2020). A biopsychosocial model of social media use and body image concerns, disordered eating, and muscle-building behaviors among adolescent girls and boys. J. Youth Adolesc. 49, 399–409. doi: 10.1007/s10964-019-01190-0
- Rosenberg, M. (1965). Society and the Adolescent Self-Image. Princeton, NJ: Princeton University Press.
- Sandvik, M. R., Bakken, A., and Loland, S. (2018). Anabolic-androgenic steroid use and correlates in Norwegian adolescents. *Eur. J. Sport Sci.* 18, 903–910. doi: 10.1080/17461391.2018.1459869
- Schaefer, L. M., Burke, N. L., Thompson, J. K., Dedrick, R. F., Heinberg, L. J., Calogero, R. M., et al. (2015). Development and validation of the Sociocultural Attitudes Towards Appearance Questionnaire-4 (SATAQ-4). *Psychol. Assess.* 27, 54–67. doi: 10.1037/a0037917
- Schaefer, L. M., Harriger, J. A., Heinberg, L. J., Soderberg, T., and Kevin Thompson, J. (2017). Development and validation of the sociocultural attitudes towards appearance questionnaire-4-revised (SATAQ-4R). *Int. J. Eat. Disord.* 50, 104–117. doi: 10.1002/eat.22590
- Smolak, L., Murnen, S. K., and Thompson, J. K. (2005). Sociocultural influences and muscle building in adolescent boys. *Psychol. Men Masc.* 6:227. doi: 10.1037/1524-9220.6.4.227
- Smolak, L., and Stein, J. A. (2010). A longitudinal investigation of gender role and muscle building in adolescent boys. Sex Roles 63, 738–746. doi: 10.1007/s11199-010-9819-x

- Strand, B. H., Dalgard, O. S., Tambs, K., and Rognerud, M. (2003). Measuring the mental health status of the Norwegian population: a comparison of the instruments SCL-25, SCL-10, SCL-5 and MHI-5 (SF-36). Nord. J. Psychiatry 57, 113–118. doi: 10.1080/08039480310000932
- Sundgot-Borgen, C., Bratland-Sanda, S., Engen, K. M. E., Pettersen, G., Friborg, O., Torstveit, M. K., et al. (2018). The Norwegian healthy body image programme: study protocol for a randomized controlled school-based intervention to promote positive body image and prevent disordered eating among Norwegian high school students. *BMC Psychol.* 6:8. doi: 10.1186/s40359-018-0221-8
- Sundgot-Borgen, C., Sundgot-Borgen, J., Bratland-Sanda, S., Kolle, E., Torstveit, M. K., Svantorp-Tveiten, K. M. E., et al. (2021). Boy appreciation and body appearance pressure with its associated mental health impact in university students: a cross-sectional study comparing exercise science students and other students. *BMC Public Health* 21:532. doi: 10.1186/s12889-021-10550-0
- Sundgot-Borgen, J., Berglund, B., and Torstveit, M. K. (2003). Nutritional supplements in Norwegian elite athletes—impact of international ranking and advisors. *Scand. J. Med. Sci. Sports* 13, 138–144. doi: 10.1034/j.1600-0838.2003.10288.x
- Sundgot-Borgen, J., Meyer, N. L., Lohman, T. G., Ackland, T. R., Maughan, R. J., Stewart, A. D., et al. (2013). How to minimise the health risks to athletes who compete in weight-sensitive sports review and position statement on behalf of the Ad Hoc Research Working Group on Body Composition, Health and Performance, under the auspices of the IOC Medical Commission. Br. J. Sports Med. 47, 1012–1022. doi: 10.1136/bisports-2013-092966
- Swami, V. (2016). Masculinities and ethnicities: ethnic differences in drive for muscularity in British men and the negotiation of masculinity hierarchies. Br. J. Psych. 107, 577–592. doi: 10.1111/bjop.12162
- Taylor, B. C. (2016). "Weight and shape concern and body image as risk factors for eating disorders, in *Encyclopedia of Feeding and Eating Disorders*, ed T. Wade (Singapore: Springer Singapore), 1–5. doi: 10.1007/978-981-287-087-2_93-1
- Tiwari, K. (2020). Supplement (mis) use in adolescents. *Curr. Opin. Pediatr.* 32, 471–475. doi: 10.1097/MOP.00000000000912
- Walpurgis, K., Thomas, A., Geyer, H., Mareck, U., and Thevis, M. (2020). Dietary supplement and food contaminations and their implications for doping controls. *Foods* 9:1012. doi: 10.3390/foods9081012
- Wang, M. L., Peterson, K. E., McCormick, M. C., and Austin, S. B. (2014). Environmental factors associated with disordered weight-control behaviours among youth: a systematic review. *Public Health Nutr.* 17, 1654–1667. doi: 10.1017/S1368980013001407
- Whitehouse, G., and Lawlis, T. (2017). Protein supplements and adolescent athletes: a pilot study investigating the risk knowledge, motivations and prevalence of use. *Nutr. Diet.* 74, 509–515. doi: 10.1111/1747-0080.12367
- Yager, Z., and McLean, S. A. (2020). Muscle building supplement use in Australian adolescent boys: relationships with body image, weight lifting, and sports engagement. *BMC Pediatr.* 20:89. doi: 10.1186/s12887-020-1993-6
- Yager, Z., and O'Dea, J. A. (2014). Relationships between body image, nutritional supplement use, and attitudes towards doping in sport among adolescent boys: implications for prevention programs. J. Int. Soc. Sports Nutr. 11:13. doi: 10.1186/1550-2783-11-13

Conflict of Interest: The authors declare that the research was conducted in the absence of any commercial or financial relationships that could be construed as a potential conflict of interest.

Publisher's Note: All claims expressed in this article are solely those of the authors and do not necessarily represent those of their affiliated organizations, or those of the publisher, the editors and the reviewers. Any product that may be evaluated in this article, or claim that may be made by its manufacturer, is not guaranteed or endorsed by the publisher.

Copyright © 2021 Svantorp-Tveiten, Friborg, Torstveit, Mathisen, Sundgot-Borgen, Rosenvinge, Bratland-Sanda, Pettersen and Sundgot-Borgen. This is an open-access article distributed under the terms of the Creative Commons Attribution License (CC BY). The use, distribution or reproduction in other forums is permitted, provided the original author(s) and the copyright owner(s) are credited and that the original publication in this journal is cited, in accordance with accepted academic practice. No use, distribution or reproduction is permitted which does not comply with these terms.

Frontiers in Sports and Active Living | www.frontiersin.org

Paper II

Mental Health & Prevention 24 (2021) 200225



Contents lists available at ScienceDirect

Mental Health & Prevention

journal homepage: www.elsevier.com/locate/mhp

Check for updates

Effect of a healthy body image intervention on risk- and protective factors for eating disorders: A cluster randomized controlled trial

Kethe Marie Engen Svantorp-Tveiten^{a,*}, Monica Klungland Torstveit^b, Jan H. Rosenvinge^c, Christine Sundgot-Borgen^{a,1}, Oddgeir Friborg^c, Solfrid Bratland-Sanda^d, Gunn Pettersen^c, Jorunn Sundgot-Borgen^a

^a Norwegian School of Sport Sciences ^b University of Agder

^c UIT, The Arctic University of Norway

^d University of Southeastern Norway

ABSTRACT

Objective: To investigate the immediate and 12-months effects of a school-based intervention aiming to reduce risk and enhance protective factors for eating disorder development in high school boys and girls.

Method: In total, 4,149 adolescents from 30 high schools were eligible for inclusion and 2,446 consented to participate and were randomly allocated to the Healthy Body Image (HBI) intervention or a control group (classes as usual). The HBI intervention is multicomponent consisting of three workshops targeting body image, social media usage and lifestyle. Linear mixed model and intention-to-treat analyses were applied to investigate the effects of group, time, and gender at posttest, 3-, and 12-months follow-up. The main outcome variable was eating disorder sympomatology, and secondary outcome variables were self-esteem, mental distress, body image flexibility, thin internalization, muscular internalization, drive for leanness, perceived media pressure, protein- and creatine supplement use, and diet aid use. *Results*: The HBI intervention significantly reduced eating disorder risk factor scores related to eating disorder sympomatology, thin internalization and perceived pressure from media, which was particularly pronounced in girls. Positive intervention effects on body image flexibility were only observed at posttest for boys but grew increasingly larger for girls across the 12-month follow-up time span. Favorable intervention effects on protein and creatine supplement use were only present at 3-months follow-up in boys solely. A general favorable intervention effect was observed for self-esteem, mental distress, muscular internalization, and drive for leanness.

Conclusion: The HBI intervention produced consistent reductions in risk factors and enhancements in protective factors associated with eating disorder development in adolescents.

1. Introduction

Disordered eating (DE) and eating disorders (EDs) have a profound effect on health influencing all bodily systems (Herpertz-Dahlmann et al., 2015; Keski-Rahkonen & Mustelin, 2016; Westmoreland, Krantz, & Mehler, 2016). The high prevalence (13 - 50 %) of DE, clinical and subclinical and EDs among males and females warrants the invention of programs that may successfully prevent augmentation of risk factors related to the development of EDs (Hammerle, Huss, Ernst, & Bürger, 2016; Limbers, Cohen, & Gray, 2018; Mitchison et al., 2020; Ortega--Luyando et al., 2015; Sparti, Santomauro, Cruwys, Burgess, & Harris, 2019; Torstveit, Aagedal-Mortensen, & Stea, 2015).

Established risk factors for DE and ED replicated in several studies are perceived appearance pressure, thin- and muscular appearance

internalization, appearance comparison, body dissatisfaction, weight and shape concerns, dissatisfaction with muscularity, muscle building behaviors and dieting (Girard, Chabrol, & Rodgers, 2018; Girard, Rodgers, & Chabrol, 2018; Rodgers, Ganchou, Franko, & Chabrol, 2012; Rodgers, McLean, & Paxton, 2015; Rodgers et al., 2020; Stice & van Ryzin, 2019). Moreover, low self-esteem, depression and anxiety also act as risk factors for DE and EDs (Cruz-Sáez, Pascual, Włodarczyk, & Echeburúa, 2020; Maraldo, Zhou, Dowling, & Vander Wal, 2016; McClelland, Robinson, Potterton, Mountford, & Schmidt, 2020; Pearson et al., 2017). Studies also suggests that reducing appearance pressure, appearance internalization, and comparison will result in reduced body dissatisfaction (Rodgers et al., 2015) and prevent the onset of EDs (Stice & van Ryzin, 2019).Protective factors for ED development is suggested as a new paradigm in the prevention of ED (Levine & Smolak, 2016;

* Corresponding author:

¹ Present address: Regional Department for Eating Disorders, Oslo University Hospital

https://doi.org/10.1016/j.mhp.2021.200225 Received 13 June 2021; Received in revised form 13 September 2021; Available online 28 October 2021 2212-6570/© 2021 Published by Elsevier GmbH.

E-mail address: kmengen@nih.no (K.M.E. Svantorp-Tveiten).

Piran, 2015). Protective factors include high self-esteem, body image flexibility, body appreciation and self-compassion (Gurung, Sampath, Soohinda, & Dutta, 2019; Halliwell, 2013; Maraldo et al., 2016; Meland, Breidablik, Thuen, & Samdal, 2021; Rogers, Webb, & Jafari, 2018). Features protective factors have in common are that they facilitate constructive coping mechanisms, self-care and emphasize the focus on body functionality rather that appearance (Levine & Smolak, 2016). However, protective factors are less studied in relation to ED prevention (Levine & Smolak, 2016; Piran, 2015).

Universal ED prevention programs show promising findings in adolescents as most programs are successful in improving at least one established risk- or protective factor for ED development (Le, Barendregt, Hay, & Mihalopoulos, 2017; Schwartz et al., 2019; Stice, Shaw, & Marti, 2007; Watson et al., 2016). Despite promising findings in universal ED prevention in general, most studies include girls only (Kusina & Exline, 2019; Levine, 2021). Studies recruiting mixed gender populations often show that boys benefit less than girls from such interventions (Schwartz et al., 2019; Warschburger & Zitzmann, 2018; Wilksch & Wade, 2013). However, only one universal, mixed gender ED prevention program using a randomized controlled design included adolescents above the age of 16 (Eickman et al., 2018), and two studies had a younger mean age, but included 15-16 year old adolescents in their sample (Agam-Bitton, Abu Ahmad, & Golan, 2018; Mora et al., 2015). The rationale for recruiting younger samples in universal prevention is that one should intervene before the age of 14-15 where ED risk factors increase to a level that may need professional attention (Stice & van Ryzin, 2019). However, the risk for ED development increases through adolescence where the mean age of ED onset is approximately 18 years (Volpe et al., 2016). This leaves a possible gap for universal prevention that until now has been understudied. In addition, it has been argued that universal prevention also includes features from targeted or selected prevention programs as a proportion of the participants already experience increased ED risk or suffer from an ED (Schwartz et al., 2019). This emphasizes one of the advantages of universal prevention as being both preventive and health promotive and may benefit participants independent of risk status (Schwartz et al., 2019; Stice & Shaw, 2004).

Several reviews have summarized hallmarks of successful universal ED prevention programs .(Kusina & Exline, 2019; Le et al., 2017; Schwartz et al., 2019; Stice et al., 2007; Watson et al., 2016; Yager, Diedrichs, Ricciardelli, & Halliwell, 2013) It's recommended that universal ED prevention programs are 1) led by a professional, 2) consist of multiple and interactive sessions, 3) targets media literacy, and 4) apply a model of change creating cognitive dissonance.

However, the efficacy of universal ED prevention programs may be improved by adapting intervention content to better target more current challenges in older adolescents' lives (Anderson & Jiang, 2018; Rodgers et al., 2020; Steinsbekk et al., 2021). The first area of improvement is related to the raising popularity of "new" appearance ideals focusing on a fit and toned appearance with extremely low body fat percentage (Wiklund, Jonsson, Coe, & Wiklund, 2017). Such ideals may enhance appearance internalization, comparison and negative body image (Dignard & Jarry, 2021; Jarman, Marques, McLean, Slater, & Paxton, 2021), and thereby increase the risk for DE, ED and muscle building behaviors (Rodgers et al., 2020). Especially in adolescent boys, the use of supplements, such as protein and creatine is highly prevalent and predicts negative body image and drive for muscularity (Yager & McLean, 2020; Yager & O'Dea, 2014). The use of muscle building supplements has been suggested as an important target of interventions aiming to prevent negative body image, particularly in boys (Yager &McLean, 2020; Yager & O'Dea, 2014). To our knowledge, no programs have targeted the athletic and fit body ideal in a mixed gender setting, and only two programs aiming to prevent muscle building supplements have been carried out for regular high school students in a universal or school-based setting (Lucidi et al., 2017; Yager, McLean, & Li, 2019).

A second arena for improving prevention programs addresses the

Mental Health & Prevention 24 (2021) 200225

major societal changes in communication and social influence, that has evolved from non-interactive media and commercials to a high number of different interactive social media platforms where almost 90 % of older adolescents report being online almost constantly (Anderson & Jiang, 2018). This growth makes social media an important domain of social influence acting as an arena for appearance comparison (Jarman et al., 2021; Rodgers et al., 2020) and unhealthy lifestyle and fitness inspiration (Sabbagh, 2019; Tiggemann & Zaccardo, 2016). To our knowledge, no previous universal intervention has targeted social media usage and social media literacy in a universal ED prevention program.

The present study complements existing research by investigating the immediate and 12-month follow-up effects of a universal schoolbased intervention. We hypothesized that a multicomponent, health promotion intervention (Sundgot-Borgen et al., 2018) targeting social media usage and literacy, body image awareness, social comparison, self-esteem, lifestyle, and lifestyle literacy. would reduce risk- and enhance protective factors for ED development in girls and boys with effects that sustain over time.

2. Materials and methods

2.1. Participants and procedure

In August 2016, all public and private high schools in the Norwegian counties Oslo and Akershus were asked to take part in the study. The request, together with the study information was presented to the school principals and administrators. In total, 30 out of the 50 eligible schools agreed to participate.

We arranged a meeting at each school, and all students were thoroughly informed of the study aims and the implications of participation. The students subsequently received an electronic information letter, and an informed consent letter together with the questionnaires. Fig. shows the school and participant flow at all measurement points. A total of 4,149 students aged 16-18 years and attending the 12th grade was eligible for inclusion from the 30 consenting schools. The decision of only including the 12th grade was made in consultation with the school principals who expressed limited time resources to include all grades in the study. in order to proceed. After baseline, all students who completed the posttest questionnaire were offered a movie ticket (valued at \$15). Due to limited funding, we were only able to invite participants who had consented and partially answered the baseline questionnaire to the posttest. Additional funding made it possible to reinvite all those who had consented at baseline for the 3-, and 12-month follow-up. A total of 1.228 adolescents were included in the effect analyses, as they responded at both baseline and on at least one follow-up measure. All questionnaires were completed electronically outside school hours using the web-based survey tool Survey XACT developed by Ramboll, Norway.

2.2. Randomization

The schools were randomly allocated to either the intervention (k=14) or control group (k=16) to equalize school size and to capture the urban-rural dimension, ensuring that all regions in the catchment area were included. A cluster randomized design with 1:1 ratio was applied to minimize contamination biases within schools. Each school represented an individual cluster to reduce the diffusion of effects due to information crossover between intervention and control students. The randomization was performed by a professional outside the research team.

2.3. The healthy body image (HBI) intervention

The universal and school-based intervention aim to reduce ED sympomatology through the promotion of students' critical understanding of the influence of social- and mass media and peers. The

Mental Health & Prevention 24 (2021) 200225

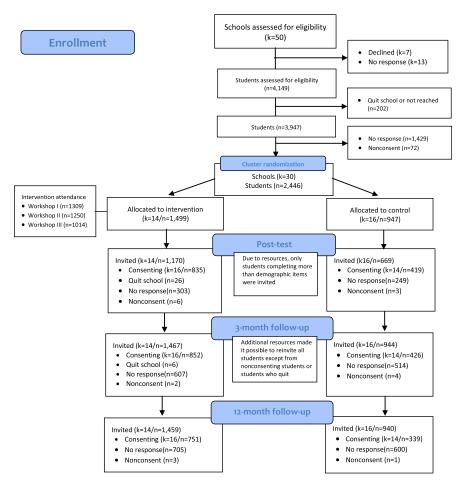


Fig. 1. Study flow, number of consenting participants, dropouts/nonresponders, and measurement time points. k=number of clusters, n=number of participants

intervention involved three 90-minute workshops including group and peer discussions, reflection, lectures, and short video clips.

The first workshop had a main theme of body image and included topics such as body image awareness, peer and family influences, appearance and social comparison, self-esteem and social media. The aim was to increase the students' awareness of what made them feel good about their body making them more able to take constructive actions to fill their daily life with positive influences, and to reflect upon how their own behavior could influence their peers' body image and self-esteem. The second workshop expanded content from the first workshop with a specific focus of social media. The objective was to make the students aware of how they could act and take responsibility for what type of content they got exposed to and how to make social media a positive social arena for themselves. We also aimed to increase the students' awareness of how themselves influenced their peers on social media making them critical about what content they posted, "shared" commented and "liked". The final workshop had an overarching theme of lifestyle and included topics such as exercise, supplement use and nutrition. The aims were to increase the students' literacy towards health information in social- and mass media, and to increase their understanding of how exercise and nutrition could be beneficial in improving their body experience. To achieve this, the workshop facilitators provided student-active tasks where they reflected upon how physical activity and healthy eating habits made them feel. A final aim was to discuss how social- and mass media make lifestyle a profitable industry, and to refute myths related to supplement use, nutrition and exercise. A comprehensive outline of the methodological and theoretical rationale for the HBI is described in the protocol paper (Sundgot-Borgen et al., 2018). On average, each workshop included 60 students; however, for practical reasons, workshop size varied between schools. The first and fourth authors, two women, headed the intervention. The workshops were obligatory for all students, as the intervention content reflected regular school curriculum and the different subjects' learning objectives. Workshop attendance (adherence to the intervention) was recorded for every workshop by the intervention facilitators. The intervention was held from September to December 2016, with an approximately three-week time interval occurring between each workshop. Several measures were taken to maximize intervention fidelity and reliability. The same two professionals worked as a pair both in the preparation phase and during all workshops at every school and were highly coordinated about how to make minor practical adjustments in naturalistic contexts. Materials and presentations were developed prior to intervention start. The materials and presentation provided a rigid and systematic overview of the content and topics to target and discuss

for each workshop. The intervention was piloted by the two professionals. All students and staff taking part in the pilot test were asked to provide information on areas of improvement. In addition, the pilot study was video recorded allowing for further refinement of content and delivery style.

2.4. Outcome measures

The main outcome variable was *ED sympomatology* and was measured by an empirically derived brief version (Friborg, Reas, Rosenvinge, & Ro, 2013) of the Eating disorder Examination Questionnaire (EDEQ) (Fairburn & Beglin, 2008). The EDEQ-11 is found to be a suitable measure of overall ED sympomatology (Friborg et al., 2013). The scale consists of 11 items scored on a seven-point Likert scale ranging from 0 to 6 were higher scores represent more severe ED sympomatology. All items are summed, and an average score was calculated. The Cronbach's alfa in our sample was .91 and .94 for boys and girls, respectively.

A summary of secondary outcome measures, instruments and internal consistency are presented in Table 1.

2.5. Statistical analyses

All analyses were performed using IBM SPSS statistics version 24.

Table 1

List of instruments included as secondary outcomes.

Instrument	Concept	Scale description	Cronbach's alpha boys/ girls
Rosenberg Self- esteem scale (Rosenberg, 1965)	Global self-worth	10-items, Likert scale (0-4), negative worded items are reversed, sum score. Higher score represents higher self- esteem	090/.92
SCL-10 (Strand, Dalgard, Tambs, & Rognerud, 2003)	Mental distress (symptoms of anxiety and depression)	10-items, Likert scale (1-4), average score. Higher score indicates more mental distress.	.89/.90
BIAAQ (Sandoz, Wilson, Merwin, & Kate Kellum, 2013)	Body image flexibility. Ability to constructively cope with negative emotions and situations challenging body image	12 items, Likert scale (1-7), negative worded items are reversed, sum score. Higher score represents more body image flexibility.	.85/.92
SATAQ-4 (Schaefer et al., 2015)	Societal and interpersonal aspects of appearance ideals subscales; thin and muscular internalization and media pressure	14 (5 + 5 + 4) items, Likert scale (1-5), average score. Higher scores equal greater experience of pressure and internalization.	.8594/.91- .95
DLS (Smolak & Murnen, 2008)	Drive for leanness. Degree of drive towards attaining	6 items, Likert scale (1-6), average score. Higher score indicates more drive for leanness.	.86/.86
Supplement use	Protein, creatine and diet aids use	a standalone items asking about the weekly frequency of use. Likert scale (0-7). Higher scores represent more frequent use.	

SCL-10 = Hopkins symptom checklist 10, BIAAQ = Body image action and acceptance questionnaire, SATAQ-4 = Societal attitudes towards appearance questionnaire 4, DLS = Drive for leanness scale

The adequacy of the randomization procedure was tested with independent t- or chi-square tests examining whether group differences on the outcome variables at baseline were non-significant.

Cases without baseline or any follow-up data were defined as dropouts, otherwise retained. All baseline demographic measures correlating significantly with dropout status (Spearman's rho = > .19) were included as a covariate if significant in the final regression model. All analyses were intention-to-treat as all eligible participants with at least one post or follow-up assessment were included.

Due to several layers of dependency in the different outcome data, a linear mixed regression model (West, 2009) was specified. Dependency within the school clusters was accounted for by adding school as a random factor, whereas dependency between the repeated measures was accounted for by fitting a compound symmetry matrix to the residual matrices. The analysis is also robust against missing data because it analyzes all available data owing to the maximum likelihood function (restricted type used). To account for an imperfect randomization and to increase the statistical power, the baseline score of the outcome variable was added as a covariate. Fixed factors included group (mean difference between the intervention and control groups), time (mean change across the three measurement times), gender (mean difference between girls and boys), group \times time (mean intervention difference at certain measurement occasions), group \times gender (mean intervention difference between boys and girls) and group \times time \times gender (mean intervention difference at specific measurement occasions depending on gender). Type III F-tests were performed, and alpha values of < .05 were required. Hypothesized group differences observed at specific measurement times were examined as planned comparison tests (LSD). The weekly frequency of supplement use was recoded as follows: 1 (never) = 0, 2 (1-2 times per week) = 1.5, 3 (3-4 times per week) = 3.5, 4 (5-6 times per week) = 5.5 and 5 (every day) = 7.

The results are expressed as absolute numbers (n) and percentages (%) for categorical data and model estimated means including standard errors (SEs) and standard deviations (SDs) for continuous data. Effect sizes were calculated as standardized mean differences (or Cohen's $d = \frac{\text{estimated mean difference}}{\text{observed pooled SD}}$ and interpreted as negligible, small, moderate, or large when d = < .20, .20 - .49, .50 - .79, or > .79, respectively (Cohen, 1988). The power calculation used an α level of .05 and an average within-cluster sample size of 70 students. For each group, 10 clusters were needed to achieve a statistical power of 81 %. The total required sample size was calculated as 10 × 2 groups × 70 students in each cluster, resulting in 1,400 students.

2.6. Ethics

The study met the intent and requirements of the Health Research Act and the Helsinki declaration and was approved by the Regional Committee for Medical and Health Research Ethics (2016/142). The study was further enrolled in the international database of controlled trials, www.clinicaltrials.gov (ID: PRSNCT02901457). Students at consenting schools who did not want to participate in the study (i.e. not answer the questionnaires) did also receive the HBI intervention as the HBI content was founded in the subject curriculum.

3. Results

The response rate at baseline was 60 % of potential students with a higher number of girls than boys (girls 58 %, boys 42 %, p = <.01). Some significant differences in baseline variables between dropouts and responders were observed (p = <0.01). Control boy dropouts consumed more protein (1.71 vs. .97), creatine (1.50 vs. .69), diet aids (.86 vs. .19) per week than control boy responders, respectively. Control girl dropouts consumed more protein (.55 vs. .20) and creatine (.20 vs. .04) per week than control girl responders, respectively. No differences in psychometric variables were observed between dropouts and responders.

Table 2 presents workshop attendance in boys and girls who were included in the effect analysis of the main outcome (ED sympomatology). Demographic characteristics for the whole sample, and baseline and 12-months scores for outcome variables for participants included in the effect analyses are found in Table 3.

3.1. ED sympomatology

A significant overall *group, time* and *gender* effect was found for ED sympomatology (Table 4) with post hoc comparisons showing that the intervention group scored significantly lower than the control group at the 3- and 12-month follow-ups (Table 5). The intervention effect was moderated by *gender* (*group* × *gender*), as girls benefitted from the intervention (p = <.001, d = .21) and boys did not (p = .470, d = .05) (Table 5).

3.2. Secondary outcomes

For self-esteem, a significant group \times time effect was present (Table 4) as the control group had a small decrease whereas the intervention group had an increase in their score at the 12-month follow-up (Table 5).

A significant main effect of *group* was found for mental distress (Table 4) as the intervention group scored more favorably on mental distress than the control group (p = .035, d = .10). The intervention group maintained their mental distress over time while the control group increased their scores (*group* × *time* p = < .001, d = .20). Significant differences in mental distress between the intervention and control group were present at the 12-month follow-up (Table 5).

For body image flexibility, a significant $group \times time \times gender$ effect was observed (Table 4) as girls from the intervention group increased their body image flexibility from the posttest to the 12-month follow-up (p = .001, d = .16) while control girls significantly decreased their scores between the 3- and 12-month follow-up (p = .004, d = .21) (Table 6). The 3-month effect observed in boys faded to the 12-month follow-up.

A group \times gender effect was observed for thin internalization (Table 4) with a larger effect for girls (p = <.001, d = .24) than for boys (p = .052, d = .15). This effect was additionally moderated by *time* as a group \times gender \times time effect was present. The immediate effect in boys faded whereas the effect among girls sustained across the entire 12-month follow-up time span (Table 6).

A significant main effect was found for muscular internalization (Table 4) as intervention students scored lower than control students (p = .001, d = .15; Table 4). However, post-hoc comparisons revealed only 12-month effect in girls (Table 6).

A significant interaction between *group* \times *gender* was observed for media pressure (Table 5) as effects were observed at all measurement timepoints in girls only (Table 6).

A significant main effect was found for drive for leanness (Table 4) as the intervention group had lower scores than the control group at all measurement time points (p = .003, d = .12) (Table 5).

For protein supplement use, a significant group $\times \textit{time} \times \textit{gender}$ effect

Table 2

Workshop attendance among intervention boys and girls included in the effect analysis on ED sympomatology. Presented as percentage, and number of participants parenthesized.

	Boys (n = 276)	Girls ($n = 590$)
Attended at least one workshop	94.2 (260)	95.3 (562)
Attended all three workshops	64.5 (178)	57.5 (339)
Attended two workshops	25.4 (70)	29.7 (175)
Attended only one workshop	5.8 (16)	8.1 (48)
Attended the first workshop	88.0 (243)	88.6 (523)
Attended the second workshop	87.0 (240)	85.4 (504)
Attended the third workshop	73.6 (203)	65.8 (388)
Did not attend any workshops	5.8 (16)	4.7 (28)

was present (Table 4) where the weekly frequency of protein supplement use in intervention boys remained stable while it increased for control boys across the 12-month follow-up period (p = .045, d = .28) with significant group differences found at the 3- and 12-month followups (Table 6).

A significant group \times time \times gender was also present for weekly frequency of creatine supplement use (Table 4) as boys from the control group increased their creatine supplement use to the 12-month follow-up (p = .006, d = .35) with significant between group differences found at the 3- and 12-month follow-ups (Table 6). No main or interaction effects were observed for diet aid use.

4. Discussion

The aim of the HBI was to reduce risk and enhance protective factors for EDs in adolescent boys and girls. Our findings lend partial support for the universal impact of the HBI intervention being effective in addressing most of the risk and protective factors for ED development with sustained and even strengthened effects one year after the intervention. Both boys and girls benefited from the intervention; however, a tendency towards stronger and effects were present in girls.

Baseline levels of ED sympomatology in girls where higher compared to normative values of ED sympomatology previously reported in Norwegian and Swedish adolescents (Mantilla & Birgegård, 2016; Reas, Øverås, & Rø, 2012) and young adults (Reas et al., 2012). Fortunately, all boys reduced their ED sympomatology score over the follow-up period suggesting a decrease in ED risk. The reduction in ED sympomatology observed in boys is not surprising and may be explained by pubertal changes such as weight gain and increased muscle mass which brings boys closer to the male appearance ideal (McCabe, Ricciardelli, & Finemore, 2002), and increased circulating testosterone in post pubertal boys decreasing ED risk (Culbert, Burt, McGue, Iacono, & Klump, 2009). One may debate that it could be difficult to reduce ED sympomatology exceeding the natural developmental trajectory. Especially considered that boys in general had low scores on ED sympomatology at baseline raising the issue of floor effects leaving little room for improvement (Stice & Shaw, 2004). Our results on ED sympomatology align with two previous intervention programs (Wilksch et al., 2014; Wilksch & Wade, 2009). In contrast, one other intervention study has successfully reduced ED sympomatology in boys (Wade, Davidson, & O'Dea, 2003). These previous studies have thus included younger adolescents which may influence comparability as boys in early adolescence are less likely to have gone through puberty and may exist in a different sociocultural milieu than older adolescent boys.

The moderate effect size found in girls 12-months after the intervention gives hope for lasting effects in ED sympomatology in girls. The finding is promising as ED risk is found to increase from adolescence to early adulthood in girls (Slane, Klump, McGue, & Iacono, 2014) as the pubertal changes during puberty bring girls further away from the ideal body. Moreover, biological changes during puberty affect the genetic influence on ED development in girls (Culbert et al., 2009; Klump, Perkins, Burt, McGue, & Iacono, 2007) resulting in a post-pubertal increase in ED risk (Klump et al., 2007). The HBI intervention did not target ED sympomatology directly. The observed effect in girls is likely influenced by improvements in other factors targeted in the intervention, such as self-esteem, body image flexibility, appearance internalization, and media pressure.

A promising finding was the intervention effect in self-esteem and mental distress in both boys and girls at the 12-month follow-up. The reduced mental distress observed in the intervention students raises additional support for the HBI intervention as a health promotive and preventive intervention (Stice, Gau, Rohde, & Shaw, 2017). The reduced mental distress is also highly relevant considering the cross-sectional and longitudinal increase in mental distress observed the past two decades (Bakken, 2018; Kleppang, Thurston, Hartz, & Hagquist, 2019; Potrebny et al., 2019).

Table 3

Sample characteristics and 12-month follow-up score for participants included in the effect analyses shown as the mean and standard deviation (SD) or percentage and number of observations (N).

	Boys				Girls			
	N	Intervention	Ν	Control	N	Intervention	Ν	Control
Age (yrs.)	332	16.77 (.46)	175	16.73 (.49)	664	16.76 (.49)	324	16.78 (.48)
BMI (kg/m ²)	332	21.58 (2.64)	175	21.84 (3.16)	664	21.41 (2.79)	324	21.48 (3.11)
Parental income > \$104,000, % (n)	332	48.8 (162)	175	44.0 (77)	664	34.9 (232)	324	25.5 (83)
Immigrant status % (n)	332	13.3 (44)	175	17.1 (30)	664	13.9 (92)	324	17.8 (58)
Paternal university education % (n)	332	76.8 (255)	175	64.0 (112)	664	72.9 (484)	324	63.4 (206)
Maternal university education % (n)	332	79.8 (265)	175	64.6 (113)	664	74.8 (497)	324	70.8 (230)
Eating disorder sympomatology								
Baseline	276	.97 (1.08)	131	1.14 (1.16)	590	2.38 (1.58)	276	2.68 (1.70)
12-month	155	.69 (.90)	67	.68 (.75)	436	1.59 (1.51)	177	2.44 (1.83)
Self-esteem								
Baseline	263	33.00 (5.63)	123	32.72 (6.37)	574	29.50 (5.97)	259	28.41 (6.50)
12-month	142	33.86 (6.00)	61	32.72 (6.95)	399	31.03 (6.11)	163	28.11 (7.41)
Mental distress								
Baseline	279	1.64 (.58)	134	1.77 (.62)	595	2.12 (.73)	261	2.25 (.78)
12-month	150	1.49 (.62)	65	1.72 (.75)	407	1.93 (.68)	166	2.23 (.78)
Body image flexibility								
Baseline	320	70.16 (9.35)	169	68.84	649	58.34 (15.32)	311	57.41
				(11.05)				(16.53)
12-month	173	70.65 (11.31)	83	67.72	449	63.03 (16.00)	195	56.51
				(12.66)				(19.43)
Media pressure								
Baseline	281	2.08 (1.13)	135	2.15 (1.17)	596	3.15 (1.25)	283	3.28 (1.27)
12-month	151	1.89 (1.03)	64	2.06 (1.09)	420	2.90 (1.27)	170	3.37 (1.23)
Thin internalization								
Baseline	281	2.48 (0.93)	135	2.63 (.92)	596	3.27 (1.07)	283	3.41 (1.14)
12-month	151	2.06 (.88)	64	2.26 (.79)	420	2.79 (1.13)	170	3.28 (1.19)
Muscular internalization								
Baseline	281	3.23 (1.11)	135	3.37 (1.03)	596	3.01 (1.09)	283	2.98 (1.05)
12-month	151	2.77 (1.06)	64	3.08 (1.09)	420	2.68 (1.03)	170	2.73 (1.09)
Drive for leanness scale								
Baseline	332	3.58 (1.02)	175	3.70 (1.09)	664	3.49 (1.00)	324	3.42 (1.06)
12-month	180	3.63 (1.01)	86	3.86 (.99)	467	3.37 (1.00)	202	3.56 (1.03)
Protein supplement use % (n)								
Baseline	294	22.8 (67)	137	30.7 (42)	613	6.9 (42)	286	7.3 (21)
12-month	158	8.9 (14)	68	29.4 (20)	440	5.0 (22)	185	5.4 (10)
Creatine supplement use % (n)								
Baseline	294	10.5 (31)	137	17.5 (24)	613	2.3 (14)	286	2.4 (7)
12-month	158	3.1 (9)	68	9.7 (9)	440	1.3 (8)	185	1.6 (3)
Diet aid use % (n)								
Baseline	294	5.4 (16)	137	8.0 (11)	613	3.9 (24)	286	4.5 (13)
12-month	158	1.0 (3)	68	1.4 (1)	440	2.4 (15)	185	1.6 (3)
Weekly frequency of protein supplement use (0-7)								
Baseline	294	.86 (1.83)	137	1.01 (1.80)	613	.21 (.93)	286	.23 (.98)
12-month	158	.56 (1.50)	68	.96 (1.77)	440	.26 (1.13)	185	.14 (.76)
Weekly frequency of creatine supplement use (0-								
7)								
Baseline	294	.46 (1.48)	137	.74 (1.82)	613	.07 (.56)	286	.04 (.30)
12-month	158	.25 (1.14)	68	.52 (1.46)	440	.05 (.47)	185	.02 (.19)
Weekly frequency of diet aid use (0-7)								
Baseline	294	.25 (1.16)	137	.24 (.95)	613	.10 (.60)	286	.10 (.60)
12-month	158	.06 (.59)	68	.02 (.18)	440	.08 (.60)	185	.05 (.19)

BMI = body mass index, immigrants = two foreign born parents, ED sympomatology = eating disorder pathology- Significant differences between the intervention and control groups are highlighted in bold.

The sleeper effect observed may be explained by the need for time to elaborate on the intervention content and implement skills and routines before it can facilitate a further change in outcomes. In addition, immediate improvements in other psychological variables may have facilitated a change in self-esteem and mental distress, such as social media usage (Rodgers et al., 2020), body image and ED sympomatology (Meland et al., 2021; Puccio et al., 2017). Sleeper effect may also be partially explained by delays in the improvements in peer environment, where change in (e.g.) social comparison, appearance conversation, fat talk and peer appearance focus need time to mature and develop before it results in change in the outcomes.

Several aspects of adolescent self-esteem development are important when interpreting the results. The small increase in self-esteem observed in the intervention group could be the result of a natural developmental course. In both girls and boys, self-esteem development follows a reversed u-shaped curve through life where it increases from childhood to early adolescence where it then remains stable, possibly explained by more rapid fluctuations due to external contingencies (Crocker & Wolfe, 2001). During late adolescence, self-esteem becomes less contingent and continues to increase into to midlife before it decreases in older age and elderly (Orth, Erol, & Luciano, 2018). Lastly, the intervention effect in mental distress and self-esteem may relate to baseline difference between intervention and control group in socioeconomic status which is a strong predictor of mental health development (Kivimäki et al., 2020; Orth & Robins, 2014).

Our lack of lasting effect with respect to body image flexibility are promising compared to one previous study finding no effect of an internet based universal prevention program on body image flexibility (Rodgers et al., 2018). Importantly, they did not include gender as a moderator in the analysis and the proportion of boys was small. In

Table 4

Type III test showing main and interaction effects for group, time and gender for all outcome variables adjusted for baseline outcome scores.

	Group			Group x Ti	Group x Time			ender		Group x Ti	ne x Gend	er
	df	F	р	df	F	Р	df	F	р	df	F	р
Eating disorder sympomatology	41.87	8.90	.005	1895.40	2.20	.111	1197.50	3.90	.048	1895.90	1.28	.279
Self-esteem	27.98	11.79	< .001	1858.55	4.17	.022	1216.86	.23	.628	1859.73	.07	.928
Mental distress	33.75	4.76	.036	1881.96	8.68	< .001	1283.49	.04	.846	1882.83	.23	.792
Body image flexibility	22.20	18.63	< .001	2104.43	2.04	.131	1307.67	.27	.602	2104.80	4.48	.011
Media pressure	31.02	16.42	< .001	1963.22	.18	.836	1132.52	4.39	.036	1963.20	.07	.934
Thin internalization	38.84	20.94	< .001	1936.98	.02	.979	1290.61	4.23	.040	1937.68	.78	.460
Muscular internalization	35.44	12.92	.001	1938.00	1.75	.175	1306.63	.47	.492	1938.75	1.37	.255
Drive for leanness	36.94	9.77	.003	2118.03	.03	.967	1477.63	.45	.501	2119.61	.86	.423
Protein	32.06	5.11	.031	1924.36	1.56	.210	1070.81	11.73	.001	1925.55	3.49	.031
Creatine	19.33	2.06	.167	1891.91	8.43	< .001	1122.31	2.34	.127	1.892.46	7.77	< .001
Diet aids	809.07	.06	.808	1585.40	1.00	.367	809.11	.90	0.343	1585.35	.31	.737

Group = intervention vs. control, Time = measurement timepoint, gender = boys vs. girls, Protein, Creatine and Diet aids = weekly frequency of use. Significant effects are highlighted in bold.

Table 5

Difference in outcome scores between intervention and control group showed as mixed model estimated marginal mean scores and standard errors (SEs) and effect size, Cohen's d (*d*). Adjusted for baseline outcome scores. Outcomes where the effect was moderated by gender are printed in grey font color.

	Intervention		Control		Mean difference (SE)	Р	d
	N	Mean (SE)	N	Mean (SE)			
Eating disorder	sympomatology (covari	ate: 2.02)					
Posttest	753	1.68 (.04)	360	1.79 (.05)	11 (.07)	.093	
3-month	664	1.70 (.04)	303	1.86 (.06)	16 (.07)	.022	.17
12-month	578	1.52 (.04)	244	1.79 (.06)	27 (.07)	.001	.27
Self-esteem (cov	variate: 30.33)						
Posttest	456	31.23 (.22)	739	30.39 (.27)	.84 (.35)	.020	.15
3-month	390	30.71 (.23)	654	30.10 (.30)	.62 (.37)	.103	
12-month	305	31.74 (.24)	562	30.03 (.32)	1.71 (.40)	<.001	.33
Mental distress	(covariate: 2.01)						
Posttest	754	1.86 (.03)	347	1.86 (.03)	.00 (.04)	.993	
3-month	661	1.82 (.03)	292	1.88 (.03)	06 (.04)	.179	
12-month	557	1.82 (.03)	231	2.00 (.03)	18 (.04)	<.001	.31
	kibility (covariate: 61.7						
Posttest	778	63.44 (.43)	366	61.75 (.60)	1.70 (.74)	.026	.14
3-month	740	63.90 (.45)	352	61.26 (.61)	2.65 (.76)	.001	.22
12-month	622	64.28 (.48)	278	60.83 (.69)	3.45 (.83)	<.001	.30
Media pressure	(covariate 2.86)						
Posttest	777	2.55 (.04)	372	2.75 (.05)	21 (.06)	.002	.20
3-month	687	2.59 (.04)	312	2.70 (.06)	20 (9.07)	.006	.19
12-month	571	2.57 (.04)	234	2.82 (.06)	246 (.08)	.002	.24
	ation (covariate: 3.07)			()			
Posttest	777	2.65 (.03)	372	2.90 (.05)	20 (.09)	<.001	.26
3-month	687	2.62 (.04)	312	2.87 (.05)	15 (.10)	<.001	.26
12-month	571	2.61 (.04)	234	2.85 (.06)	11 (.11)	.001	.26
	alization (covariate 3.				,		
Posttest	777	2.75 (.04)	372	2.96 (.05)	204 (.06)	.002	.20
3-month	687	2.73 (.04)	312	2.99 (.05)	26 (.07)	<.001	.26
12-month	571	2.76 (.04)	234	2.89 (.06)	13 (.07)	.065	
	ess (covariate: 3.50)	21/0 (101)	201	2.05 (100)	110 (107)	1000	
Posttest	785	3.48 (.04)	381	3.63 (.05)	15 (.06)	.012	.16
3-month	756	3.52 (.04)	371	3.69 (.05)	17 (.06)	.008	.17
12-month	624	3.56 (.04)	287	3.73 (.05)	17 (.06)	.013	.18
		ent use (covariate: .37)	207	0.70 (100)	(100)	1010	
Posttest	769	.33 (.04)	377	.37 (.06)	05 (.07)	.461	
3-month	690	.32 (.04)	318	.53 (.06)	21 (.07)	.005	.20
12-month	598	.39 (.04)	253	.50 (.06)	10 (.08)	.213	.20
		ent use (covariate: .17)	200	.00 (.00)	110 (100)	.210	
Posttest	769	.18 (.03)	377	.12 (.04)	06 (.06)	.291	
3-month	690	.15 (.03)	318	.32 (.05)	17 (.06)	.008	.20
12-month	598	.15 (.03)	253	.26 (.05)	10 (.06)	.123	.20
	icy of diet aids use (cov		200	.20 (.00)	.10 (.00)		
Posttest	769	.04 (.02)	377	.07 (.03)	03 (.04)	.442	
3-month	690	.06 (.02)	318	.08 (.03)	03 (.04)	.472	
12-month	598	.08 (.02)	253	.08 (.03)	.03 (.04)	.377	
12-1101101	370	.03 (.02)	233	.03 (.03)	.03 (.07)	.377	

Posttest = after intervention, SE = standard error of the estimated, d = Cohen's d. Significant effects are highlighted in bold.

contrast, intervention girls increased their body image flexibility relative to control girls who decreased their body image flexibility resulting in a 12-month effect among girls. Our findings suggest that the intervention girls increased their capacity to constructively cope with challenging perceptions, emotions, beliefs and thoughts without compromising chosen personal values. The increase in body image flexibility in girls may have reduce their risk of developing EDs, as it may protect them from engaging in DE behaviors to cope with stressful

Mental Health & Prevention 24 (2021) 200225

Table 6

Post-hoc comparisons with gender as moderator. Scores are presented as mixed model estimated marginal mean scores and standard error (SE) and effect size, Cohen's
d (d), for boys and girls. Adjusted for baseline outcome scores. Gender was included as moderator and the analyses were not stratified by gender.

Boys Interv	ention Control		trol Mean difference (SE)				Girls Interv	vention	Contr	ol	Mean difference (SE)		
Ν	Mean (SE)	Ν	Mean (SE)	(02)	Р	d	Ν	Mean (SE)	Ν	Mean (SE)	(02)	Р	d
240	1.56	115	1.63	07 (.10)	.481		513	1.81	245	1.96	.15 (.07)	.042	.1
196	1.62	88	1.69	06 (.11)	.583		468	1.78	215	2.04	.26 (.08)	.001	.2
155	1.43	67	1.55	12 (.12)	.343		423	1.61	177	2.02	.41 (.08)	<.001	.5
	(.07)		(.05)					(.04)		(.00)			
226	31.36	230	30.70	.66 (.51)	.195		230	31.09	509	30.08	1.02 (.38)	.010	.2
189	30.43	201	29.85	.58 (.57)	.310		201	31.00	453	30.34	.66 (.40)	.102	
142	31.99	163	30.41	1.59 (.62)	.011	.38	163	31.48	399	29.66	1.82 (.42)	<.001	.3
	(.36)		(.52)					(.25)		(.34)			
235	1.80	116	1.78	02 (.06)	.752		519	1.92	231	1.94	.02 (.05)	.681	
196	1.77	88	1.82	.05 (.05)	.444		465	1.87	204	1.94	.07 (.05)	.160	
150	1.74	65	1.94	.20 (.05)	.009	.38	407	1.89	166	2.07	.17 (.05)	.001	.3
	(.05)		(.06)					(.03)		(.04)			
247	63.65 (.70)	124	62.21 (.96)	-1.44 (1.18)	.223		531	63.23 (.49)	242	61.28 (.70)	-1.95 (.85)	.024	.1
225	64.00	115	60.37	-3.64 (1.22)	.003	.34	515	63.80	237	62.14	-1.65 (.86)	.057	
173	63.62	83	61.79	-1.83 (1.37)	.181		449	64.92	195	59.87	-5.08 (.92)	<.001	.4
	(100)		(1110)					(102)		(,, 0)			
244	2.35	120	2.43	.08 (.11)	.449		244	2.74	120	3.07	.33 (.08)	<.001	.3
201	2.38	91	2.48	.10 (.12)	.150		201	2.79	91	3.09	.30 (.08)	<.001	.3
151	2.36	64	2.51	.14 (.13	.291		151	2.78	64	3.13	.35 (.09)	<.001	.3
	(.08)		(.11)					(.05)		(.07)			
244	2.52	120	2.72	.20 (.09)	.029	.24	533	2.78	252	3.08	.30 (.07)	<.001	.3
201	2.51	91	2.66	.15 (.10)	.140		486	2.74	221	3.09	.35 (.07)	<.001	.4
151	2.53	64	2.64	.11 (.11)	.341		420	2.69	170	3.06	.37 (.08)	<.001	.4
	(.07)		(.03)					(.04)		(.00)			
244	2.78	120	3.06	.28 (.09)	.003	.34	244	2.72	120	3.06	.28 (.09)	.064	
201	2.82	91	3.13	.30 (.10)	.003	.38	201	2.64	91	3.13	.30 (.10)	.004	.2
151	2.78	64	2.88	.10 (.11)	.370		151	2.73	64	2.88	.11 (.13)	.033	.1
	(.06)		(.09)					(.04)		(.06)			
257	3.55	127	3.70	15 (.09)	.089		528	3.41	254	3.57	16 (.06)	.018	.1
231	3.64	122	3.81	16 (.09)	.065		525	3.40	249	3.57	17 (.07)	.014	.1
175	(.05) 3.71	86	(.07) 3.80	09 (1.00)	.347		449	(.04) 3.42	201	(.05) 3.66	24 (.07)	.001	.2
	(.06)		(.08)					(.01)		(.05)			
	N 240 196 155 226 189 142 235 173 247 201 151 244 201 151 244 201 151	(SE) 240 1.56 (.06) 196 1.62 (.06) 155 1.43 (.07) 226 31.36 (.31) 189 30.43 (.33) 142 31.99 (.36) 235 1.80 (.04) 196 1.77 (.04) 150 1.74 (.05) 247 63.65 (.70) 255 64.00 (.73) 173 63.62 (.80) 201 2.38 (.06) 201 2.36 (.08) 244 2.52 (.06) 201 2.51 (.06) 151 2.53 (.07) 244 2.52 (.06) 201 2.51 (.06) 151 2.78 (.06) 201 2.82 (.06) 151 2.78 (.06) 257 3.55 (.05) 231 3.64 (.05) 205 3.71	N Mean (SE) N 240 1.56 (.06) 115 (.06) 156 1.62 (.06) 88 155 1.43 (.07) 67 226 31.36 (.31) 230 135 1.43 (.07) 201 142 31.99 (.36) 163 235 1.80 (.04) 116 150 1.74 (.05) 65 247 63.65 (.73) 124 255 64.00 (.07) 115 173 63.62 (.06) 83 244 2.35 (.06) 91 151 2.36 (.08) 64 244 2.52 (.06) 91 151 2.63 (.07) 64 201 2.51 (.06) 91 151 2.78 (.06) 64 201 2.78 (.06) 127 257 3.55 (.05) 127 253 3.64 (.05) 127 254 3.57 127	N Mean (SE) N Mean (SE) 240 1.56 (.06) 115 (.06) 1.63 (.08) 196 1.62 (.06) 88 (.07) 1.63 (.09) 155 1.36 (.07) 230 (.07) 30.70 (.41) 189 30.43 (.33) 201 (.41) 29.85 (.05) 142 31.99 (.04) 163 (.04) 30.41 (.51) 235 1.80 (.04) 116 (.05) 1.78 (.04) 150 1.74 (.05) 65 1.94 (.06) 247 63.65 (.77) 124 (.06) 62.21 (.06) 254 64.00 (.77) 115 (.06) 6.07 (.10) 173 63.62 (.06) 124 (.06) 2.43 (.09) 201 2.38 (.06) 91 (.13) 2.48 (.06) 211 2.36 (.06) 64 2.51 (.08) 151 2.52 (.06) 120 (.06) 3.06 (.08) 151 2.78 (.06) 122 (.08) 3.13 (.08) 151 2.78 (.06) 127 (.07) 3.70 (.07) 213 3.54 (.05) 127 (.07) <t< td=""><td>N Mean (SE) N Mean (SE) N Mean (SE) 240 1.56 (.06) 115 1.63 (.08) 07 (.10) (.09) 196 1.62 (.06) 88 1.69 (.09) 06 (.11) 155 1.36 (.07) 67 1.55 (.09) 12 (.12) 226 31.36 (.03) 230 30.70 (.41) 66 (.51) (.41) 189 30.43 201 29.85 (.52) 58 (.57) 142 31.99 163 30.41 1.59 (.62) 142 31.99 163 .041 .05 150 1.77 88 1.82 (.06) .05 (.05) 150 1.74 (.05) 65 1.94 (.06) .20 (.05) 163 51.4 62.21 (.06) -1.44 (1.18) 225 64.00 115 60.37 (.09) -1.83 (1.37) 173 63.62 83 61.79 (.07) -1.83 (1.37) 163 2.43 (.06) .08 (.11) .10 (.12) 151 2.36 64</td><td>N Mean (SE) N Mean (SE) 07 (10) .481 240 1.56 (.06) 115 1.63 (.08) 07 (10) .481 196 1.62 88 1.69 (.09) 06 (11) .583 155 1.47 6.7 1.55 (.09) .12 (12) .343 226 31.36 230 30.70 (.41) .66 (.51) .195 142 31.99 163 30.41 (.47) .58 (.57) .310 142 31.99 163 30.41 (.05) .59 (.62) .011 150 1.77 (.09) 88 1.82 (.06) .05 (.05) .444 150 1.74 (.05) 65 1.94 (.06) .05 (.05) .444 150 1.74 (.05) 61.99 .1.44 (1.18) .223 163 0.41 (.96) .1.83 (1.37) .181 173 63.62 83 61.79 .183 (1.37) .181 244 2.52 (.06) 120 2.43 (.06) .10 (.12) .</td><td>N Mean (SE) N Mean (SE) P d 240 1.56 (.06) 115 (.06) 1.63 (.09) -07 (.10) (.06) .481 583 -383 196 1.62 (.06) 88 1.69 (.09) -06 (.11) .583 125 1.43 (.31) 67 1.55 (.47) -12 (.12) .343 226 31.36 (.33) 201 29.85 (.47) -58 (.57) .310 142 31.99 163 30.41 (.66) 1.59 (.62) .011 .38 225 1.80 116 1.78 (.06) -02 (.06) .752 </td><td>N Mean (SE) N Mean (SE) P d N 240 1.56 (.06) 115 1.63 (.08) 07 (.10) .481 513 196 1.62 88 1.69 (.09) 06 (.11) .583 .468 155 1.43 (.07) 67 1.55 (.47) .12 (.12) .343 .23 226 31.36 (.31) 230 (.47) .66 (.51) .195 .230 142 31.99 163 3.041 1.59 (.62) .011 .38 163 235 1.80 116 1.78 (.66) .02 (.06) .752 .519 142 31.99 163 .30.41 .159 (.62) .011 .38 163 150 1.77 88 1.82 (.06) .05 (.05) .444 .465 150 1.74 65 1.94 (.06) .20 (.05) .009 .38 131 224 63.62 83 61.79 .364 (1.22) .003 .34 515</td><td>N Mean (SE) N Mean (SE) P d N Mean (SE) 240 1.56 (SE) 1.55 (C8) 1.55 (C8) 1.63 (C9) -07 (10) .481 5.13 1.81 (C4) 196 1.62 (C9) 88 1.69 (C9) -06 (11) .583 468 1.78 (C4) 155 1.43 (C9) 67 1.55 (C9) -12 (12) .343 423 1.61 (C4) 226 31.36 (C3) 201 2.985 .58 (.57) .310 201 3.1.09 (C3) 142 31.99 163 3.0.41 1.59 (.62) .011 .38 163 31.49 (C3) 142 31.99 163 3.0.41 1.59 (.62) .011 .38 163 31.49 (C3) 143 31.99 163 3.0.41 .59 (.62) .011 .38 163 31.49 (C3) 150 1.77 88 1.82 .05 (.05) .444 .455 1.87 (C3) 150 1.77 88 1.82</td><td>N Mean (SE) P d N Mean (SE) P d N Mean (SE) N 240 1.55 1.15 1.63 (.06) 1.62 (.06) 115 1.63 (.07) -07 (.10) .481 (.58) 513 1.81 (.04) 245 (.04) 155 1.43 (.07) 67 1.55 (.07) -06 (.11) .583 .468 (.22) 1.61 (.04) 777 226 31.36 (.31) 220 (.31) 200 (.32) 30.70 (.67) .66 (.51) .195 (.32) 201 31.00 (.23) 31.00 (.25) 31.00 (.25) 31.00 (.25) 31.00 (.25) 31.00 (.25) 31.00 (.25) 31.00 (.25) 31.00 (.25) 31.00 (.25)</td></t<> <td>N Mean N Mean (SE) P d N Mean (SE) N Mean (SE) 240 1.56 1.15 1.63 (.06) -07 (.10) .481 -513 1.81 2.45 1.96 (.04) 196 1.62 88 1.63 -0.7 (.10) .481 -423 1.61 1.78 2.15 2.04 196 1.62 88 1.63 -0.7 (.10) .481 -423 1.61 1.78 2.02 121 3.136 201 203 30.70 66 (.51) .195 -201 31.00 453 30.34 189 30.43 201 292 .51 .310 -235 .310 .241 .3100 453 .30.34 142 1.39 1.61 1.78 -02 (.06) .752 -310 .241 .241 .241 .241 .241 .241 .241 .241 .241 .241 .241 .241 .241 .241 .241</td> <td>N Mean N Mean N Mean P d N Mean N Mean 240 1.56 115 1.63 -07 (10) 441 513 1.61 245 1.96 1.56 (06) 160 1.62 88 1.69 -06 (11) 583 468 1.78 215 2.04 2.6 (08) 155 1.60 0.77 1.53 12 (12) .343 423 1.04 1.77 2.02 .41 (08) 122 31.36 220 31.36 20.73 .66 (5.1) .195 .20 31.00 453 .03.4 .66 (40) 142 31.99 163 30.41 1.59 (.62) .011 .38 163 31.48 399 29.66 .82 (.42) 142 31.99 163 30.41 1.59 (.62) .011 .38 163 31.48 399 29.66 .82 (.42) 142 31.99 165 1.94</td> <td>N Mgan N Mgan N Mgan P d N Mgan N Mgan Mgan P 240 1.66 115 1.63 -07 (.10) .481 -07 1.08 1.04 -0.66 1.09 .001 .042 .046</td>	N Mean (SE) N Mean (SE) N Mean (SE) 240 1.56 (.06) 115 1.63 (.08) 07 (.10) (.09) 196 1.62 (.06) 88 1.69 (.09) 06 (.11) 155 1.36 (.07) 67 1.55 (.09) 12 (.12) 226 31.36 (.03) 230 30.70 (.41) 66 (.51) (.41) 189 30.43 201 29.85 (.52) 58 (.57) 142 31.99 163 30.41 1.59 (.62) 142 31.99 163 .041 .05 150 1.77 88 1.82 (.06) .05 (.05) 150 1.74 (.05) 65 1.94 (.06) .20 (.05) 163 51.4 62.21 (.06) -1.44 (1.18) 225 64.00 115 60.37 (.09) -1.83 (1.37) 173 63.62 83 61.79 (.07) -1.83 (1.37) 163 2.43 (.06) .08 (.11) .10 (.12) 151 2.36 64	N Mean (SE) N Mean (SE) 07 (10) .481 240 1.56 (.06) 115 1.63 (.08) 07 (10) .481 196 1.62 88 1.69 (.09) 06 (11) .583 155 1.47 6.7 1.55 (.09) .12 (12) .343 226 31.36 230 30.70 (.41) .66 (.51) .195 142 31.99 163 30.41 (.47) .58 (.57) .310 142 31.99 163 30.41 (.05) .59 (.62) .011 150 1.77 (.09) 88 1.82 (.06) .05 (.05) .444 150 1.74 (.05) 65 1.94 (.06) .05 (.05) .444 150 1.74 (.05) 61.99 .1.44 (1.18) .223 163 0.41 (.96) .1.83 (1.37) .181 173 63.62 83 61.79 .183 (1.37) .181 244 2.52 (.06) 120 2.43 (.06) .10 (.12) .	N Mean (SE) N Mean (SE) P d 240 1.56 (.06) 115 (.06) 1.63 (.09) -07 (.10) (.06) .481 583 -383 196 1.62 (.06) 88 1.69 (.09) -06 (.11) .583 125 1.43 (.31) 67 1.55 (.47) -12 (.12) .343 226 31.36 (.33) 201 29.85 (.47) -58 (.57) .310 142 31.99 163 30.41 (.66) 1.59 (.62) .011 .38 225 1.80 116 1.78 (.06) -02 (.06) .752	N Mean (SE) N Mean (SE) P d N 240 1.56 (.06) 115 1.63 (.08) 07 (.10) .481 513 196 1.62 88 1.69 (.09) 06 (.11) .583 .468 155 1.43 (.07) 67 1.55 (.47) .12 (.12) .343 .23 226 31.36 (.31) 230 (.47) .66 (.51) .195 .230 142 31.99 163 3.041 1.59 (.62) .011 .38 163 235 1.80 116 1.78 (.66) .02 (.06) .752 .519 142 31.99 163 .30.41 .159 (.62) .011 .38 163 150 1.77 88 1.82 (.06) .05 (.05) .444 .465 150 1.74 65 1.94 (.06) .20 (.05) .009 .38 131 224 63.62 83 61.79 .364 (1.22) .003 .34 515	N Mean (SE) N Mean (SE) P d N Mean (SE) 240 1.56 (SE) 1.55 (C8) 1.55 (C8) 1.63 (C9) -07 (10) .481 5.13 1.81 (C4) 196 1.62 (C9) 88 1.69 (C9) -06 (11) .583 468 1.78 (C4) 155 1.43 (C9) 67 1.55 (C9) -12 (12) .343 423 1.61 (C4) 226 31.36 (C3) 201 2.985 .58 (.57) .310 201 3.1.09 (C3) 142 31.99 163 3.0.41 1.59 (.62) .011 .38 163 31.49 (C3) 142 31.99 163 3.0.41 1.59 (.62) .011 .38 163 31.49 (C3) 143 31.99 163 3.0.41 .59 (.62) .011 .38 163 31.49 (C3) 150 1.77 88 1.82 .05 (.05) .444 .455 1.87 (C3) 150 1.77 88 1.82	N Mean (SE) P d N Mean (SE) P d N Mean (SE) N 240 1.55 1.15 1.63 (.06) 1.62 (.06) 115 1.63 (.07) -07 (.10) .481 (.58) 513 1.81 (.04) 245 (.04) 155 1.43 (.07) 67 1.55 (.07) -06 (.11) .583 .468 (.22) 1.61 (.04) 777 226 31.36 (.31) 220 (.31) 200 (.32) 30.70 (.67) .66 (.51) .195 (.32) 201 31.00 (.23) 31.00 (.25) 31.00 (.25) 31.00 (.25) 31.00 (.25) 31.00 (.25) 31.00 (.25) 31.00 (.25) 31.00 (.25) 31.00 (.25)	N Mean N Mean (SE) P d N Mean (SE) N Mean (SE) 240 1.56 1.15 1.63 (.06) -07 (.10) .481 -513 1.81 2.45 1.96 (.04) 196 1.62 88 1.63 -0.7 (.10) .481 -423 1.61 1.78 2.15 2.04 196 1.62 88 1.63 -0.7 (.10) .481 -423 1.61 1.78 2.02 121 3.136 201 203 30.70 66 (.51) .195 -201 31.00 453 30.34 189 30.43 201 292 .51 .310 -235 .310 .241 .3100 453 .30.34 142 1.39 1.61 1.78 -02 (.06) .752 -310 .241 .241 .241 .241 .241 .241 .241 .241 .241 .241 .241 .241 .241 .241 .241	N Mean N Mean N Mean P d N Mean N Mean 240 1.56 115 1.63 -07 (10) 441 513 1.61 245 1.96 1.56 (06) 160 1.62 88 1.69 -06 (11) 583 468 1.78 215 2.04 2.6 (08) 155 1.60 0.77 1.53 12 (12) .343 423 1.04 1.77 2.02 .41 (08) 122 31.36 220 31.36 20.73 .66 (5.1) .195 .20 31.00 453 .03.4 .66 (40) 142 31.99 163 30.41 1.59 (.62) .011 .38 163 31.48 399 29.66 .82 (.42) 142 31.99 163 30.41 1.59 (.62) .011 .38 163 31.48 399 29.66 .82 (.42) 142 31.99 165 1.94	N Mgan N Mgan N Mgan P d N Mgan N Mgan Mgan P 240 1.66 115 1.63 -07 (.10) .481 -07 1.08 1.04 -0.66 1.09 .001 .042 .046

Table 6 (continued)

	Boys Interv	Boys Intervention		ol	Mean difference (SE)				Girls Intervention		ol	Mean difference (SE)		
	N	Mean (SE)	Ν	Mean (SE)	()	Р	d	Ν	Mean (SE)	Ν	Mean (SE)	()	Р	d
		.41 (.06)		.50 (.90)					.24 (.04)		.25 (.06)			
3-month	202	.39 (.07)	93	.83 (.09)	47 (.12)	<.001	.50	452	.27 (.04)	215	.22 (.06)	.05 (.08)	.531	
12-month	158	.42 (.07)	68	.77 (.09)	35 (.13)	.020	.43	440	.35 (.05)	185	.23 (.07)	.12 (.08)	.178	
Weekly frequency of creatine supplement use (covariate: .17)														
Posttest	248	.31 (.05)	120	.19 (.07)	.12 (.09)	.203		521	.06 (.04)	257	.06 (.05)	.00 (.07)	.992	
3-month	202	.23	93	.53	30 (.09)	.003	.40	452	.08 (.04)	215	.11 (.06)	03 (.07)	.703	
12-month	158	.22	68	.45 (.08)	23 (.11)	.045	.32	440	.08 (.04)	185	.08 (.06)	.00 (.07)	.979	
Weekly frequency of diet aids use (covariate: .12)														
Posttest	248	.02 (.03)	120	.05 (.05)	03 (.05)	.531		521	.08 (.02)	257	.09 (.03)	01 (.04)	.695	
3-month	202	.03 (.04)	93	.10 (.05)	07 (.06)	.261		452	.09 (.02)	215	.07 (.03)	.02 (.04)	.631	
12-month	158	.06 (.04)	68	.04 (.06)	.02 (.07)	.814		440	.10 (.02)	185	.05 (.04)	.05 (.04)	.185	

SE = standard error of the estimate, d = Cohen's d. Significant effects are highlighted in bold.

cognitions challenging their body image (Rogers et al., 2018; Wendell, Masuda, & Le, 2012). Increasing adolescent's literacy towards unhealthy appearance ideals, discussing truths and myths related to idealized lives, diets, and exercise as well as equipping them with skills to handle negative exposures and stressors, may have facilitated lasting improvements in body image flexibility in girls.

The girls in our sample experienced more thin internalization compared to previously reported scores for young women (Schaefer, Burke, & Thompson, 2019). Fortunately, intervention girls reduced their thin internalization relative to the control girls. The effect on thin internalization and perceived pressure is positive and has most likely contributed to the reduced ED sympomatology in girls. This finding is highly relevant as elevated thin internalization or experienced appearance pressure is present in almost half of adolescent girls who later develop an ED (Stice & van Ryzin, 2019).

Fortunately, both control and intervention boys decreased their thin internalization and media pressure scores. The lack of 12-month effect in both internalization, media pressure, and ED sympomatology reflects the theories explaining how change in perceived media pressure could facilitate reduced ED sympomatology through reduced appearance internalization (Schaefer, Rodgers, Thompson, & Griffiths, 2021). Our results are in contrast to previous universal interventions creating improvements in general internalization (Gonzalez, Penelo, Gutierrez, & Raich, 2011; Sharpe, Schober, Treasure, & Schmidt, 2013; Wilksch, Tiggemann, & Wade, 2006) and media pressure (Warschburger & Zitzmann, 2018). However, these studies have assessed general internalization and not thin or muscular internalization in particular and have included a younger sample than this present study.

Girls baseline scores on drive for leanness and muscular internalization underline that the athletic, muscular and lean appearance ideals and strives are not only relevant to boys. Our findings suggest that also targeting internalization of a wider range of appearances, not only thin internalization, may be beneficial when aiming to reduce ED risk in girls. Previous research has concluded that drive for leanness compromises of elements from both drive for thinness and drive for muscularity, and thus represents a unique dimension of body image (Smolak & Murnen, 2008). Therefore one could suggest that the reduction in both thin and muscular internalization observed in our study has facilitated a reduction in drive for leanness in girls (Tod, Edwards, & Hall, 2013). The HBI intervention created an *overall* effect on muscular and athletic internalization and drive for leanness as gender did not significantly moderate the intervention effect. The post-hoc comparisons, revealed, however, no 12-month effect on muscular internalization or drive for leanness in boys. Our results are still promising for muscular internalization even if the effect faded 12-months after the intervention due to a reduction in muscular internalization among control boys. The non-significant post-hoc comparisons with respect to muscular reinternalization and drive for leanness may also be partially explained by low statistical power as gender did not moderate the effect.

In theory, improvements in muscular internalization and drive for leanness could in turn facilitate change in supplement use, if such use is motivated by appearance or muscularity enhancement reasons. The 12month effect on protein and creatine supplement use in boys may be partially related to the small improvements observed for muscular internalization and drive for leanness (Rodgers et al., 2020), and by the intervention content which aimed to increase knowledge and literacy towards nutrition and supplement advertisement. Such content may also be relevant to boys who use supplements for other reasons than appearance (e.g. performance or "because their friends do"). The stable scores on protein and creatine supplement use in intervention boys are fortunate, as one would expect an increase among boys as they age (Bartee, Grandjean, Dunn, Eddy, & Wang, 2004; Whitehouse & Lawlis, 2017), as observed among control boys. Importantly, control boys and girls who were characterized as dropouts consumed significantly more protein, creatine and dieting aids than control responders. Therefore, the fact that we found any improvements among boys were somewhat surprising, yet fortunate. In contrast to one previous study in girls (Austin, Field, Wiecha, Peterson, & Gortmaker, 2005) no improvement was observed for diet aids use. This is unfortunate, but aligned with current knowledge that universal prevention rarely show sustained effects in preventing DE or ED behaviors (Le et al., 2017). The results in boys may also be influenced by dropout status as control boy dropouts

consumed diet aids more often than control boy responders. Floor effects may also be present for supplement and diet aids use in girls and diet aids use in boys.

4.1. Strengths and limitations

Strengths to this study were the clustered randomized controlled design, equal number of control and intervention schools, and an equalization of error variance in questionnaire responses. The students represented wide ranges of socioeconomic and demographic backgrounds strengthening the study generalizability. Moreover, the large sample size provided adequate statistical power to detect both immediate and distal main effects. The benefit of a longitudinal design was, however, diminished as moderator analyses were hampered by a loss of power at the 12-month follow-up in boys. The statistical methods used to investigate the intervention effect may be considered a strength as individuals who missed one or two follow up-assessments were still included in the analyses. Another strength was the inclusion of baseline scores and school cluster as covariates (Smith, 2012), which could have compensated for the observed demographic and socioeconomic differences between the intervention and the control group. Challenges related to the validity and reliability of intervention delivery remain unaddressed since facilitator protocol adherence was not measured.

4.3. Implications and future research

The effect sizes raise issues of clinical importance. However, baseline outcome scores in universal prevention and health promotion interventions rarely reach a clinical level (Franko, Cousineau, Rodgers, & Roehrig, 2013). Additionally, even small changes in mental health outcomes in universal health promotion interventions may result in important changes at population level (Huppert, 2009). Gender differences in effects may be related to factors such as facilitators' gender, where only using female facilitators might have influenced relevance and credibility for boys, and the intervention setting and learning trajectories which might favor girls preferences and developmental stage (Honigsfeld & Dunn, 2003; Van Houtte, 2004). In addition, taking these factors into consideration. Further replication of our findings is necessary to prove the efficiency of the HBI program. Also, the inclusion of a longer follow-up period could determine if effects fade or increase over time. Clinical interviews should be performed to investigate if the HBI intervention is successful in reducing ED onset, which will help determining the clinical relevance of the HBI intervention. Lastly, future studies should aim to perform the assessments within the school hours to prevent unnecessary dropout.

5. Conclusion

The HBI intervention was successful in reducing risk and enhancing protective factors for ED development with sustained effects found at 12-month follow-up. The HBI intervention was equally successful in increasing self-esteem and reducing mental distress in girls and boys.

Conflict of Interest

None

Funding

This work was supported by the DAM foundation (2016/F076521), through the Norwegian Woman's Public Health Association (H1/2016). A commercial sponsor (TINE AS) supported the study after the study protocol was published but was not involved in data collection, data analysis, or the writing of the present paper.

Acknowledgments

The authors thank all participating schools and students.

Supplementary materials

Supplementary material associated with this article can be found, in the online version, at doi:10.1016/j.mhp.2021.200225.

References

- Agam-Bitton, R., Abu Ahmad, W., & Golan, M. (2018). Girls-only vs. mixed-gender groups in the delivery of a universal wellness programme among adolescents: A cluster-randomized controlled trial. *PLoS One*, *13*(6), Article e0198872. https://d
- Anderson, M., & Jiang, J. (2018), Teens, social media & Technology 2018, Retrieved from. Austin, S. B., Field, A. E., Wiecha, J., Peterson, K. E., & Gortmaker, S. L. (2005). The impact of a school-based obesity prevention trial on disordered weight-control
- behaviors in early adolescent girls. Archives of pediatrics & adolescent medicine, 159 (3), 225-230, http li 159 3 2 se://doi.or 0 1001/arch (3), 223–230. https://doi.org/10.1007/netpeartoriol.com/ Bakken, A. (2018). Ung i Oslo 2018 (NOVA: 6/18). Retrieved from https://oda.oslomet.
- no/oda-xmlui/bitstream/handle/20.500.12199/5133/Ny-Nettutgave-Ung-i-Oslo-
- 250-264 Crocker, J., & Wolfe, C. T. (2001). Contingencies of self-worth. Psychological review, 108
- (3), 593
- Cruz-Sáez, S., Pascual, A., Wlodarczyk, A., & Echeburúa, E. (2020). The effect of body dissatisfaction on disordered eating: The mediating role of self-esteem and negative affect in male and female adolescents. *Journal of health psychology*, 25(8), /doi/pdf/10.1177/13591 1098-1108. Retrieved from https://journals.sagepub.co
- Culbert, K. M., Burt, S. A., McGue, M., Iacono, W. G., & Klump, K. L. (2009). Puberty and the genetic diathesis of disordered eating attitudes and behaviors. Journal of abnormal psychology, 118(4), 788. Retrieved from https://www.ncbi.nlm.nih
- mc/articles/FMC2762672/pdf/milms-199400.pdf.
 Dignard, N. A. L., & Jarry, J. L. (2021). The "Little Red Riding Hood effect:" Fitspiration is just as bad as thinspiration for women's body satisfaction. *Body Image, 36*, 201–213. https://doi.org/10.1016/j.bodyim.2020.11.012
 Eickman, L., Betts, J., Pollack, L., Bozsik, F., Beauchamp, M., & Lundgren, J. (2018). Randomized controlled trial of REbE1: A peer education program to promote positive body image, healthy eating behavior, and empowerment in teens. *Eating disorders, 26* (20.1072.109) (2), 127-142
- rburn, C. G., & Beglin, S. (2008). Eating disorder examination questionnaire. Cognitive behaviour therapy and eating disorders, 309, 313. Franko, D. L., Cousineau, T. M., Rodgers, R. F., & Roehrig, J. P. (2013). BodiMojo:
- Interpretation of the second secon
- Friborg, O., Reas, D. L., Rosenvinge, J. H., & Ro, O. (2013). Core pathology of eating disorders as measured by the Eating Disorder Examination Questionnaire (EDE-Q): the predictive role of a nested general (g) and primary factors. *International journal of*
- methods in psychiatric research, 22(3), 195–203. https://doi.org/10.1002/mpr.1389 Girard, M., Chabrol, H., & Rodgers, R. F. (2018). Support for a Modified Tripartite Dual Pathway Model of Body Image Concerns and Risky Body Change Behaviors in French Young Men. Sex Roles, 78(11), 799-809. https://doi.org/10.1007/s11199-017
- Girard, M., Rodgers, R. F., & Chabrol, H. (2018). Prospective predictors of body dissatisfaction, drive for thinness, and muscularity concerns among young women in France: A social transformation of the social social
- Gonzalez, M., Penelo, E., Gutierrez, T., & Raich, R. M. (2011). Disordered eating Forman, M., Corco E., Guerrez, F., & Kart, K. M. (2017). Disordered eding prevention programme in schools: a 30-month follow-up. European eating disorders review, 19(4), 349–356. https://doi.org/10.1002/erv.1102
 Gurung, U. N., Sampath, H., Soohinda, G., & Dutta, S. (2019). Self-esteem as a protective
- of Indian Association for Child & Adolescent Mental Health, 15(2).
- Halliwell, E. (2013). The impact of thin idealized media images on body satisfaction: Does body appreciation protect women from negative effects? Body Image, 10(4),
- 509–514. https://doi.org/10.1016/j.bodyim.2013.07.004 Hammerle, F., Huss, M., Ernst, V., & Bürger, A. (2016). Thinking dimensional: prevalence of DSM-5 early adolescent full syndrome, partial and subthreshold early disord in a cross-sectional survey in German schools. *BMJ Open*, 6(5), Article e010843.
- In a closs-sectional survey in vernal schools. *Biol Open*, 0(3), Alticle e010493. https://doi.org/10.1136/bmjopen-2015-010843
 Herpertz-Dahlmann, B., Dempfle, A., Konrad, K., Klasen, F., Ravens-Sieberer, U., & Group, B. S. (2015). Eating disorder symptoms do not just disappear: the implications of adolescent eating-disordered behaviour for body weight and mental health in young adulthood. *Eur Child Adolesc Psychiatry*, 24(6), 675–684.
- Initiation in young automoto La Change House Faylondary, 27(6), 073–067.
 Honigsfeld, A., & Dunn, R. (2003). High School Male and Female Learning-Style Similarities and Differences in Diverse Nations. *The Journal of Educational Research*, 96(4), 195-206. https://doi.org/10.1080/002206703095

- Huppert, F. A. (2009). A New Approach to Reducing Disorder and Improving Well-Being. Perspectives on psychological science, 4(1), 108–111. https://doi.org/10.1111/j.1745-6004.000.0100
- Jarman, H. K., Marques, M. D., McLean, S. A., Slater, A., & Paxton, S. J. (2021). Social media, body satisfaction and well-being among adolescents: A mediation model of appearance-ideal internalization and comparison. *Body Image*, 36, 139–148. https:// doi.org/10.1016/j.tbc/mtm.2020.11.005
- doi.org/10.1016/j.bodyim.2020.11.005
 Keski-Rahkonen, A., & Mustelin, L. (2016). Epidemiology of eating disorders in Europe: prevalence, incidence, comorbidity, course, consequences, and risk factors. *Current* opinoin in psychiatry, 29(6), 340–345.
 Kivimäki, M., Batty, G. D., Pentti, J., Shipley, M. J., Sipilä, P. N., Nyberg, S. T., ...
- Kivimäki, M., Batty, G. D., Pentti, J., Shipley, M. J., Sipilä, P. N., Nyberg, S. T., ... Virtanen, M. (2020). Association between socioeconomic status and the development of mental and physical health conditions in adulthood: a multi-cohort study. *The Lancet Public Health*, 5(3), e140–e149.
- Kleppang, A. L., Thurston, M., Hartz, I., & Hagquist, C. (2019). Psychological distress among Norwegian adolescents: Changes between 2001 and 2009 and associations with leisure time physical activity and screen-based sedentary behaviour. *Scandinavian journal of public health*, 47(2), 166–173. https://doi.org/10.1177/ 1403494817716374
 Klump, K. L., Perkins, P. S., Burt, S. A., McGue, M., & Iacono, W. G. (2007). Puberty
- Klump, K. L., Perkins, P. S., Burt, S. A., McGue, M., & Iacono, W. G. (2007). Puberty moderates genetic influences on disordered eating. *Psychological medicine*, 37(5), 627.
- Kusina, J. R., & Exline, J. J. (2019). Beyond body image: A systematic review of classroom-based interventions targeting body image of adolescents. Adolescent Research Review 4(3): 292–311.
- Le, L. K., Barendregt, J. J., Hay, P., & Mihalopoulos, C. (2017). Prevention of eating disorders: A systematic review and meta-analysis. *Clinical psychology review, 53*, 46–59. https://doi.org/10.1016/j.erg/10.1016/j.gov.001
- 46-58. https://doi.org/10.1016/j.cpr.2017.02.001
 Levine, M. P. (2021). Prevention of eating disorders: 2020 in review. *Eating disorders*, 1–17.
- Levine, M. P., & Smolak, L. (2016). The role of protective factors in the prevention of negative body image and disordered eating. *Eating disorders*, 24(1), 39–46. https:// doi.org/10.1080/10640266.2015.1113826
- Limbers, C. A., Cohen, L. A., & Gray, B. A. (2018). Eating disorders in adolescent and young adult males: prevalence, diagnosis, and treatment strategies. Adolescent health, medicine and theraewatics. 9, 111–116. https://doi.org/10.2147/AIMIT.5147480
- Lucidi, F., Mallia, L., Alivernini, F., Chirico, A., Manganelli, S., Galli, F., ... Zelli, A. (2017). The Effectiveness of a New School-Based Media Literacy Intervention on Adolescents' Doping Attitudes and Supplements Use. *Frontiers in Psychology*, 8(749). https://doi.org/10.3380/fpsys.2017.00749
- Mantilla, E. F., & Birgegård, A. (2016). Eating disorder examination questionnaire: Norms and clinical reference data from adolescent boys and girls in Sweden. *Beychingresemb*, 293 156–165. https://doi.org/10.1016/10.3022
- Psychiatry research, 239, 156–162. https://doi.org/10.1016/j.psychres.2016.03.02 Maraldo, T. M., Zhou, W., Dowling, J., & Vander Wal, J. S. (2016). Replication and extension of the dual pathway model of disordered eating: The role of fear of negative evaluation, suggestibility, rumination, and self-compasion. *Eating behaviors*, 23, 187–194. https://doi.org/10.1016/j.eatbeh.2016.10.008
- McCabe, M. P., Ricciardelli, L. A., & Finemore, J. (2002). The role of puberty, media and popularity with peers on strategies to increase weight, decrease weight and increase muscle tone among adolescent boys and girls. *Journal of psychosomatic research*, 52 (3), 145–153. https://doi.org/10.1016/S0022-3999(01)00272-0
- (G), 105-105 (K), Robinson, L., Potterton, R., Mountford, V., & Schmidt, U. (2020). Symptom trajectories into eating disorders: A systematic review of longitudinal, nonclinical studies in children/adolescents. *European Psychiatry*, 63(1), e60. https:// doi.org/10.1192/j.eurpsy.2020.55
- Meland, E., Breidablik, H. J., Thuen, F., & Samdal, G. B. (2021). How body concerns, body mass, self-rated health and self-esteem are mutually impacted in early adolescence: a longitudinal cohort study. *BMC Public Health*, 21(1), 496. https://doi. org/10.1186/s12889-021-10553-x
- Mitchison, D., Mond, J., Bussey, K., Griffiths, S., Trompeter, N., Lonergan, A., ... Hay, P. (2020). DSM-5 full syndrome, other specified, and unspecified eating disorders in Australian adolescents: prevalence and clinical significance. *Psychological medicine*, 50(6), 981–990. https://doi.org/10.1017/s0033291719000898
- Mora, M., Penelo, E., Gutierez, T., Espinoza, P., Gonzalez, M. L., & Raich, R. M. (2015). Assessment of two school-based programs to prevent universal eating disorders: media literacy and theatre-based methodology in Spanish adolescent boys and girls. *ScientificWorldJournal.*, Article 328753. https://doi.org/10.1155/2015/328753. 2015.
- Ortega-Luyando, M., Alvarez-Rayón, G., Garner, D. M., Amaya-Hernández, A., Bautista-Díaz, M. L., & Mancilla-Díaz, J. M. (2015). Systematic review of disordered eating behaviors: Methodological considerations for epidemiological research. *Revista Mexicana de Trastornos Alimentarios*, 6(1), 51–63. https://doi.org/10.1016/j. rmta.2015.06.001
- Orth, U., Erol, R. Y., & Luciano, E. C. (2018). Development of self-esteem from age 4 to 94 years: A meta-analysis of longitudinal studies. *Psychological bulletin*, 144(10), 1045.
- Orth, U., & Robins, R. W. (2014). The development of self-esteem. *Current directions in psychological science*, 23(5), 381–387.
 Pearson, C. M., Miller, J., Ackard, D. M., Loth, K. A., Wall, M. M., Haynos, A. F., &
- Peatson, C. M., Minet, J., Ackato, D. M., Dutt, K. A., Wali, M. M., Tayluos, A. F., & Neumark-Sxtainer, D. (2017). Stability and change in patterns of eating disorder symptoms from adolescence to young adulthood. *International Journal of Eating Disorders*, 50(7), 748–757. Retrieved from https://onlinelibrary.wiley.com/doi/pd fdirect/10.1002/eat.22692?download=true.
 Piran, N. (2015). New possibilities in the prevention of eating disorders: The introduction
- Piran, N. (2015). New possibilities in the prevention of eating disorders: The introduction of positive body image measures. *Body Image*, 14, 146–157.

- Potrebny, T., Wilum, N., Haugstvedt, A., Sollesnes, R., Torsheim, T., Wold, B., & Thuen, F. (2019). Health complaints among adolescents in Norway: A twenty-year perspective on trends. *PLoS One*, 14(1). e0210509. Retrieved from https://www.nc bi.nlm.nlb.gov/nmc/articles/PMC6326500/ondf/pone.0210509.ndf.
- Duccio, F., Piuler-Yivzkiewicz, M., Youssef, G., Mitchell, S., Byrne, M., Allen, N., & Krug, I. (2017). Longitudinal bi-directional effects of disordered eating, depression and anxiety. *European Eating Disorders Review*, 25(5), 351–358. Retrieved from http s://onlinelibrary.wiley.com/doi/odifdirect/10.1002/erv.25257download-true.
- Reas, D. L., Øverås, M., & Rø, Ø. (2012). Norms for the Eating Disorder Examination Questionnaire (EDE-Q) among high school and university men. *Eating disorders*, 20 (5), 437–443. Retrieved from https://www.tandfonline.com/doi/pdf/10.1080/10 640266.2012.715523?needAccess=true.
- Rodgers, R. F., Donovan, E., Cousineau, T., Yates, K., McGowan, K., Cook, E., ... Franko, D. L. (2018). BodiMojo: Efficacy of a mobile-based intervention in improving body image and self-compassion among adolescents. *Journal of youth and* adolescence, 47(2), 1362–1372
- adolescence, 47(7), 1363–1372.
 Rodgers, R. F., Ganchou, C., Franko, D. L., & Chabrol, H. (2012). Drive for muscularity and disordered eating among French adolescent boys: A sociocultural model. *Body Image*, 9(3), 318–323.
 Rodgers, R. F., McLean, S. A., & Paxton, S. J. (2015). Longitudinal relationships among
- Rodgers, R. F., McLean, S. A., & Paxton, S. J. (2015). Longitudinal relationships among internalization of the media ideal, peer social comparison, and body dissatisfaction: Implications for the tripartite influence model. *Developmental psychology*, 51(5), 706.
- Rodgers, R. F., Slater, A., Gordon, C. S., McLean, S. A., Jarman, H. K., & Paxton, S. J. (2020). A biopsychosocial model of social media use and body image concerns, disordered eating, and muscle-building behaviors among adolescent girls and boys. *Journal of youth and adolescence*, 49(2), 399–409. Retrieved from https://link.spring er.com/content/pdf/10.1007/s10964-019-01190-0.pdf.
- Rogers, C. B., Webb, J. B., & Jafari, N. (2018). A systematic review of the roles of body image flexibility as correlate, moderator, mediator, and in intervention science (2011–2018). Body Image, 27, 43–60. https://doi.org/10.1016/j.
- Rosenberg, M. (1965). Society and the adolescent self-image. Princeton, NJ: Princeton University Press
- Sabbagh, C. (2019). Avoid Food Bloggers When Looking for Nutritional Advice. In Paper presented at the European Conference on Obesity (ECO) 2019. https://www.medscape. com/viewarticle/912360.
- Sandoz, E. K., Wilson, K. G., Merwin, R. M., & Kate Kellum, K. (2013). Assessment of body image flexibility: The Body Image-Acceptance and Action Questionnaire. *Journal of Contextual Behavioral Science*, 2(1), 39–48. https://doi.org/10.1016/j. jcbs.2013.03.002
- Schaefer, L. M., Burke, N. L., & Thompson, J. K. (2019). Thin-ideal internalization: How much is too much? *Eating and weight disorders: EWD*, 24(5), 933–937. https://doi. org/10.1007/s40519-018-0498-x
- Schaefer, L. M., Burke, N. L., Thompson, J. K., Dedrick, R. F., Heinberg, L. J., Calogero, R. M., ... Swami, V. (2015). Development and validation of the Sociocultural Attitudes Towards Appearance Questionnaire-4 (SATAQ-4). *Psychological assessment*, 27(1), 54–67. https://doi.org/10.1037/a0037917
- Schaefer, L. M., Rodgers, R. F., Thompson, J. K., & Griffiths, S. (2021). A test of the tripartite influence model of disordered eating among men. *Body Image*, 36, 172–179. https://doi.org/10.1016/j.bodyim.2020.11.009
 Schwartz, C., Drext, K., Fischer, A., Fumi, M., Löwe, B., Naab, S., & Voderholzer, U. (2010). Universel proventies in critical disordered.
- Schwartz, C., Drexl, K., Fischer, A., Fumi, M., Löwe, B., Naab, S., & Voderholzer, U. (2019). Universal prevention in eating disorders: A systematic narrative review of recent studies. *Mental Health & Prevention*, 14, Article 200162.Sharpe, H., Schober, I., Treasure, J., & Schmidt, U. (2013). Feasibility, acceptability and
- Sharpe, H., Schober, I., Treasure, J., & Schmidt, U. (2013). Feasibility, acceptability and efficacy of a school-based prevention programme for eating disorders: cluster randomised controlled trial. *The British journal of psychiatry*, 203(6), 428–435. https://doi.org/10.1192/bjp.bp.113.128199
- Slane, J. D., Klump, K. L., McGue, M., & Iacono, W. G. (2014). Developmental trajectories of disordered eating from early adolescence to young adulthood: A longitudinal study. International Journal of Eating Disorders, 47(7), 793–801. Retrieved from https: //onlinelibrary.wiley.com/doi/odd/inter/10.1002/eat.22392download=true
- System and Strand St

59881112463471

- Smolak, L., & Murnen, S. K. (2008). Drive for leanness: Assessment and relationship to gender, gender role and objectification. *Body Image*, 5(3), 251–260. https://doi.org/ 10.1016/j.bodyim.2008.03.004
- Sparti, C., Santomauro, D., Cruwys, T., Burgess, P., & Harris, M. (2019). Disordered eating among Australian adolescents: Prevalence, functioning, and help received. *International Journal of Eating Disorders*, 52(3), 246–254. https://doi.org/10.1002/ eat.23032
- Steinabook, S., Wichstrøm, L., Stenseng, F., Nesi, J., Hygen, B. W., & Skalická, V. (2021). The impact of social media use on appearance self-esteem from childhood to adolescence-A 3-wave community study. *Computers in Human Behavior*, 114, Article 106528
- Stice, E., Gau, J. M., Rohde, P., & Shaw, H. (2017). Risk factors that predict future onset of each DSM-5 eating disorder: Predictive specificity in high-risk adolescent females. *Journal of abnormal networkalows*, *12*(51), 38.
- Journal of abnormal psychology, 126(1), 38.Stice, E., & Shaw, H. (2004). Eating disorder prevention programs: a meta-analytic review. *Psychological bulletin*, 130(2), 206.
- Stice, E., Shaw, H., & Marti, C. N. (2007). A meta-analytic review of eating disorder prevention programs: Encouraging findings. *Annu. Rev. Clin. Psychol.*, 3, 207–231. Retrieved from https://www.annualreviews.org/doi/full/10.1146/annurev.clin

 $psy.3.022806.091447?url_ver=Z39.88-2003\&rfr_id=ori\%3Arid\%3Acrossref.org\&rfr$ lat=cr_pub%3Dp

- Stice, E., & van Ryzin, M. J. (2019). A prospective test of the temporal sequencing of risk factor emergence in the dual pathway model of eating disorders. *Journal of abnormal* psychology, 128(2), 119.
- Strand, B. H., Dalgard, O. S., Tambs, K., & Rognerud, M. (2003). Measuring the mental health status of the Norwegian population: a comparison of the instruments SCL-25, SCL-10, SCL-5 and MHI-5 (SF-36). Nordic Journal of Psychiatry, 57(2), 113–118. /doi.org/10.1080. 08039480310000932 https://
- Sundgot-Jorgen, C., Bratland-Sanda, S., Engen, K. M. E., Pettersen, G., Friborg, O., Torstveit, M. K., ... Rosenvinge, J. H. (2018). The Norwegian healthy body image programme: study protocol for a randomized controlled school-based intervention to promote positive body image and prevent disordered eating among Norwegian high school students. BMC Psychology, 6(1), 8. https://doi.org/10.1186/s40359-018 0221-8
- Tiggemann, M., & Zaccardo, M. (2016). 'Strong is the new skinny': A content analysis of# Journal of health psychology, 1359105316 spiration Tod, D., Edwards, C., & Hall, G. (2013). Drive for leanness and health-related behavior within a social/cultural perspective. Body Image, 10(4), 640–643. https://doi.org/ 10.1016/j.bodyim.2013.05.002
- Torstveit, M. K., Aagedal-Mortensen, K., & Stea, T. H. (2015). More than half of high school students report disordered eating: a cross sectional study among Norwegian boys and girls. *PLoS One, 10*(3), Article e0122681. https://doi.org/10.1371/journal. ne.0122681

Van Houtte, M. (2004). Why boys achieve less at school than girls: The differen

- dies, 30(2), 159–173. lture. Educatio between boys' Volpe, U., Tortorella, A., Manchia, M., Monteleone, A. M., Albert, U., & Monteleone, P. (2016). Eating disorders: What age at onset? *Psychiatry research, 238, 225–227.* https://doi.org/10.1016/j.psychres.2016.02.048
- Wade, T. D., Davidson, S., & O'Dea, J. A (2003). A preliminary controlled evaluation of a school-based media literacy program and self-esteem program for reducing eating disorder risk factors. International Journal of Eating Disorders, 33(4), 371-383. Retrieved from https://onlinelibrary.wiley.com/doi/pdfdirect/10.1002/eat.10136?
- Warschburger, P., & Zitzmann, J. (2018). The Efficacy of a Universal School-Based Prevention Program for Eating Disorders among German Adolescents: Results from a Randomized Controlled Trial. *Journal of youth and adolescence*, 47(6), 1317–1331. org/10
- Watson, H. J., Joyce, T., French, E., Willan, V., Kane, R. T., Tanner-Smith, E. E., Egan, S. J. (2016). Prevention of eating disorders: A systematic review of randomized, controlled trials. *International Journal of Eating Disorders*, 49(9), 833-862. https:/ /doi.org/10.1002/eat.22
- Wendell, J. W., Masuda, A., & Le, J. K. (2012). The role of body image flexibility in the relationship between disordered eating cognitions and disordered eating symptoms

- among non-clinical college students. Eating behaviors, 13(3), 240-245. https://doi.
- org/10.1016/j.eatbeh.2012.03.006 West, B. T. (2009). Analyzing longitudinal data with the linear mixed models procedure in SPSS. Evaluation & the health professions, 32(3), 207–228. Westmoreland, P., Krantz, M. J., & Mehler, P. S. (2016). Medical complications of
- anorexia nervosa and bulimia. The American journal of medicine, 129(1), 30-37. Retrieved from https://www.sciencedirect.com/science/article/abs/pii/S00029 Retrieved from https://www 34315005823?via%3Dihub.
- Whitehouse, G., & Lawlis, T. (2017). Protein supplements and adolescent athletes: A pilot study investigating the risk knowledge, motivations and prevalence of use. *Nu* & *Dietetics*, *74*(5), 509–515.
- a Dieteuts, 74(5), 509-515.
 Wiklund, E., Jonsson, E., Coe, A.-B., & Wiklund, M. (2017). Strong is the new skinny': navigating fitness hype among teenagers in northern Sweden. Sport, Education and
- Wilksch, S. M., Paxton, S. J., Byrne, S. M., Austin, S. B., McLean, S. A., Thompson, K. M., Psychological medicine, 45(9), 1811-1823. https://doi.org/10.1017, 3329171400289x
- Wilksch, S. M., Tiggemann, M., & Wade, T. D. (2006). Impact of interactive school-based media literacy lessons for reducing internalization of media ideals in young adolescent girls and boys. International Journal of Eating Disorders, 39(5), 38 45-393.
- Wilksch, S. M., & Wade, T. D. (2009). Reduction of shape and weight concern in young adolescents: a 30-month controlled evaluation of a media literacy program. Journal of the American Academy of Child and Adolescent Psychiatry, 48(6), 652–661. https://
- Wilksch, S. M., & Wade, T. D. (2013). Life Smart: A Pilot Study of a School-Based Program to Reduce the Risk of Both Eating Disorders and Obesity in Young Adolescent Girls and Boys. Journal of pediatric psychology, 38(9), 1021–1029. https:// loi.org/10.1093. ist036
- Yager, Z., Diedrichs, P. C., Ricciardelli, L. A., & Halliwell, E. (2013). What works in secondary schools? A systematic review of classroom-based body image programs Body Image, 10(3), 271-281, https://doi.org/10.1016/j.bodyim.2013.04.001
- Yager, Z., & McLean, S. A. (2020). Muscle building supplement use in Australian adolescent boys: relationships with body image, weight lifting, and sports engagement. BMC Pediatrics, 20(1), 89. https://doi.org/10.1186/s128 87-020-1993

o Yager, Z., McLean, S. A., & Li, X. (2019). Body image outcomes in a replication ATLAS program in Australia. *Psychology of Men & Masculinities, 20*(3), 418.

Yager, Z., & O'Dea, J. A (2014). Relationships between body image, nutritional supplement use, and attitudes towards doping in sport among adolescent boys: implications for prevention programs. *Journal of the International Society of Sports* Nutrition, 11. https://doi.org/10.1186/1550-2783-11-13, 13-13.

Paper III



- 1 The Healthy Body Image intervention and reduction in
- ² eating disorder symptomatology and muscle building
- ³ supplement use in high school students: a study of

4 mediating factors

- 5 Svantorp-Tveiten, K. M. E.*, ¹, Ivarsson, A.^{2,3}, Torstveit, M. K.³, Sundgot-Borgen, C.^{1,†},
- 6 **Mathisen** T. F.⁴, **Bratland-Sanda**, S.⁵, **Rosenvinge**, J. H.⁶, **Friborg**, O.⁶, **Pettersen**, G⁷. &

- 8 ¹ Department of Sports Medicine, The Norwegian School of Sport Sciences, Oslo, Norway.
- 9 ² Centre of Research on Welfare, Health and Sport, Halmstad University, Halmstad, Sweden.
- ³ Department of Sport Science and Physical Education, University of Agder, Kristiansand, Norway.
- ⁴ Faculty of Health, Welfare and Organisation, Østfold University College, Halden, Norway.
- ⁵ Department of Sports, Physical Education and Outdoor Studies, University of South-Eastern
 Norway, Kongsberg, Norway.
- ⁶ Department of Psychology, UiT The Arctic University of Norway, Tromsø, Norway.
- 15 7 Department of Health and Care Sciences, UiT -The Arctic University of Norway, Tromsø, Norway.
- [†] Present address: Regional Department for Eating Disorders, Oslo University Hospital., NO-0424
 Oslo, Norway

18

- 19 * Correspondence:
- 20 Kethe Marie Engen Svantorp-Tveiten
- 21 kmengen@nih.no
- 22 Keywords: Eating disorder; Muscle building supplements; Body image; Mental health; Prevention;
- 23 Adolescence
- 24
- 25
- 26
- 27
- 28

⁷ **Sundgot-Borgen**, J¹.

Abstract

Background: Mediation analysis in intervention studies are important to test the theoretical

framework underpinning the intervention which may improve the development of more effective

interventions. We therefore aimed to investigate if the Healthy Body Image (HBI) intervention's

effect on eating disorder (ED) symptomatology and muscle building supplement use was mediated by

the change in risk- and protective factors for ED development and muscle building supplement use.

Methods: This study used data from the HBI intervention: a cluster randomized controlled universal

intervention aiming to promote positive embodiment and reduce the risk for ED development

including 30 schools in Norway. A total of 1,713 (37 % boys) were included in the analyses.

Conditional latent growth curve analyses were performed to test for indirect effects on ED

symptomatology and weekly frequency of protein- and creatine supplement use measured at the 12-

month follow-up via change in the proposed mediators.

Results: In girls, the reduction in ED symptomatology was mediated by favorable changes in

protective factors (self-esteem and body image flexibility) and risk factors (perceived media pressure

and thin appearance internalization). Comparable changes in boys played no mediating role and no

significant mediators were found for muscle building supplement use in boys nor girls.

Conclusion: Interventions aiming to reduce the risk of ED development in girls may benefit from aiming to enhance self-esteem and body image flexibility and reduce perceived media pressure and

thin appearance internalization. Future studies should further investigate the casual relationship

between muscle building supplement use and risk- and protective factors for ED development in both girls and boys.

63 1 Introduction

64 Evidence suggests that interventions aiming to prevent eating disorders (ED) should target

established risk- and protective factors for ED development such as internalization of appearance

ideals, perceived appearance pressure, self-esteem, peer environment, and positive emotion coping

67 strategies, such as body image flexibility. (1-5). Reviews also highlight that targeting media literacy 68 using interactive education, challenging cognitive dissonance with multiple sessions, seems to be

using interactive education, challenging cognitive dissonance wieffective in universal ED prevention in adolescents (1, 6-8).

70 The sociocultural theory focus on the role of social and cultural influences on individual 71 development, and that learning is mainly a social process (9, 10). This framework is often used to describe and understand how social and cultural factors influence ED development. Sociocultural 72 73 theories has the past decade also included muscular oriented body image and muscle building 74 behaviors (11-15). Sociocultural theories of body image, ED symptomatology and muscle building 75 behaviors have been tested and modelled in cross sectional and longitudinal studies (12-21). In all, 76 these studies suggest that perceived appearance pressure from sociocultural sources (e.g. media, 77 family, and peers) explains body image, ED symptomatology and muscle building behaviors through 78 mechanisms of appearance internalization and social comparison. Moreover, recent studies has

suggested the role of social media as a source of appearance pressure in explaining body dissatisfaction, ED symptomatology, and muscle building behaviors (11, 22). Perceived a

dissatisfaction, ED symptomatology, and muscle building behaviors (11, 22). Perceived media pressure is normally targeted in ED prevention programs alongside with internalizing of a general

82 media or thin appearance ideal (23). However, perceived media appearance pressure has not been

83 evaluated as a potential mediator for intervention effect. Three studies have investigated general

84 media internalization as a mediator in universal prevention interventions (24-26) with various results.

85 However, the previous studies have assessed general media internalization, and no studies, to the best

of our knowledge, have investigated actual thin appearance internalization as a mediator in universal
 ED prevention programs. In addition, no studies have included athletic- and muscular appearance

88 internalization, which may be important in studies including boys and girls who identifies within the

89 muscular oriented dimension of body image. Moreover, no study has investigated these mediators in 90 girls and boys separately. Such knowledge may be important when refining and developing universal

91 prevention programs as current evidence suggest that boys tend to benefit less from universal ED

92 prevention programs than girls (1).

Further, recent evaluations of sociocultural models of body image and ED symptomatology have also
 include the role of protective factors within the field of positive body image (27), such as self-esteem,

95 self-compassion and body image flexibility. These models highlights that self-esteem may act as a

96 protective factor against appearance pressure, internalization, and comparison (11, 20), which

97 suggests that individuals with higher self-esteem may experience less appearance pressure,

98 internalization of unrealistic appearance standards and more likely to resist comparing themselves

99 with others. Also, studies find that self-compassion and body image flexibility act as moderators

between appearance internalization and social comparison and ED symptomatology (17, 28). This

101 indicates that individuals who holds a high body image flexibility and self-compassion may

102 experience appearance internalization without the consequence of comparing their appearance with 103 others', or that they may experience social comparison without increasing their ED symptomatology.

104 Body image flexibility is a component of positive body image and reflects the ability to maintain

105 behaviors that are consistent with chosen values when negative feelings, thoughts, body sensations or

106 memories related to one's own appearance are experienced (29). High levels of body image

107 flexibility is found to be inversely associated with less adaptive emotion coping strategies, disordered

108 eating and negative body image and positively linked to positive emotion regulation strategies, body 109 satisfaction, self-compassion, well-being and quality of life (5). . Importantly, there is evidence that

110 body image flexibility could be an important component in the ability to hold a positive body image

111 whilst experiencing body dissatisfaction (30). As such, body image flexibility is viewed as a

112 protective factor for eating disorder development and maladaptive behaviors (5). However, this

construct has not been targeted in ED prevention programs and has therefore not been considered as a 113

114 mediator for intervention effect.

115 Low self-esteem is viewed an universal risk-factor for different EDs (31). High self-esteem may act 116 as a buffer against stressful life events and pressures (32) and equip adolescents with important life 117 managing skills which they bring into adulthood (33). As such, self-esteem is targeted in numerous eating disorder prevention programs (25, 34-36), however, only one study has included self-esteem 118

119 as a potential mediator for intervention effect (25). However, this study reported outcomes in girls 120 only.

121 In contrast to dieting or weight reduction behaviors, muscle building behaviors have been given less 122 attention in ED prevention interventions (37). Research suggests that the use of muscle building 123 supplements, such as protein- and creatine supplements correlates with negative body image and 124 positively with muscular oriented body dissatisfaction and use of muscle building behaviors in 125 adolescents (38, 39). Muscle building supplement use has also been found to be explained by core 126 ED symptoms, shape concerns, and restrictive eating in young adult males and females, binge eating and compulsive exercise in males, and bulimic behaviors in females (40). In addition, engagement in 127 128 muscle enhancing behaviors, which include supplement use, predicts dietary restraint in both boys 129 and girls (11). Yet, a recent study indicates that protein and creatine supplement use could be 130 considered a symptom of DE in boys, but not girls (41). To capture a broader range of factors related 131 to ED symptomatology, especially in boys, it seems reasonable to include muscle building 132 supplement use within an intervention aiming to reduce the risk for ED development in a sample also 133 including boys. It may be reasonable to assume that interventions with similar methodological 134 strategies as successful ED prevention programs could be effective in preventing muscle building 135 supplement use, as the sociocultural framework which are often used in ED prevention interventions 136 are also found to be suitable to explain muscle building behaviors (11). In addition, the media literacy 137 approach is found to be a successful in preventing a wide range of unhealthy behaviors and attitudes 138 other than DE and EDs (11, 42).

139 Few studies have tested if the change in the suggested and targeted risk factors is the actual cause for 140 the intervention's effect on ED symptomatology or similar main outcomes in universal ED 141 prevention. Further, no study has included protective factors for ED symptomatology, beyond self-142 esteem, as mediators in universal ED prevention. Importantly, no studies have considered these 143 mediators in relation to muscle building supplement use and within a randomized controlled trial 144 design allowing to draw casual conclusions. Additionally, investigating if mediation and mechanisms 145 of change from ED prevention intervention differs between girls and boys has been requested by 146 others (24). Knowledge about mediating constructs in interventions is important to test the theoretical

147

foundation that the intervention builds on (7), to increase the understanding of the causality among 148 variables (43), and to determine which risk and protective factors may have been most important to

149 target in the current intervention in order to develop or fine-tune the intervention.

The Healthy Body Image (HBI) intervention (44), is a universal school-based intervention aiming to 150 151 promote positive image and reduce the risk of ED development through targeting risk- and protective

152 factors within the sociocultural theory and positive body image (11, 20, 45, 46). The HBI

153 intervention targeting body image, media literacy, and lifestyle is multicomponent in nature and uses an interactive delivery strategy aiming to reduce risk for ED development through the promotion of 154 155 students' critical understanding of the influence of social- and mass media and peers (44). The HBI 156 intervention has shown to be effective in reducing several risk factors for- and enhancing protective 157 factors against ED development in adolescent girls and boys (47), muscle building supplement use in 158 adolescent boys (47), to positively affect eating habits and sleep duration (48), and to strengthen 159 positive body image in girls (49) through increased self-esteem (50). However, the effect of the HBI 160 intervention were weaker among boys compared to girls with respect to psychological outcomes. 161 This present study extends current knowledge about ED symptomatology and muscle building 162 supplement use as outcomes following participation in the HBI intervention. Additionally, the 163 present study brings ahead new knowledge about the mediating role of a broader set of risk- and 164 protective factors that may explain why the intervention works. Formally, we examined if the 165 previously reported reduced ED symptomatology observed in girls and muscle building supplement 166 use observed in boys (47) were mediated by the change in self-esteem, body image flexibility, thin 167 appearance internalization, athletic-and muscular appearance internalization, and perceived media pressure. We also aimed to explore if change mechanisms were similar girls and boys. We 168 169 hypothesized that the intervention effect on ED symptomatology and muscle building supplement use 170 were mediated by the change in thin appearance internalization, athletic- and muscular 171 internalization, perceived media pressure, self-esteem, and body image flexibility in boys and girls.

172 2 Materials and methods

173 2.1 Participants and procedure

174 In the fall of 2016, all public and private high schools in the Oslo and Akershus counties in Norway 175 were asked to take part in the study. The request and information about the study was presented to the school principals and administrators. Of the 50 eligible schools, 30 agreed to participate. A total of 176 3,947 students, aged 16-18 years, and attending the 12th grade were eligible for inclusion. We 177 178 arranged a meeting at each school and all students were thoroughly informed about the study aims 179 and the implication of participation. They were also requested to provide their e-mail address to be 180 reachable. The students subsequently received an information letter, an invitation to take part in the 181 study, and an informed consent letter together with the questionnaires.

After baseline testing, all students who completed the posttest questionnaire were offered a movie ticket (valued at \$15). Due to limited funding, we were only able to invite participants who had consented and partially answered the baseline questionnaire (T1) to the posttest (T2). Additional funding made it possible to re-invite all those who had consented at T1 for the 3-month follow-up (T3), thereby increasing the number of students participating from T2 to T3. All consenting students at T1 were re-invited to the 12-month follow-up (T4). The T2 questionnaire was sent out to the students within 7 days after they had participated in the last workshop.

For the current study, a total of 1,713 adolescents (intervention group n = 1,130, 37 % boys, control group n = 583, 37 % boys) responded on all included questionnaires at baseline and were included in the analyses. All questionnaires were completed electronically outside school hours using the webbased survey tool Survey XACT, by Ramboll, Norway. Figure 1 shows the number of consenting

193 schools and participants at all measurement points for the main intervention study

194 2.2 Randomization

195 The schools (s) were randomly allocated to either the intervention (s = 14) or control group (s = 16)

to equalize school size and to capture the urban-rural dimension, ensuring that all regions in the 196

197 catchment area were included. To minimize contamination biases within schools, a 1:1 ratio for

198 cluster randomization was applied by an external professional unaffiliated with the project team. 199 Each school represented an individual cluster to reduce the diffusion of effects due to information

200 crossover between intervention and control students.

201 2.3 The Norwegian Healthy Body Image (HBI) intervention

202 The aim of the intervention was to promote positive body image and reduce the risk for ED 203 development. The intervention involved three classroom-based and interactive 90-minute workshops, 204 focusing on the three topics; body image and self-esteem, social media, and lifestyle. The workshops were led by two female researchers specializing in body image, mental health, and sports and 205 206 exercise science. Workshop attendance was recorded for every workshop by the intervention 207 facilitators. A comprehensive outline of the HBI intervention rationale, procedure, and content are 208 described in a protocol paper (44), and a brief summary of the content is given in Table 1. The 209 control schools had classes as usual and were informed that they could receive an abbreviated 210 workshop after the 12-month follow-up.

- 211 2.4 Outcomes

212 2.4.1 Main outcome variables

213 ED symptomatology was the main outcome variable and was measured with an empirically derived (51) brief version of the Eating Disorder Examination Questionnaire (52) consisting of 11 items 214 215 (EDEQ-11). The items are scored on a seven-point Likert scale ranging from "no days"/"not at all" to 216 "every day"/"Markedly" (e.g "Have you had a definite desire to have a totally flat stomach?" or "Has your shape influenced how you think about (judge) yourself as a person?"). All items were 217 218 added, and an average score was computed. The abbreviated version was found to correspond well 219 with the complete 22-item instrument (51) which discriminates well between ED patients and healthy 220 individuals (53). The internal consistency (α) of the EDEQ-11 was 0.94 and 0.91 in girls and boys, 221 respectively.

222 Muscle building supplement use included protein- and creatine supplement use. Protein- and creatine 223 supplement use were measured with self-developed questions on the use of supplements and on how 224 many times per week supplementation was consumed (e.g. "How often during a regular week do you 225 consume protein supplements (e.g. powders/shakes)?") with values ranging on a five-point Likert 226 scale scored: 0 (never), 1.5 (1-2 days), 3.5 (3-4 days), 5.5 (5-6 days) and 7 (every day).

227 2.4.2 Mediators

228 The Rosenberg self-esteem scale (54) is a 10-item instrument measuring global self-esteem using 229 both negative and positive worded items which are scored on a four-point Likert scale ranging from strongly agree to strongly disagree (e.g. "I feel that I'm a person of worth, at least on an equal plane 230 231 with others"). The total score ranges from 0 to 30 and negatively worded items were reversed so that 232 a higher score represents a higher level of global self-esteem. In the present study, internal 233 consistency (α) was 0.90 and 0.92 for boys and girls, respectively.

- 234 The body image acceptance and action questionnaire (BIAAQ) (29) is a measure of body image

235 flexibility. Body image flexibility is the ability to openly experience and accept stressful emotions,

236 thoughts, and experiences challenging body image without compromising chosen values (e.g. not

engage in DE behaviors). The scale includes 12 items (e.g. "I shut down when I feel bad about my
body shape or weight") which are scored on a seven-point Likert scale ranging from "never true" to
"always true". The score ranges from 12 to 84 where negatively worded items were reversed for a
higher score to reflect more body image flexibility. The internal consistency was 0.92 in girls and

241 0.85 in boys in our sample.

242 The sociocultural attitudes towards appearance questionnaire-4 (55) was developed to assess 243 societal and interpersonal aspects of appearance ideals. The questionnaire consists of five individual subscales scored on a five-point Likert scale ranging from "strongly disagree" to "strongly agree". 244 The three subscales; thinness/low body fat internalization (SATAQ Thin), athletic and muscular 245 internalization (SATAQ Muscular), and perceived pressure from media (SATAQ Media) were 246 included in this study. The subscale scores range from 1-5 where a higher score indicates a higher 247 degree of internalization or perceived pressure (e.g. "I want my body to look very lean", "I spend a 248 lot of time doing things to look more muscular", and "feel pressure from the media to improve my 249 250 appearance"). Internal consistency between 0.85 and 0.94 for the boys and between 0.91 and 0.95 251 for the girls.

252 2.5 Data analysis

Independent sample t-test or Mann Whitney U-test were performed to test if baseline characteristics
 differed between responders (responded at T1 and one follow-up measure) or drop-outs (responded at T1 only).

256 To test if there were indirect effects from the intervention to the outcomes, measured at T4, through change in the proposed mediator's (T1-T4), conditional latent growth curve (LGC) analyses were 257 258 performed in Mplus 8.4 (56). All models were performed with the robust maximum likelihood 259 estimator (MLR). Separate models were estimated for each of the proposed mediators, and for both 260 boys and girls. In the conditional models, group belonging (intervention, control) was included as an 261 independent variable, EDE-Q, weekly frequency of protein supplement use and creatine supplement 262 use were included as dependent variables, together with the four waves of the proposed mediators. In 263 all models, the intervention group was coded as 0 and the control group was coded as 1. Within all analyses we controlled for the baseline scores of all dependent variables (57). 264

To evaluate model fit we used a combination of the following fit indices (58); Comparative Fit Index (CFI; >.90), Standardized root mean residual (SRMR, <.08), and the root mean square error of approximation (RMSEA; <.08). Full information maximum likelihood (FIML) was used to deal with missing data. More specifically, FIML is considered as the state-of-the-art missing data technique when data are considered to be missing at random (59).

270For each parameter within the model standardized regression coefficients were calculated together271with a *p*-value. For all parameters a *p*-value <.05 was considered to indicate a statistically significant</td>272effect within the model. In line with suggestions within the literature we inspected non-symmetric273bootstrap confidence intervals (*CI*) to assess mediation (60). These intervals were based on 10000274bootstrap sample and together why provide an empirical representation of the sampling distribution275of the indirect effect (*ab*). The indirect effect was considered to be statistically significant if the 95%276*CI* did not include zero (61).

277 Because the participants were from different schools, we performed sensitivity analyses to investigate 278 if the inclusion of school belonging as a covariate would improve model fit. The Akaike information

279 criterion (AIC) and the Bayesian information criterion (BIC) were inspected to determinate if the

280 inclusion of the covariate improved model fit. The results from all the path analyses showed that the

281 inclusion of school as a covariate did not improve model fit. We therefore decided to present the

results for the models without the covariate included.

283 2.6 Ethics

The study met the intent and requirements of the Health Research Act and the Helsinki Declaration regarding informed consent and unconditional withdrawal and was approved by the Regional Committee for Medical and Health Research Ethics (2016/142). This work was supported by the DAM foundation (2016/F076521), through the Norwegian Woman's Public Health Association (H1/2016). A commercial sponsor (TINE AS) supported the study after the study protocol was published (44) but was not involved in data collection, data analysis, or the writing of the present article.

291 **3 Results**

292 A total of 7,336 data points in the variables of interest had no values and were, therefore, treated as 293 missing data (26.17%). A total of 20,692 data points were included in the analyses. Baseline 294 characteristics and outcomes at T4 in intervention and control boys and girls are shown in table 2. 295 Control boy dropouts consumed significantly more protein (1.71 vs. .97) and creatine (1.50 vs. .69) 296 per week than control boy responders, respectively. Control girl dropouts consumed more protein 297 (.55 vs. .20) and creatine (.20 vs. .04) per week than control girl responders, respectively. No 298 statistically significant differences in psychometric variables at T1 were observed between dropouts 299 and responders. Path analyses and parameter estimates are illustrated in Figure 2a-e and model fit 300 indices and slope estimates are presented in table 3.

301 3.1 Self-esteem

302 As illustrated in Figure 2a, there was a significant positive relationship between group belonging and 303 change in self-esteem indicating a less steep decrease in self-esteem for boys in the intervention 304 group in comparison to boys in the control group (a path). In girls, the results showed a significant 305 positive relationship between the group belonging and protein supplement use and creatine 306 supplement use at T4 (c path). Also, there was a significant positive relationship between group 307 belonging and change in self-esteem between T1 and T4 (a path), as girls in the intervention group 308 showed, on average, a significant higher increase in self-esteem than the girls in the control group. 309 Also, there was a significant inverse relationship between change in self-esteem and EDEQ at T4 310 indicating that an increase in self-esteem from T1 to T4 was associated with lower levels of EDEQ at T4 (b path). Finally, there was a significant indirect effect of group belonging to EDEQ at T4 via 311 312 change in self-esteem (Figure 2a) in girls.

313 3.2 Body image flexibility

314 The only significant path for boys was between change in BIAAQ and EDEQ (*b* path) at T4

315 indicating that an increase in BIAAQ was associated with lower levels of EDEQ (Figure 2a). As

316 shown in Figure 2b, girls in the intervention group used, on average, significant more protein

317 supplement use measured at T4 than girls in the control group (*c* path). Girls in the intervention

318 group showed, on average, a significant higher increase in BIAAQ than the girls in the control group

319 (*a* path). Also, there was a significant inverse relationship between change in BIAAQ and EDEQ at 320 T4 indicating that an increase in BIAAQ was associated with lower levels of EDEQ (*b* path). Last,

321 there was a significant indirect effect of group to EDEQ at T4, via change in BIAAQ (*ab* path).

322 3.3 Thin internalization

323 As presented in Figure 2c, in boys, there was a significant inverse relationship between change in SATAQ thin and level of creatine supplement use at T4 (b path). For girls, there was a significant 324 325 inverse relationship between group belonging and change in SATAQ thin between T1 and T4 (a 326 path). More specifically, girls in the intervention group showed, on average, larger decrease in SATAQ thin compared to the girls in the control group. Also, there was a significant positive 327 relationship between change in SATAQ thin and EDEQ at T4, as well as a significant inverse 328 329 relationship between change in SATAQ thin and creatine supplement use (b paths). This indicates 330 that a greater decrease in SATAQ thin from T1 to T4 was associated with lower EDEQ, but more 331 creatine supplement use at T4. Lastly, there was a significant indirect effect of group belonging to 332 EDEQ as well as creatine supplement use both measured at T4, via change in SATAQ thin.

333 3.4 Muscular internalization

As illustrated in Figure 2d, there were no significant direct or indirect effects in boys. In girls, the results showed a significant positive relationship between the group belonging and creatine supplement use at T4 (*c* path). Also, there was a significant inverse relationship between group belonging and change in SATAQ muscular between T1 and T4 (*a* path). More specifically, girls in the intervention group showed, on average, larger decrease in SATAQ muscular compared to the girls in the control group.

340 3.5 Perceived media pressure

As shown in Figure 2e, there was a significant inverse relationship between group belonging and
creatine supplement use measured at T4 in boys (*c* paths). In girls, there was a significant inverse
relationship between group belonging and change in SATAQ media between T1 and T4 (*a* path).
More specifically, girls in the intervention group showed, on average, larger decrease in SATAQ
media compared to the girls in the control group. Also, there was a significant positive relationship
between change in SATAQ media and EDEQ (*b* path). Lastly, there was a significant indirect effect
of group belonging to EDEQ in girls (Figure 2e).

348 4 Discussion

The main aim of this study was to investigate potential mediators accounting for the effect of the HBI intervention on ED symptomatology and muscle building supplement use in adolescent boys and girls. We hypothesized that the intervention effect on ED symptomatology and supplement use was mediated by the change in thin appearance internalization, athletic and muscular internalization, perceived media pressure, self-esteem, and body image flexibility in boys and girls.

Our hypothesis was partially supported as the reduction in ED symptomatology observed at the 12month follow-up in intervention girls was explained by an increase in self-esteem and body image flexibility, and a reduction in thin internalization and perceived pressure from media. However, the change in the tested mediators did not explain the 12-month follow-up score on ED symptomatology in boys or muscle building supplement use in boys nor girls.

359 4.1 Self-esteem

- 360 We found that the increase in self-esteem in intervention girls relative to control girls from baseline
- to 12-months follow-up explained the lower ED symptomatology among intervention girls at 12
- 362 months follow up. This is a novel finding and is in contrast to a previous study who did not find that

363 self-esteem mediated the effect of an universal ED prevention program on body image or body 364 esteem (25). There may be several potential explanations why increased self-esteem may facilitate 365 reductions in ED symptomatology. Studies suggest that body dissatisfaction negatively influences 366 self-esteem (62), where self-esteem may act as an important mediator between body dissatisfaction 367 and ED symptomatology through influencing negative affect (63). in contrast, other suggests that contingencies of self-esteem, as opposed to global self-esteem, related to encouraging love, 368 369 appearance, and social acceptance may protect against ED development as they predict lower body 370 surveillance and higher body satisfaction (64). Lastly, high self-esteem may explain lower dietary 371 restraint both through lower body dissatisfaction and by possibly reducing appearance internalization 372 and upwards appearance comparison (11). As such, the increased self-esteem observed in the 373 intervention girls could have caused the reduced ED symptomatology either directly or through 374 influencing other risk- or protective factors for ED symptomatology. The HBI intervention aimed to 375 make the students recognize and value their own personal characteristics and what they appreciate in 376 their significant others. This may have enhanced beliefs that their personal characteristics are 377 important and valuable, independent of how they look, which is suggested as an important factor for self-esteem (64). In addition, targeting social media usage and reducing exposure to content that 378 379 negatively influences body image may have facilitated the increase in self-esteem (65).

380 4.2 Body image flexibility

381 We also observed a greater increase in body image flexibility over the study period among 382 intervention girls compared to control girls. This intervention effect on body image flexibility further 383 explain why intervention girls, relative to control girls, had reduced their ED symptomatology 12-384 months after the intervention. Body image flexibility is an important component of positive body 385 image, and a measure of the ability to openly experience and constructively cope with emotions, 386 events and thoughts challenging their body image (29). Therefore, an increase in body image 387 flexibility may result in less engagement in unhealthy appearance modifying behavior; a 388 characteristic and less favorable coping strategy to stress in those prone to EDs. Hence, increased 389 body image flexibility may protect against developing EDs. Body image flexibility is associated with 390 numerous psychological outcomes related to wellbeing and psychopathology (4). However, most 391 studies are cross-sectional and do not investigate the causal relationship. Therefore, our finding, that 392 the change in body image flexibility over 12-months predicted the 12-month intervention effect on 393 ED symptomatology in regular adolescent girls, is therefore a novel and encouraging finding not 394 described elsewhere. Previous research finds that holding a more positive body image is associated 395 with higher self-care, being more connected to one's body, and being more engaged in health 396 promotive behaviors (46, 66, 67). Promoting positive body image and embodiment was targeted in 397 the HBI intervention by challenging the students to recognize how lifestyle choices made them feel. 398 They were encouraged to intentionally make lifestyle choices which could enhance their own body 399 experience and functionality rather than focusing on appearance. In addition, content aiming to make 400 the students recognize unhealthy and untrustworthy lifestyle information from influencers and media 401 in general could have made them more literate against the use of unhealthy methods to change 402 appearance, and rather stay true to their own chosen values reflected in strengthened body image 403 flexibility. Lastly, having the students discuss and share both positive and challenging thoughts, 404 feelings and experiences could have helped to normalize their experiences and emotions and removed 405 some of the stigma often associated with mental health and body image, and made the girls more 406 acceptive towards their feelings and emotions.

407 Our findings, that both body image flexibility and self-esteem act as significant mediators for the 408 intervention effect on ED symptomatology, supports the suggestion that a health promotive approach

with a focus on positive body image may be beneficial in future programs aiming to prevent EDs ingirls from an universal population (46).

411 4.3 Perceived appearance pressure and internalization

412 The mediating effect of perceived appearance pressure and thin appearance internalization on ED 413 symptomatology is in line with different sociocultural models of EDs (13, 18, 20). These models 414 suggest that perceive appearance pressure explains DE or ED symptomatology through the pathways 415 of increased appearance internalization, appearance comparison and negative body image. This 416 means that the reduction in perceived appearance pressure is expected to make girls less likely to 417 internalize unrealistic appearance ideals and upwards appearance comparison (3, 18). The favorable 418 changes in perceived appearance pressure and thin appearance internalization observed among our 419 intervention girls could, in light of sociocultural models, have resulted in the girls being less 420 concerned about their appearance, prevented ED symptomatology, and finally reduced their risk of 421 developing EDs (3, 11, 18). Several pathways to reduce appearance internalization and its negative 422 impact on body image and ED risk has been suggested in the literature. McLean et al (2013; 2016) 423 describes the importance of increased media literacy to strengthen critical thinking and evaluation of 424 media messages related to appearance. This is thought to reduce internalization and it's negative 425 impact on body image and ED risk (68, 69). The HBI intervention targeted media literacy (the typical 426 idealization portrayed in social media, the origin of idealization, personal reflection on emotional 427 responses), which may have strengthened the girls media literacy, made them more resilient towards 428 social media messages and idealization and internalization of a thin appearance ideal. The students 429 were also challenged to be more selective on what social media content they would prioritize, in 430 order to feel good about themselves. By addressing the perfectionistic life in social media, and 431 creating an arena for the students to reflect and discuss on this, may have made the girls more aware, 432 critical, and literate (42). This content could also have strengthened the girl's health literacy, which 433 may be a successful strategy when aiming to improve body image, reduce appearance internalization 434 and reduce the risk for ED development (70). The result from such discussions and reflections, could 435 be development of cognitive dissonance against idealized appearance standards (71). Lastly, Wade, 436 Wilksch (24) point out the importance of change in attitudes towards appearance standards in the 437 peer environment, which was also aimed for within the HBI intervention. This could have acted as 438 another pathway towards reduced appearance pressure and internalization in our sample. Peers plays 439 an important role in adolescents body image and ED symptomatology as they may be important 440 sources of appearance pressure (72) and predict body dissatisfaction and DE behaviors in adolescents 441 (73). The HBI intervention aimed to create a collective change in attitudes towards appearance by 442 discussing and provide the students with tools and skills to create a more body image friendly and 443 accepting peer environment with less emphasis on appearance. To reduce unhealthy appearance focus 444 transmitting in the peer environment, the HBI intervention aimed to reduce "fat talk" and worked 445 with the students to eliminate appearance focus in their daily communication. Moreover, the students 446 practiced focusing on personal characteristics in their communication with their peers. In addition, 447 the HBI intervention aimed to make the student aware of how themselves could be positive 448 influences for their friends and peers in social media and make them less likely to "like", "share", 449 comment, and post appearance focused content on different social media platforms. Additionally, a 450 novel finding was that targeting and creating change in muscular appearance internalization did not 451 explain the girls ED symptomatology 12 months after the intervention. This suggests that targeting 452 muscular idealization may be unnecessary in future ED prevention interventions in girls.

However, other factors may also explain the relationship between the intervention, the tested
 mediators and ED symptomatology 12 months after the intervention. The intervention girls had a

455 higher self-esteem and less ED symptomatology than the control girls at baseline. This may indicate

that girls from the intervention group already possessed several favorable resources making them

457 more robust towards challenging life events and emotions. These positive characteristics could in

458 turn nurture a more beneficial development in self-esteem, body image flexibility, appearance

459 internalization, perceived media pressure and ED symptomatology (32, 74).

460 None of the tested mediators accounted for ED symptomatology at the 12-month follow-up in boys. This may be explained by the fact that we did not observe any effect of the HBI intervention on ED 461 462 symptomatology in boys in the effect analyses (47). A direct effect between group and body image 463 flexibility, and between body image flexibility and ED symptomatology was observed. This suggest 464 that strengthening body image flexibility could prevent ED symptomatology in boys. Our results, however, also indicate that the HBI intervention did not create enough enhancements in body image 465 466 flexibility to create any reductions in ED symptomatology among boys. Surprisingly, our results also 467 suggest that creating enhancements in self-esteem, reduced perceived media pressure, and appearance 468 internalization, not necessary facilitate changes in ED symptomatology in boys as no other direct 469 effects between the mediator and ED symptomatology was observed.

470 4.4 Muscle building supplement use

471 We have previously found that the HBI intervention had no effect on muscle building supplement use 472 in girls (47). However, we assume that the association found between muscle building supplement 473 use and drop-out at follow-up in boys and girls most likely has influenced the results and ability to 474 draw conclusions. Possibly influenced by drop-out, the mediation analyses showed more frequent 475 supplement use in intervention girls relative to control girls at 12-month follow-up which was further 476 partly explained by a reduction in thin internalization. This contrast to previous research findings in 477 girls that muscle building behaviors or muscularity concerns are positively explained by appearance 478 pressure and internalization either directly (13) or through the pathway of appearance comparison 479 and body dissatisfaction (11). As such, our results highlight a possible complexity when aiming to 480 prevent both muscle building supplement use and ED development in girls which has not been 481 described previously. Similar findings were present in boys as our results suggest that a greater 482 reduction in perceived appearance pressure and thin internalization explained more creatine 483 supplement use in boys at 12-months follow-up independent of group belonging. This findings are in 484 contrast to previous literature explaining muscle building behaviors which suggest that higher 485 appearance pressure and muscular appearance internalization may lead to muscle building behaviors 486 (11, 14). Our finding may indicate that the use of muscle building supplements is multifaceted in 487 nature and that adolescents use muscle building supplements for other reasons than enhancing 488 muscularity. Especially in girls, where we previously found that use was not associated with ED risk factors, and that engagement in sport and exercise were important independent explanatory factors 489 490 for muscle building supplement use in boys (41).

491 Even if the HBI intervention prevented muscle building supplement use in boys (47), none of the 492 tested mediators accounted for the prevention effect on muscle building supplement use in boys. These findings indicate that enhancing self-esteem and body image flexibility may be unnecessary if 493 494 the only aim is to prevent muscle building supplement use in boys. It may also suggest that other 495 topics in the HBI-intervention, which were not measured, were the reason for these changes, such as 496 increased knowledge and literacy towards nutrition, exercise, and health information (i.e., that eating 497 well-balanced, regular meals with ordinary food is more important that using supplements). Our 498 results on muscle building supplement use are in line with findings from a roughly comparable study 499 aiming to prevent muscle building supplement use and doping (75). This study found that using a

500 media literacy approach and targeting nutritional knowledge and literacy prevented use off muscle

501 building supplements. The hypothesis that increased knowledge may explain the effect in supplement

502 use among boys is strengthened by previous mediation analyses from the ATHENA program

showing that improving knowledge about nutrition and supplement was some of the the initial

504 mediator accounting for the change in several psychological and attitudinal constructs explaining

505 muscle building supplement use and DE behaviors in adolescent athlete girls (76).

506 4.5 Strengths and limitations

A strength of this study was the use of a cluster randomized control trial with a longitudinal design
including four measurement timepoints allowing for testing change over time and use of standardized
and validated psychological instruments. Another strength is the inclusion of several potential
mediators, analyses stratified by gender, and including mediators not tested previously in universal
ED prevention interventions, and the fact that this is the first study to investigate mediating factors
for intervention effects on muscle building supplement use in a universal sample of boys and girls.

513 Moreover, the sample size was larger than in most previous prevention studies. We did, however, 514 face a substantial loss to follow-up and reduced statistical power at the 12-month follow-up. Also, 515 drop-out status was associated with muscle building supplement use in the control group. In addition, 516 the use of single mediation models makes limits the ability to draw conclusion about how interactions 517 between the different mediators might have influenced the outcomes. Moreover, the analyses did not 518 allow for randomization of the relationship between the change in mediator and the outcome. 519 Therefore, caution should be made when evaluating the casual relationship between the estimated mediator slope and the main outcome. The relationship between the mediator and outcome is 520 521 contemporary as the change in the mediator and the outcome occurs within the same time period 522 (77). Change in outcome may however causes the change in the mediator when the mediator and the 523 outcome are measured at the same time (78).

524 **4.6 Implications**

525 Professionals working with adolescent girls could aim to increase their literacy towards (social) 526 media messages, provide them with tools to help them make reflected choices regarding their own social media behaviors, and aim to strengthen their resilience towards unhealthy and unrealistic 527 528 appearance standards, notably a thin appearance ideal. Moreover, professionals could have additional 529 focus on enhancing adolescents' ability to accept and constructively cope with thought, emotions, and experiences challenging their body image, and perform tasks and discussions to strengthen 530 adolescent girls' self-esteem. Future studies should further investigate the casual relationship 531 532 between psychological and behavioral factors and muscle building supplement use in both girls and 533 boys, as our study did not confirm previous research explaining muscle building behaviors. In 534 addition, more knowledge on mechanisms of change related to ED symptomatology in boys are 535 warranted. Future studies could also investigate mediators in a serial multiple mediation model to 536 disentangle how the potential mediators are related and how they together explain ED symptomatology and muscle building supplement use in boys and girls 537

538 4.7 Conclusion

539 The results support that the HBI intervention is successful in changing mediators within the

540 sociocultural theory and positive body image in girls. Our results suggest that targeting self-esteem,

541 body image flexibility, perceived appearance pressure and thin appearance internalization are

- 542 beneficial when aiming to reduce the risk for ED development in adolescent girls, but not boys. None 543 of the suggested mediators acted as mediators for muscle building supplement use in boys nor girls.
- 544 5 Conflict of Interest
- 545 The authors declare that the research was conducted in the absence of any commercial or financial 546 relationships that could be construed as a potential conflict of interest.
- 547 Author Contributions 6
- 548 K.M.E.S-T, O.F, M.K.T, C.S-B, S.B-S, J.R, G.P and J.S-B contributed to the design and
- 549 implementation of the research, A.I, K.M.E.S-T and J.S-B contributed to the analysis of the results,
- and all authors contributed to the writing of the manuscript. 550
- 551 7 Acknowledgments
- 552 We like to thank all participating schools and students.
- 553 8 Contribution to the Field Statement

554 Several universal programs aiming to prevent EDs has showed promising results. This has resulted in 555 numerous reviews summarizing intervention features which may be implemented to create an ED

556 preventive or risk reduction effect. However, these suggestions are made on a basis of what

557 characterize successful intervention programs and results from cross sectional data on how

psychological constructs are related to body image and EDs. Moreover, no studies aiming to prevent 558

- 559 both EDs and the use of muscle building supplements has been performed in a universal setting
- 560 including regular adolescent boys and girls. Little knowledge exists regarding how targeting different
- 561 psychological factors within an intervention may facilitate actual change in ED risk or use of muscle building supplements. Such knowledge may be important to determine which psychological factors 562
- 563 to target in an intervention to create an intervention effect. Such knowledge may improve the
- 564 development of more successful prevention programs. This current study is the first to investigate
- several mediators accounting for the effect of an intervention aiming to reduce the risk for ED 565

development and muscle building supplement use. This research may be an important contribution to 566

the understanding of Universal prevention of EDs and muscle building supplement use. 567

568 References

- 569 Le LK, Barendregt JJ, Hay P, Mihalopoulos C. Prevention of eating disorders: A systematic review and 1. 570 meta-analysis. Clin Psychol Rev. 2017;53:46-58.
- 571 Watson HJ, Joyce T, French E, Willan V, Kane RT, Tanner-Smith EE, et al. Prevention of eating 2.
- 572 disorders: A systematic review of randomized, controlled trials. Int J Eat Disord. 2016;49(9):833-62.
- 573 3. Stice E, van Ryzin MJ. A prospective test of the temporal sequencing of risk factor emergence in the 574 dual pathway model of eating disorders. J Abnorm Psychol. 2019;128(2):119.
- 575 Linardon J, Anderson C, Messer M, Rodgers RF, Fuller-Tyszkiewicz M. Body image flexibility and its 4 576 correlates: A meta-analysis. Body image. 2021;37:188-203.
- 577 Rogers CB, Webb JB, Jafari N. A systematic review of the roles of body image flexibility as correlate, 5.
- 578 moderator, mediator, and in intervention science (2011-2018). Body image. 2018;27:43-60.
- 579 6. Yager Z, Diedrichs PC, Ricciardelli LA, Halliwell E. What works in secondary schools? A systematic 580
- review of classroom-based body image programs. Body image. 2013;10(3):271-81.

581 7. Stice E, Becker CB, Yokum S. Eating disorder prevention: Current evidence-base and future 582 directions. Int J Eat Disord. 2013;46(5):478-85. 583 Stice E, Shaw H, Becker CB, Rohde P. Dissonance-based Interventions for the prevention of eating 8. 584 disorders: using persuasion principles to promote health. Prev Sci. 2008;9(2):114-28. 585 Lantolf JP. Introducing sociocultural theory. Lantolf JP, editor. Oxford: Oxford University Press; 2000. 9. 586 1-26 p. 587 10. Vygotsky LS. Mind in society: The development of higher psychological processes: Harvard university 588 press; 1980. 589 Rodgers RF, Slater A, Gordon CS, McLean SA, Jarman HK, Paxton SJ. A biopsychosocial model of social 11. 590 media use and body image concerns, disordered eating, and muscle-building behaviors among adolescent 591 girls and boys. J Youth Adolesc. 2020;49(2):399-409. 592 Carvalho PHBd, Ferreira MEC. Disordered eating and body change behaviours: support for the 12. 593 Tripartite Influence Model among Brazilian male university students. Ciência & Saúde Coletiva. 594 2020:25:4485-95. 595 Girard M, Rodgers RF, Chabrol H. Prospective predictors of body dissatisfaction, drive for thinness, 13. 596 and muscularity concerns among young women in France: A sociocultural model. Body image. 2018;26:103-597 10. 598 Girard M, Chabrol H, Rodgers RF. Support for a Modified Tripartite Dual Pathway Model of Body 14. 599 Image Concerns and Risky Body Change Behaviors in French Young Men. Sex Roles. 2018;78(11):799-809. 600 Rodgers RF, Ganchou C, Franko DL, Chabrol H. Drive for muscularity and disordered eating among 15. 601 French adolescent boys: A sociocultural model. Body image. 2012;9(3):318-23. 602 16. Schaefer LM, Rodgers RF, Thompson JK, Griffiths S. A test of the tripartite influence model of 603 disordered eating among men. Body image. 2021;36:172-9. 604 Maher AL, Lane BR, Mulgrew KE. Self-compassion and body dissatisfaction in men: Extension of the 17 605 tripartite influence model. Psychol Men Masculinities. 2021;22(2):345-53. 606 18. Rodgers RF, McLean SA, Paxton SJ. Longitudinal relationships among internalization of the media 607 ideal, peer social comparison, and body dissatisfaction: Implications for the tripartite influence model. Dev 608 Psychol. 2015;51(5):706. 609 19 Burke NL, Schaefer LM, Karvay YG, Bardone-Cone AM, Frederick DA, Schaumberg K, et al. Does the 610 tripartite influence model of body image and eating pathology function similarly across racial/ethnic groups 611 of White, Black, Latina, and Asian women? Eat Behav. 2021;42:101519. 612 Rodgers RF, Paxton SJ, McLean SA. A biopsychosocial model of body image concerns and disordered 20. 613 eating in early adolescent girls. J Youth Adolesc. 2014;43(5):814-23. 614 Rodgers RF, Chabrol H, Paxton SJ. An exploration of the tripartite influence model of body 21. 615 dissatisfaction and disordered eating among Australian and French college women. Body image. 616 2011:8(3):208-15. 617 Jarman HK, Marques MD, McLean SA, Slater A, Paxton SJ. Social media, body satisfaction and well-22. 618 being among adolescents: A mediation model of appearance-ideal internalization and comparison. Body 619 image. 2021;36:139-48. 620 23. Schwartz C, Drexl K, Fischer A, Fumi M, Löwe B, Naab S, et al. Universal prevention in eating 621 disorders: A systematic narrative review of recent studies. Ment Health Prev. 2019;14:200162. 622 24. Wade TD, Wilksch SM, Paxton SJ, Byrne SM, Austin SB. Do universal media literacy programs have an 623 effect on weight and shape concern by influencing media internalization? Int J Eat Disord. 2017;50(7):731-8. 624 Agam-Bitton R, Abu Ahmad W, Golan M. Girls-only vs. mixed-gender groups in the delivery of a 25. 625 universal wellness programme among adolescents: A cluster-randomized controlled trial. PloS one. 626 2018:13(6):e0198872. 627 26. Gumz A, Weigel A, Daubmann A, Wegscheider K, Romer G, Lowe B. Efficacy of a prevention program 628 for eating disorders in schools: a cluster-randomized controlled trial. BMC Psychiatry. 2017;17(1):293. 629 27. Tylka TL, Wood-Barcalow NL. What is and what is not positive body image? Conceptual foundations

630 and construct definition. Body image. 2015;14:118-29.

631 28. Perey I, Koenigstorfer J. Appearance Comparisons and Eating Pathology: A Moderated Serial 632 Mediation Analysis Exploring Body Image Flexibility and Body Appreciation as Mediators and Self-633 Compassion as Moderator. Body image. 2020;35:255-64. 634 Sandoz EK, Wilson KG, Merwin RM, Kate Kellum K. Assessment of body image flexibility: The Body 29. 635 Image-Acceptance and Action Questionnaire. J Contextual Behav Sci. 2013;2(1):39-48. 636 30. Webb JB. Body image flexibility contributes to explaining the link between body dissatisfaction and 637 body appreciation in White college-bound females. J Contextual Behav Sci. 2015;4(3):176-83. 638 31. Colmsee I-SO, Hank P, Bošnjak M. Low Self-Esteem as a Risk Factor for Eating Disorders. Z Psychol. 639 2021. 640 Gurung UN, Sampath H, Soohinda G, Dutta S. Self-esteem as a protective factor against adolescent 32. 641 psychopathology in the face of stressful life events. J Indian Assoc Child Adolesc Ment Health. 2019;15(2). 642 33. Coffey JK, Warren MT. Comparing adolescent positive affect and self-esteem as precursors to adult 643 self-esteem and life satisfaction. Motiv Emot. 2020:1-12. 644 34. Garbett KM, Lewis-Smith H, Chaudhry A, Shroff H, Dhillon M, White P, et al. Acceptability and 645 preliminary efficacy of a school-based body image intervention in urban India: A pilot randomised controlled 646 trial. Body image. 2021:37:282-90. 647 Diedrichs PC, Atkinson MJ, Garbett KM, Leckie G. Evaluating the "Dove Confident Me" Five-Session 35. 648 Body Image Intervention Delivered by Teachers in Schools: A Cluster Randomized Controlled Effectiveness 649 Trial. J Adolesc Health. 2021;68(2):331-41. 650 36. Warschburger P, Zitzmann J. The Efficacy of a Universal School-Based Prevention Program for Eating 651 Disorders among German Adolescents: Results from a Randomized-Controlled Trial. J Youth Adolesc. 652 2018;47(6):1317-31. 653 Doley JR, McLean SA, Griffiths S, Yager Z. Designing body image and eating disorder prevention 37. 654 programs for boys and men: Theoretical, practical, and logistical considerations from boys, parents, teachers, 655 and experts. Psychol Men Masculinities. 2021:22(1):124. 656 Yager Z, McLean SA. Muscle building supplement use in Australian adolescent boys: relationships 38. 657 with body image, weight lifting, and sports engagement. BMC Pediatrics. 2020;20(1):89. 658 39. Yager Z, O'Dea JA. Relationships between body image, nutritional supplement use, and attitudes 659 towards doping in sport among adolescent boys: implications for prevention programs. J Int Soc Sports Nutr. 660 2014:11:13-. 661 40. Nagata JM, Peebles R, Hill KB, Gorrell S, Carlson JL. Associations between ergogenic supplement use 662 and eating behaviors among university students. Eat Disord. 2020:1-17. 663 Svantorp-Tveiten KME, Friborg O, Torstveit MK, Mathisen TF, Sundgot-Borgen C, Rosenvinge JH, et al. 41. 664 Protein, creatine and dieting supplements among adolescents: Use and associations with eating disorder risk 665 factors, exercise- and sports participation, and immigrant status. Front Sports Act Living. 2021;3(727372.):1-666 11. 667 Jeong S-H, Cho H, Hwang Y. Media Literacy Interventions: A Meta-Analytic Review. J Commun. 42. 668 2012;62:454-72. 669 Jose PE. The Merits of Using Longitudinal Mediation. Edu psycholog. 2016;51(3-4):331-41. 43. 670 Sundgot-Borgen C, Bratland-Sanda S, Engen KME, Pettersen G, Friborg O, Torstveit MK, et al. The 44. 671 Norwegian healthy body image programme: study protocol for a randomized controlled school-based intervention to promote positive body image and prevent disordered eating among Norwegian high school 672 673 students. BMC Psychology. 2018;6(1):8. 674 Levine MP, Smolak L. The role of protective factors in the prevention of negative body image and 45. 675 disordered eating. Eat Disord. 2016;24(1):39-46. 676 46. Piran N. New possibilities in the prevention of eating disorders: The introduction of positive body 677 image measures. Body image. 2015;14:146-57. 678 Svantorp-Tveiten KME, Torstveit MK, Rosenvinge JH, Sundgot-Borgen C, Friborg O, Bratland-Sanda S, 47. 679 et al. Effect of A Healthy Body Image intervention on risk- and protective factors for eating disorders: A 680 cluster randomized controlled trial. Ment Health Prev. 2021:200225.

681 48. Sundgot-Borgen C, Friborg O, Kolle E, Torstveit MK, Sundgot-Borgen J, Engen KME, et al. Does the 682 Healthy Body Image program improve lifestyle habits among high school students? A randomized controlled 683 trial with 12-month follow-up. J Intrn Medical Re. 2020;48(3):0300060519889453. 684 Sundgot-Borgen C, Friborg O, Kolle E, Engen KM, Sundgot-Borgen J, Rosenvinge JH, et al. The healthy 49. 685 body image (HBI) intervention: Effects of a school-based cluster-randomized controlled trial with 12-months 686 follow-up. Body image. 2019;29:122-31. 687 Sundgot-Borgen C, Stenling A, Rosenvinge JH, Pettersen G, Friborg O, Sundgot-Borgen J, et al. The 50. 688 Norwegian Healthy Body Image Intervention promotes Positive Embodiment Through Improved Self-Esteem. 689 Body image, 2020(35):84-95. 690 Friborg O, Reas DL, Rosenvinge JH, Ro O. Core pathology of eating disorders as measured by the 51. 691 Eating Disorder Examination Questionnaire (EDE-Q): the predictive role of a nested general (g) and primary 692 factors. Int J Methods Psychiatr Res. 2013;22(3):195-203. 693 Fairburn CG, Beglin SJ. Eating disorder examination questionnaire. Cogn Behav Ther Eat Disord. 52. 694 2008:309:313. 695 53. Rø Ø, Reas DL, Stedal K. Eating disorder examination questionnaire (EDE-Q) in Norwegian adults: 696 Discrimination between female controls and eating disorder patients. Eur Eat Disord Rev. 2015;23(5):408-12. 697 54. Rosenberg M. Society and the adolescent self-image. Princeton, NJ: Princeton University Press; 1965. 698 Schaefer LM, Burke NL, Thompson JK, Dedrick RF, Heinberg LJ, Calogero RM, et al. Development and 55. 699 validation of the Sociocultural Attitudes Towards Appearance Questionnaire-4 (SATAQ-4). Psychol Assess. 700 2015;27(1):54-67. 701 56. Muthén LK, Muthén BO. Mplus: Statistical Analysis with Latent Variables: User's Guide. 8 ed. Los 702 Angeles, CA2017. 703 57. Vickers AJ, Altman DG. Analysing controlled trials with baseline and follow up measurements. BMJ. 704 2001:323(7321):1123-4. 705 Marsh HW. Application of confirmatory factor analysis and structural equation modeling in sport and 58. 706 exercise psychology. In: Tenenbaum G, Eklund RC, editors. Handbook of sport psychology. New York: John 707 Wiley & Sons, Inc; 2007. p. 774-98. 708 59. Enders CK. Applied missing data analysis: Guilford press; 2010. 709 60. Preacher KJ, Hayes AF. Asymptotic and resampling strategies for assessing and comparing indirect 710 effects in multiple mediator models. Behav Res Methods. 2008;40(3):879-91. 711 61. Hayes AF, Rockwood NJ. Regression-based statistical mediation and moderation analysis in clinical 712 research: Observations, recommendations, and implementation. Behav Res Ther. 2017;98:39-57. 713 Meland E, Breidablik HJ, Thuen F, Samdal GB. How body concerns, body mass, self-rated health and 62. 714 self-esteem are mutually impacted in early adolescence: a longitudinal cohort study. BMC Public Health. 715 2021;21(1):496. 716 Cruz-Sáez S, Pascual A, Wlodarczyk A, Echeburúa E. The effect of body dissatisfaction on disordered 63. 717 eating: The mediating role of self-esteem and negative affect in male and female adolescents. J Health 718 Psychol. 2020;25(8):1098-108. 719 64. Overstreet NM, Quinn DM. Contingencies of Self-Worth and Appearance Concerns:Do Domains of 720 Self-Worth Matter? Psychol Women Q. 2012;36(3):314-25. 721 Steinsbekk S, Wichstrøm L, Stenseng F, Nesi J, Hygen BW, Skalická V. The impact of social media use 65. on appearance self-esteem from childhood to adolescence - A 3-wave community study. Comput Hum 722 723 Behav. 2021:114:106528. 724 Piran N. The experience of embodiment construct: Reflecting the quality of embodied lives. In: Tylka 66. 725 TL, Piran N, editors. Handbook of positive body image and embodiment. Oxford: Oxford University Press; 726 2019. p. 11-21. 67. 727 Homan KJ, Tylka TL. Appearance-based exercise motivation moderates the relationship between 728 exercise frequency and positive body image. Body image. 2014;11(2):101-8. 729 68. McLean SA, Paxton SJ, Wertheim EH. Mediators of the relationship between media literacy and body 730 dissatisfaction in early adolescent girls: Implications for prevention. Body image. 2013;10(3):282-9.

731 69. McLean SA, Paxton SJ, Wertheim EH. Does Media Literacy Mitigate Risk for Reduced Body 732 Satisfaction Following Exposure to Thin-Ideal Media? J Youth Adolesc. 2016;45(8):1678-95. 733 Zuair AA, Sopory P. Effects of media health literacy school-based interventions on adolescents' body 70. 734 image concerns, eating concerns, and thin-internalization attitudes: A systematic review and meta-analysis. 735 Health Commun. 2020:1-9. 736 Stice E, Yokum S, Waters A. Dissonance-Based Eating Disorder Prevention Program Reduces Reward 71. 737 Region Response to Thin Models; How Actions Shape Valuation. PloS one. 2015;10(12):e0144530. 738 72. Kenny U, O'Malley-Keighran M-P, Molcho M, Kelly C. Peer Influences on Adolescent Body Image: 739 Friends or Foes? J Adolesc Res. 2017;32(6):768-99. 740 Amaya-Hernández A, Alvarez-Rayón G, Ortega-Luyando M, Mancilla-Díaz JM. Peer influence in 73. 741 preadolescents and adolescents: A predictor of body dissatisfaction and disordered eating behaviors. Rev 742 Mex de Trastor Aliment. 2017;8(1):31-9. 743 74. De Ruiter NM, Van Geert PL, Kunnen ES. Explaining the "how" of self-esteem development: The self-744 organizing self-esteem model. Rev Gen Psychol. 2017;21(1):49-68. 745 Lucidi F, Mallia L, Alivernini F, Chirico A, Manganelli S, Galli F, et al. The Effectiveness of a New 75. 746 School-Based Media Literacy Intervention on Adolescents' Doping Attitudes and Supplements Use. Front 747 Psychol. 2017;8(749). 748 Ranby KW, Aiken LS, Mackinnon DP, Elliot DL, Moe EL, McGinnis W, et al. A mediation analysis of the 76. 749 ATHENA intervention for female athletes: prevention of athletic-enhancing substance use and unhealthy 750 weight loss behaviors. J Pediatr Psychol. 2009;34(10):1069-83. 751 77. Zhu S, Sagherian K, Wang Y, Nahm E-S, Friedmann E. Longitudinal Moderated Mediation Analysis in 752 Parallel Process Latent Growth Curve Modeling in Intervention Studies. Nurs Res. 2021;70(3):184-92. 753 Holland PW. Causal inference, path analysis and recursive structural equations models. ETS Res Rep 78. 754 Ser. 1988;1988(1):i-50. 755 756 757 758 759 760 761 762 763 764 765 766

767

Table 1. Overwiev of the conten	t and aims of the three worksho	ops in the HBI intervention
---------------------------------	---------------------------------	-----------------------------

#1 Body image	
Main content:	Aim:
Project introduction	Experience of meaningfulness and motivation
Influencing factors on body perception. What promotes and reduces positive body image, and how can we enforce the health promoting factors?	Body image and body acceptance
Where does body idealization come from? Why does it conflict with positive body image, and potential health consequences from striving for the idealized body?	Reduce idealization and internalization of body ideals
Fat talk and focus on lifestyle only related to appearance in	Reduce fat talk and negative body talk
everyday communication. To what degree do we participate, how does it make us feel, and can we reduce it?	Improve peer environment
Introduction to self-talk and self-esteem in WS#2	Stimulate motivation for next workshop
#2 Social media	
Main content:	Aim:
Social media perception and use. Empower yourself to choose mood enhancing over mood destructive content	Enhance media literacy
Extreme exposure without filter equals need to be critical to sources of information and awareness of retouching	Enhance media literacy
The nature of comparison, how to recognize destructive comparison and reduce its presence in everyday life	Reduce amount of comparison
Strengthen acceptance and love for individual differences,	Improve positive self-talk
defining characteristics of ones' own and among friends. Students tell and write down compliments to a friend and	Improve self-compassion
him/herself unrelated to appearance.	Improve peer environment
Experiences and benefits of positive self-talk	Improve skills to strengthen self-esteem
#3 Lifestyle	
Main content:	Aim:
Benefits on body experience from listening to bodily needs such as physical activity and healthy eating	Improve experience of embodiment
Truths and myth about lifestyle products and literature	Improve ability to reject exercise and nutritional myths - health information literacy
From aesthetic to functional focus; how can change in focus improve body experience and healthy lifestyle that again benefit well-being?	Change from potential unhealthy focus to healthy focus on the body
How may regular exercise and smart nutrition promote positive body image and what are the basic recommendations?	Body experience enhancing attitudes and behaviors

Retrieved and adapted from Sundgot-Borgen, C., Bratland-Sanda, S., Engen, K. M. E., Pettersen, G., Friborg, O., Torstveit, M. K., . . . Rosenvinge, J. H. (2018). The Norwegian healthy body image programme: study protocol for a randomized controlled school-based intervention to promote positive body image and prevent disordered eating among Norwegian high school students. *BMC Psychology*, *6*(1), 8. doi:10.1186/s40359-018-0221-8

		Bo	ys			Gir	ls	
	Interve	ention	Cor	ntrol	Interv	rention	Con	trol
	T1	T4	T1	T4	T1	T4	T1	T4
Sample size (n)	276	155	131	67	590	436	276	177
A ()	16.81		16.70		16.79		16.77	
Age (yrs)	(.46)		(.51)		(.49)		(.50)	
EDEO	.96	.70	1.12	.69	2.41	1.80	2.66	2.44
EDEQ	(1.15)	(.90)	(1.24)	(.75)	(1.61)	(1.51)	(1.72)	(1.83)
Self-esteem	33.01	33.79	32.42	32.68	29.45	30.99	28.47	28.11
Self-esteelli	(5.69)	(5.99)	(6.48)	(6.90)	(5.95)	(6.10)	(6.43)	(7.42)
DIAAO	70.53	71.33	70.26	69.77	58.20	62.94	57.00	56.98
BIAAQ	(9.52)	(1.60)	(1.24)	(1.84)	(15.71)	(16.13)	(16.83)	(19.39)
SATAQ Thin	2.49	2.07	2.64	2.26	3.31	2.79	3.39	3.28
SATAQ TIIII	(.97)	(.89)	(.92)	(.79)	(1.08)	(1.13)	(1.13)	(1.19)
SATAQ	3.21	2.77	3.30	3.09	3.02	2.68	2.99	2.74
Muscular	(1.12)	(1.07)	(1.03)	(1.09)	(1.09)	(1.03)	(1.05)	(1.10)
SATAO Madia	2.10	1.90	2.24	2.06	3.19	2.90	3.22	3.37
SATAQ Media	(1.16)	(1.03)	(1.16)	(1.09)	(1.24)	(1.27)	(1.26)	(1.23)
Weekly protein	22.8	8.9	30.7	29.4	60(41)	5.0 (22)	7.2 (20)	5.4
use % (n)	(63)	(14)	(40)	(20)	6.9 (41)	5.0 (22)	7.3 (20)	(19)
Weekly creatine	10.5	21(5)	17.5	07(7)	22(14)	12(7)	22(0)	10(2)
use % (n)	(29)	3.1 (5)	(23)	9.7 (7)	2.3 (14)	1.3 (7)	3.2 (9)	1.8 (3)

Table 2. Sample characteristics shown as the mean and standard deviation (SD) or percentage and number of observations (N).

T1 = Baseline scores, T4 = 12-month follow-up scores, BMI = body mass index, EDEQ = ED symptomatology, BIAAQ = body image acceptance and action scale, SATAQ Thin = thinness internalization, SATAQ Muscular = muscular and athletic internalization, SATAQ Media = perceived appearance pressure from media.

769

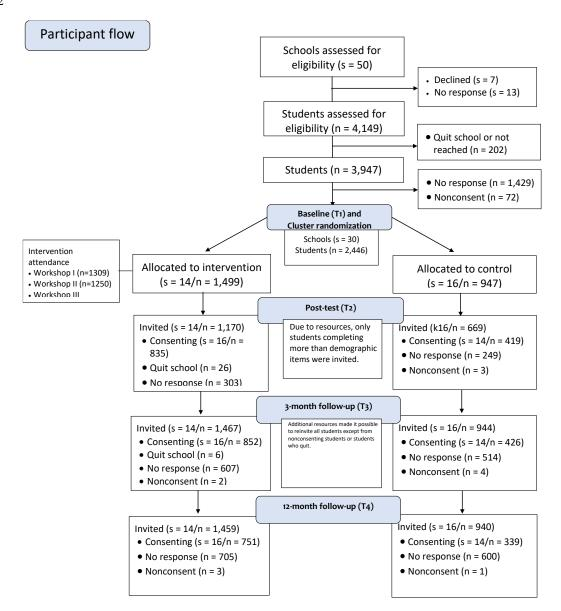
Table 3: Intercept, slope and model fit indices for the mediation models for each mediator.

	Self-esteem		BIA	BIAAQ		Q thin	SATAQ	muscular	SATAQ media	
	Boys	Girls	Boys	Girls	Boys	Girls	Boys	Girls	Boys	Girls
Intercept	32.79ª	29.23ª	70.45 ^a	58.00ª	2.49 ^a	3.28 ^a	3.20 ^a	2.93ª	2.11ª	3.16 ^a
Slope	08 ^a	.30ª	.05	.92ª	13ª	11ª	09 ^a	09 ^a	05ª	04ª
Model fit i	ndices									
X2	75.86 ^b	123.32 ^b	50.29 ^b	62.51 ^b	66.00 ^b	85.21 ^b	52.88 ^b	99.05 ^b	52.13 ^b	72.89 ^b
CFI	.92	.96	.97	.99	.94	.98	.96	.96	.96	.97
RMSEA	.06	.06	.04	.04	.05	.05	.04	.05	.04	.04
90% CI	.04, .07	.05, .07	.02, .05	.03, .05	.03, .06	.04, .06	.02, .05	.04, .06	.02, .06	.03, .05
SRMR	.12	.11	.07	.03	.06	.04	.05	.04	.05	.03

Slope = Mean change at each timepoint, intercept = Mean score at T1, ^a p = <.05, ^b p = <.01. , BIAAQ = body image acceptance and action scale, SATAQ Thin = thinness internalization, SATAQ Muscular = muscular and athletic internalization, SATAQ Media = perceived appearance pressure from media.

771

772



773

Figure 1 Recruitment, randomization and participant flow. s = number of schools (clusters), n =

- number of students. The figure presents number of consenting students. The number of students for the outcome measures varies between the different instruments
- the outcome measures varies between the different instruments.

Mediation in eating disorder prevention

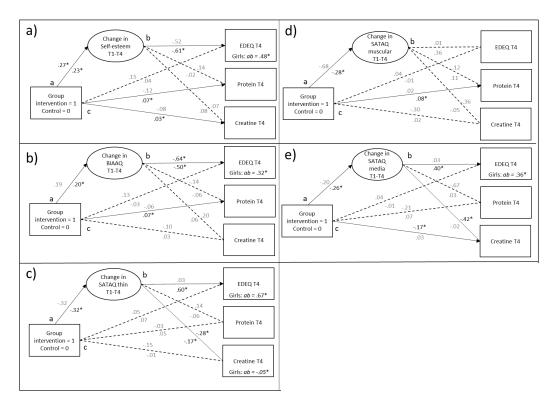


Figure 2a-e. Presents the direct and indirect effects of the HBI intervention on EDEQ, protein supplement use and creatine supplement use via change in a) BIAAQ (body image flexibility), b) self-esteem, c) SATAQ thin (thin internalization), d) SATAQ muscular (muscular and athletic internalization), and e) SATAQ media (perceived media pressure). Standardized coefficients for boys are placed above the path and for girls under the path. Indirect effects (ab path) are shown as unstandardized coefficients. Significant coefficients are printed in solid black and nonsignificant coefficients are printed in grey. T1 = baseline, T2 = posttest, T3 = 3-month follow-up, T4 = 12-month follow-up. * $p = \langle 0.05$. The baseline values for the main outcome variables were included as co-variates.

Appendix I

- Approval letter from the Reginal Committees for Medical Research Ethics
- Registration by the Clinical Trials Registration



Region: REK sør-øst Saksbehandler:Telefon:Claus Henning Thorsen22845515

Vår dato: 10.03.2016

Deres dato:

12.01.2016

Vår referanse: 2016/142/REK sør-øst C

Deres referanse:

Vår referanse må oppgis ved alle henvendelser

Jorunn Sundgot-Borgen Norges idrettshøgskole Postboks 4014 Ullevål Stadion 0806 Oslo

2016/142 Sunn kroppsopplevelse: et intervensjonsprosjekt

Forskningsansvarlig: Norges idrettshøgskole Prosjektleder: Jorunn Sundgot-Borgen

Vi viser til søknad om forhåndsgodkjenning av ovennevnte forskningsprosjekt. Søknaden ble behandlet av Regional komité for medisinsk og helsefaglig forskningsetikk (REK sør-øst) i møtet 18.02.2016. Vurderingen er gjort med hjemmel i helseforskningsloven (hfl.) § 10, jf. forskningsetikkloven § 4.

Prosjektomtale

Et sunt kroppsbilde er viktig for både jenter og gutter og fungerer som en prediktor for god livskvalitet. Mange ungdommer har et problematisk kroppsbilde og norske studier viser at opptil 60% av jentene og 45% av guttene i videregående skole er misfornøyd med kroppen sin. Kroppsmisnøye er forbundet med psykiske problemer og lidelser. Betydningen av å utvikle effektive programmer for å fremme en sunn kroppsopplevelse blant ungdom er åpenbar. Den planlagte RCT-studien har et helsefremmende formål, ved det at programmet skal fremme et positivt forhold til egen kropp og dermed til å redusere forekomsten av de negative konsekvensene av en dårlig kroppsopplevelse blant ungdom på norske videregående skoler. Prosjektet søker å oppnå dette ved å undersøke effekten og aksept av et nytt skolebasert intervensjonsprogram rettet mot selvfølelse, sunn livsstil (spise-og fysisk aktivitet vaner og søvnkvalitet), dysfunksjonell perfeksjonisme og mediekunnskap hos elever i videregående skole i Norge

Vurdering

Man skal i prosjektet undersøke effekt og aksept av et nytt skolebasert intervensjonsprogram rettet mot selvfølelse, sunn livsstil (spise- og fysisk aktivitetsvaner og søvnkvalitet), dysfunksjonell perfeksjonisme og mediekunnskap hos elever i videregående skole i Norge.

Det legges i søknaden betydelig vekt på at programmet har en helsefremmende tilnærming, samtidig som det erkjennes at det kan argumenteres for at intervensjonsprogrammet kan bidra til et uheldig fokus på de forhold som programmet forsøker å forhindre, noe som foranlediger behov for back up og personlig oppfølging. Komiteen mener at prosjektgruppen har reflektert godt omkring dette, og forutsetter at den i søknaden skisserte prosedyre for oppfølging av elever med behov for støtte blir en realitet.

Komiteen har generelt vært skeptisk til skoleforskning hvor klasseromsettingen benyttes ved besvarelse av sensitive spørreskjemaer. I denne studien har man forlatt klasseromsettingen, elevene besvarer spørsmålene i hjemmemiljø uten risiko for påvirkning fra medelever, noe komiteen anser som en tilstrekkelig betryggende løsning.

Besøksadresse: Gullhaugveien 1-3, 0484 Oslo Telefon: 22845511 E-post: post@helseforskning.etikkom.no Web: http://helseforskning.etikkom.no/ All post og e-post som inngår i saksbehandlingen, bes adressert til REK sør-øst og ikke til enkelte personer Kindly address all mail and e-mails to the Regional Ethics Committee, REK sør-øst, not to individual staff Det er lagt opp til elektronisk samtykke via mail. Forutsatt at samtykket kun gjelder det de svarer på, og ikke oppkobling til helseopplysninger (journal), mener komiteen at løsningen kan aksepteres. Komiteen kan imidlertid ikke akseptere at man aktivt må si nei til deltakelse, og kan for øvrig heller ikke se at skulle være behov for en slik fremgangsmåte.

Komiteen vil i den forbindelse påpeke at man selvfølgelig står fritt til å trekke seg fra studien (ved gjenkjenning via IP-adresse) også etter at man har besvart og sendt inn spørreskjemaene.

Prosjektet skal benytte et stort antall spørreskjemaer. Disse er navngitt i en oversikt, men komiteen ber for ordens skyld om at skjemaene oversendes.

Informasjonsskrivene

Komiteen har merket seg at det i informasjonsskrivet til elevene fremgår følgende: «*Vi vil også innhente karakterer på alle elevene fra et eget register.*» Komiteen kan ikke se at innhenting av karakterer er omtalt eller begrunnet i søknad eller protokoll, og komiteen forutsetter derfor at dette tas ut.

Komiteen mener videre at det bør tydeliggjøres at det er frivillig å delta. Det er naturlig at dette tas inn i informasjonsskrivets første avsnitt **Bakgrunn og hensikt**. Videre bør det opplyses om antallet spørreskjemaer, og at noen av disse berører psykisk helse.

I informasjonsskrivet til rektor er man i teksten ikke tydelig nok på å spørre om deltakelse. Skrivet er også upresist og generelt forhold til hvilke data som skal samles inn.

For begge informasjonsskrivs vedkommende mangler informasjon om retten til å trekke seg fra studien, og at man kreve innsamlede opplysninger slettet dersom dette blir aktuelt. Videre bør det opplyses at deltakerne i henhold til helseforskningsloven § 50 er dekket av pasientskadeloven (NPE-ordningen).

Komiteen ber om at informasjonsskrivene revideres, og anbefaler at man ved revisjonen ser hen til malen for informasjonsskriv som ligger på REKs hjemmesider.

Ut fra dette setter komiteen følgende vilkår for prosjektet:

- 1. Spørreskjemaene som skal benyttes i prosjektet oversendes komiteen til orientering
- 2. Informasjonsskrivene revideres i henhold til ovennevnte og sendes komiteen til orientering.

Vedtak

Prosjektet godkjennes under forutsetning av at ovennevnte vilkår oppfylles, jf. helseforskningslovens §§ 9 og 33.

I tillegg til vilkår som fremgår av dette vedtaket, er tillatelsen gitt under forutsetning av at prosjektet gjennomføres slik det er beskrevet i søknaden og protokollen, og de bestemmelser som følger av helseforskningsloven med forskrifter.

Tillatelsen gjelder til 01.03.2019. Av dokumentasjons- og oppfølgingshensyn skal opplysningene likevel bevares inntil 01.03.2024. Opplysningene skal lagres avidentifisert, dvs. atskilt i en nøkkel- og en opplysningsfil. Opplysningene skal deretter slettes eller anonymiseres, senest innen et halvt år fra denne dato.

Komiteens avgjørelse var enstemmig.

Sluttmelding og søknad om prosjektendring

Dersom det skal gjøres endringer i prosjektet i forhold til de opplysninger som er gitt i søknaden, må prosjektleder sende endringsmelding til REK. Prosjektet skal sende sluttmelding på eget skjema, se helseforskningsloven § 12, senest et halvt år etter prosjektslutt.

Klageadgang

Du kan klage på komiteens vedtak, jf. forvaltningslovens § 28 flg. Klagen sendes til REK sør-øst C. Klagefristen er tre uker fra du mottar dette brevet. Dersom vedtaket opprettholdes av REK sør-øst C, sendes klagen videre til Den nasjonale forskningsetiske komité for medisin og helsefag for endelig vurdering.

Med vennlig hilsen

Britt-Ingjerd Nesheim prof.dr.med. leder REK sør-øst C

> Claus Henning Thorsen Rådgiver

Kopi til: turid.sjostedt@nih.no; Norges idrettshøgskole: postmottak@nih.no

ClinicalTrials.gov PRS

Protocol Registration and Results System

ClinicalTrials.gov Protocol Registration and Results System (PRS) Receipt Release Date: February 23, 2018

ClinicalTrials.gov ID: NCT02901457

Study Identification

Unique Protocol ID:	JCSB
Brief Title:	"The Healthy Body Image" (HBI) Program: A Program to Promote a Positive Body Image
Official Title:	"The Healthy Body Image" (HBI) Program: A Program to Promote a Positive Body Image. A School-based Randomized Controlled Trial
Secondary IDs:	

Study Status

Record Verification:	February 2018
Overall Status:	Completed
Study Start:	August 2016 []
Primary Completion:	February 2018 [Actual]
Study Completion:	February 2018 [Actual]

Sponsor/Collaborators

Sponsor:	Norwegian School of Sport Sciences
Responsible Party:	Principal Investigator Investigator: Professor Jorunn Sundgot-Borgen [jsundgot-borgen] Official Title: Professor Affiliation: Norwegian School of Sport Sciences
Collaborators:	The Norwegian Women's Public Health Association Norwegian Extra Foundation for Health and Rehabilitation University of Tromso University College of Southeast Norway University of Agder

Oversight

U.S. FDA-regulated Drug: U.S. FDA-regulated Device: U.S. FDA IND/IDE: No Human Subjects Review: Board Status: Approved Approval Number: 2016/142 Board Name: Regional Committees for Medical and Health Research Ethics Board Affiliation: Regional Committees for Medical and Health Research Ethics

- Page 1 of 6 -

Phone: 22845515 Email: post@helseforskning.etikkom.no Address:

Gullhaugveien 1-3 0484 Oslo Norway

Data Monitoring: No

FDA Regulated Intervention: No

Study Description

Brief Summary: Too many Norwegian adolescents experience severe body dissatisfaction (40-70 %), and strive to accomplish the "perfect body". At the same time, only 50 % meet the government's recommendations on physical activity and intake of fruits and vegetables. Also, 14-24 % has unhealthy sleeping habits. Optimizing these lifestyle factors is associated with physical and psychological health. These factors, along with the pressure to obtain the "perfect" body, are threatening the adolescent's physical and psychological health, jfr. Meld St nr 19. It is now a need for knowledge on how the investigators can contribute to promote positive body experience among the adolescents.

It has recently, through a controlled study on elite youth athletes at Norwegian sports high schools, been shown that it is possible to change eating habits, improve body image and reduce new cases of eating disorder. It is now desirable to test an adapted program through a school-based program at regular Norwegian high school students (12th grade). Today, no controlled, school-based intervention studies with long-term follow-up have been conducted.

The main aim of this project is to investigate if it is possible, through a schoolbased intervention program (Healthy Body Intervention), to promote positive body image, increase physical activity level, and healthy eating and sleeping habits in both boys and girls at Norwegian high schools.

The intervention program will contribute with new evidence-based knowledge on the effect of an adapted health-promoting program.

Detailed Description: The design is a school-based randomized controlled trial (RCT) intervention, using the methods questionnaire and interview to obtain data. Based on statistical power analyses, all high schools in Oslo and Akershus County will be asked to participate in the study. After the schools have responded, consenting schools will be stratified (by size and geographical affiliation) and randomized to the intervention or the control condition. To minimize contamination biases within schools, the investigators prepare a cluster-randomized design.The population should contain 17-20 schools (1400 students at 2nd year). Data collection is conducted through pre-test and post-test 1, 2, and 3 (acute, 3, and 12 month post-intervention). At post-test 1, a selection is invited to participate in an interview about feasibility in addition to the questionnaire. It is an intervention for students containing interactive lecturers with discussion, team work, discussions and home assignments.

Conditions

Conditions: Quality of Life Eating Behaviors Physical Activity

- Page 2 of 6 -

Keywords: Body Image

Study Design

Study Type:	Interventional
Primary Purpose:	Other
Study Phase:	N/A
Interventional Study Model:	Parallel Assignment
Number of Arms:	2
Masking:	None (Open Label)
Allocation:	Randomized
Enrollment:	4193 [Actual]

Arms and Interventions

Arms	Assigned Interventions
Experimental: Healthy Body Image Students receive the Healthy Body Image intervention containing 3x90 minutes of interactive workshops with the addition of related homework after each workshop.	 The "Healthy Body Image" intervention Interactive workshops (3 x 90 minutes) include training techniques to increase media literacy, enhance self-esteem, positive body image, awareness of perfectionism, and include discussions related to truths and myths related to life style factors. Homework is an extension of each workshop that is simple and not time-consuming tasks to increase reflection and awareness of how all the mentioned factors are a part of their lives. Other Names: Healthy Body Image
No Intervention: Control group Students do not receive the intervention program.	

Outcome Measures

Primary Outcome Measure:

1. Proximal and distal effect of the "Healthy Body Intervention" (HBI) program on change in positive body image Participants are asked to respond to questions by choosing from different responses presented on a likert scale. Positive body image is assessed by the Experience of Embodiment Scale.

[Time Frame: Participants are asked to complete the questionnaire at post-tests planned at week 1, 3 months and 12 months after intervention]

Secondary Outcome Measure:

 Proximal and distal effect of the HBI program on change in self-esteem Participants are asked to respond to questions by choosing from different responses presented on a likert scale. The scale used is the Rosenberg Self-esteem scale.

[Time Frame: Participants are asked to complete the questionnaire at post-tests planned at week 1, 3 months and 12 months after intervention]

- 3. Proximal and distal effect of the "Healthy Body Intervention" (HBI) program on change in the prevalence of students meeting the recommendations for health promoting physical activity.
 - The outcome will be measured through a self-developed Physical Activity level/habit questionnaire, including choosing a specific response on a likert scale and response through open ended questions.

- Page 3 of 6 -

[Time Frame: Participants are asked to complete the questionnaire at post-tests planned at week 1, 3 months and 12 months after intervention]

4. Experience of the intervention program and the feasibility of running the HBI program in schools. To measure the outcome, a self-developed interview guide in addition to a self-developed questionnaire asking students and school staff about the experience of the intervention program and the feasibility of the intervention. When answering the questionnaire, participants are asked to respond by choosing a response on a likert scale.

[Time Frame: Post-test is planned within first week after intervention]

 Proximal and distal effect of the HBI program on change in eating behavior (nutrition intake The outcome will be measured through a self-developed Food frequency questionnaire where responses are chosen from a likert scale.

[Time Frame: Participants are asked to complete the questionnaire at post-tests planned at week 1, 3 months and 12 months after intervention]

6. Proximal and distal effect of the HBI program on change in sleeping quality and sleep patterns The outcome is measured through The Bergen Insomnia Scale, 6 items and 3 items assessing delayed sleep phase and by asking the participants (using a likert scale) how many hours of sleep they usually get per night during a normal weekday and a weekend day.

[Time Frame: Participants are asked to complete the questionnaire at post-tests planned at week 1, 3 months and 12 months after intervention]

7. Proximal and distal effect of the HBI program on change in academic achievements Participants are asked to choose the correct grade they received on their last report card, from a scale presenting the possible grades.

[Time Frame: Participants are asked to complete the questions included in the questionnaire package at post-tests planned at week 1, 3 months and 12 months after intervention]

8. Proximal and distal effect of the "Healthy Body Intervention" (HBI) program on change in health related quality of life Participants are asked to respond to questions by choosing from different responses presented on a likert scale. Health related quality of life will be assessed through the "Screening for and Promotion of Health Related Quality of Life in Children an Adolescents - a European Public Health Perspective - 10" (KIDSKREEN-10).

[Time Frame: Participants are asked to complete the questionnaire containing all the below presented measures at post-tests planned at week 1, 3 months and 12 months after intervention]

 Proximal and distal effect of the HBI program on change in symptoms of eating disorders Symptoms of eating disorders is assessed by the Eating Disorder Examination Questionnaire - 11 (EDE-Q 11)

[Time Frame: Participants are asked to complete the questionnaire at post-tests planned at week 1, 3 months and 12 months after intervention]

Eligibility

Minimum Age: 16 Years

Maximum Age: 19 Years

Sex: All

Gender Based:

Accepts Healthy Volunteers: Yes

Criteria: Inclusion Criteria:

- Norwegian high schools
 - High schools located in either Oslo or Akershus County
 - Students in the 2nd grade fall 2016
 - · Students within academic specialization education programs
- Teachers teaching included students in Norwegian, Social studies,
 - Physical education, and contact teachers

 School nurses working at the randomly selected schools
--

School administrators at randomly selected schools

Exclusion Criteria:

- Schools that follow foreign school systems
 Students within vocational education programs
 School departments connected to prison

Contacts/Locations

Central Contact Person:	Christine Sundgot-Borgen, MS Telephone: 90754948 Ext. +47 Email: christine.sundgot.borgen@gmail.com
Central Contact Backup:	
Study Officials:	Jorunn Sundgot-Borgen, Phd Study Chair Norwegain School of Sports Sciences
Locations:	Norway Norwegian School of Sports Sciences Oslo, Norway, 0806 Contact: Jorunn Sundgot-Borgen, Phd 92241745 Ext. +47 jorunn.sundgot- borgen@nih.no

IPDSharing

Plan to Share IPD: Undecided

References	
Citations:	Strand BH, Dalgard OS, Tambs K, Rognerud M. Measuring the mental health status of the Norwegian population: a comparison of the instruments SCL-25, SCL-10, SCL-5 and MHI-5 (SF-36). Nord J Psychiatry. 2003;57(2):113-8. PubMed 12745773
	Andersen JR, Natvig GK, Haraldstad K, Skrede T, Aadland E, Resaland GK. Psychometric properties of the Norwegian version of the Kidscreen-27 questionnaire. Health Qual Life Outcomes. 2016 Apr 9;14:58. doi: 10.1186/s12955-016-0460-4. PubMed 27062022
	Rosenberg M. Society and the Adolescent Self-Image. Princeton, NJ: Princeton University Press; 1965.
	Pallesen S, Hetland J, Sivertsen B, Samdal O, Torsheim T, Nordhus IH. Time trends in sleep-onset difficulties among Norwegian adolescents: 19832005. Scand J Public Health. 2008 Nov;36(8):889-95. doi: 10.1177/1403494808095953. PubMed 19004908
	Schaefer LM, Burke NL, Thompson JK, Dedrick RF, Heinberg LJ, Calogero RM, Bardone-Cone AM, Higgins MK, Frederick DA, Kelly M, Anderson DA, Schaumberg K, Nerini A, Stefanile C, Dittmar H, Clark E, Adams Z, Macwana S, Klump KL, Vercellone AC, Paxton SJ, Swami V. Development and validation of the Sociocultural Attitudes Towards Appearance Questionnaire-4 (SATAQ-4). Psychol Assess. 2015 Mar;27(1):54-67. doi: 10.1037/a0037917. Epub 2014 Oct 6. PubMed 25285718

- Page 5 of 6 -

Friborg O, Reas DL, Rosenvinge JH, Rø Ø. Core pathology of eating disorders as measured by the Eating Disorder Examination Questionnaire (EDE-Q): the predictive role of a nested general (g) and primary factors. Int J Methods Psychiatr Res. 2013 Sep;22(3):195-203. doi: 10.1002/mpr.1389. Epub 2013 Aug 19. PubMed 24038315

Sandoz EK, Wilson, K.G., Merwin, R.M., Kellum, K.K. Assessment of body imageflexibility: The Body Image-Acceptance and Action Questionnaire. Journal of Contextual Behavioral Science. 2013:39-48

Raes F, Pommier E, Neff KD, Van Gucht D. Construction and factorial validation of a short form of the Self-Compassion Scale. Clin Psychol Psychother. 2011 May-Jun;18(3):250-5. doi: 10.1002/cpp.702. Epub 2010 Jun 8. PubMed 21584907

Smolak L, Murnen SK. Drive for leanness: assessment and relationship to gender, gender role and objectification. Body Image. 2008 Sep;5(3):251-60. doi: 10.1016/j.bodyim.2008.03.004. Epub 2008 Jun 26. PubMed 18585105

Smolak L, & Piran, N. . Gender and the prevention of eating disorders. In: G. McVey MPL, N. Piran & H. B. Ferguson editor. Preventing eating-related and weight-related disorders: Collaborative research, advocacy, and policy change. Waterloo, ON: Wilfred Laurier Press; 2012. p. 201-24.

Links:

Available IPD/Information:

U.S. National Library of Medicine | U.S. National Institutes of Health | U.S. Department of Health & Human Services

- Page 6 of 6 -

Appendix II

Informed Consent

- Information letter to the students



Forespørsel om deltakelse i forskningsprosjektet til elever ved x videregående skole

"Sunn kroppsopplevelse"

Bakgrunn og hensikt

Dette er et spørsmål til deg om å delta i en forskningsstudie der hensikten er å undersøke om det er mulig å fremme et godt forhold til egen kropp, forebygge kroppsmisnøye og redusert livskvalitet blant både jenter og gutter i videregående skole. Forskningsprosjektet du inviteres inn i gjennomføres på vegne av Norges Idrettshøgskole, og i samarbeid med Universitetet i Tromsø, Universitetet i Agder og Høgskolen i Sørøst-Norge. <u>Det er selvfølgelig helt frivillig</u> <u>å delta i denne undersøkelsen.</u> Du kan også trekke deg fra studien etter at du har sendt inn spørreskjemaet, eller si nei til senere spørreskjemaundersøkelser eller et eventuelt intervju selv om du nå samtykker til deltagelse.

Hva innebærer studien?

Dersom din skole, i en tilfeldig uttrekning, blir trukket som intervensionsskole, vil det bli gjennomført et undervisningsopplegg som inngår i ordinær skoletid og går over en tre måneders periode. I løpet av denne tiden vil det gjennomføres 3 x 90 minutters undervisningsbolker med tema som selvfølelse, perfeksjonisme, kropp, media, kosthold og fysisk aktivitet. Det vil også være noen små individuelle hjemmeoppgaver som tar minimalt med tid. Dersom din skole blir trukket til å delta i en såkalt kontrollgruppe, betyr det at dere ikke får noen annen undervisning enn det som er planlagt fra skolens side når det gjelder de temaene som er nevnt ovenfor. Skolen vil allikevel bli tilbudt en fagdag i etterkant av intervensjonsperioden, hvor ovenfor nevnte tema inngår. Dersom du sier ja til å delta i studien (uavhengig av om din skole havner i intervensjonsgruppa eller i kontrollgruppen), vil du via en lenke i denne eposten bli forespurt om du kan tenke deg å svare på et spørreskjema før, rett etter, ved 3, 6 og 12 måneder etter dette 3-mnd programmet (for forsøksgruppa) er gjennomført. På de skolene som trekkes som intervensjonsskole, vil et tilfeldig utvalg av elevene kunne bli forespurt om å delta i et intervju for å kartlegge hvordan elevene opplevde det å være med i en slik undersøkelse (programmets brukervennlighet). Dersom du sier ja til å delta i spørreskjemaundersøkelsen men ikke skulle ønske å delta i et eventuelt senere intervju er det helt greit, og du kan eventuelt si nei til det dersom du skulle bli en av de som trekkes ut til interviu.

Spørreskjemaet er sammensatt av flere ulike spørreskjema og det er spørsmål knyttet til livsstil (kosthold, aktivitet og søvn), sosiale medier, kroppsbildet, selvfølelse og hvordan du har det. Spørreskjemaet kan gjennomføres på PC, Mac, nettbrett og smarttelefoner. Dersom vi skulle få ytterligere midler til dette forskningsprosjektet vil det også være mulig ved en senere anledning å gjøre noen oppfølgende undersøkelser. Det er imidlertid IKKE det du svarer på nå, men det er til informasjon dersom du ved en senere anledning skulle få en ny henvendelse fra prosjektgruppen. Det vil ved den potensielle nye forespørselen, selvsagt være mulig å takke nei til deltagelse.

Mulige fordeler og ulemper

Fordelene ved å delta i dette forskningsprosjektet vil kunne være at du lærer noe nytt om de temaene som inngår i undervisningspakken, at du opprettholder eller bedrer dine livsstilsvaner, ditt kroppsbilde og din selvfølelse. I tillegg vil du som deltaker være med i trekningen av et Universal gavekort på kr. 500,-. Vi har gjort denne type forskning i andre videregående skoler (rene toppidrettsgymnas og ved vanlig videregående skoler) UTEN at det har medført/vært meldt inn noen ulemper ved deltakelse i prosjektet. Men, det kan selvfølgelig ikke utelukkes at enkelte kan føle at det blir en uheldig opplevelse ved økt fokus på noen av de ovenfor nevnte tema. Dersom det skulle skje så kan prosjektleder kontaktes og hun har da ansvaret for å svare på dine spørsmål og veilede deg videre slik at du kan få kontakt med en helsesøster eller annen voksenperson som du kan snakke med.

Hva skjer med informasjonen om deg?

Informasjonen som registreres vil bli behandlet uten navn og avidentifisert. Det betyr at de opplysningene du gir i spørreskjemaet vil ikke kunne knyttes til ditt navn når data behandles. Prosjektledelsen vil så ha en liste der ditt nummer (kode) er knyttet til deg slik at, dersom din skole er intervensjonsskole, så kan prosjektleder kontakte deg dersom du er en av de som blir trukket ut og forespurt om et senere intervju. Det er altså kun prosjektleder som har adgang til navnelisten og som kan finne tilbake til deg. De det gjelder har taushetsplikt.

Det vil ikke være mulig å identifisere deg i resultatene av studien når disse publiseres.

Frivillig deltakelse

Det er frivillig å delta i studien.

Du kan når som helst og uten å oppgi noen grunn trekke ditt samtykke til å delta i studien. Du samtykker til deltagelse ved å gå inn på linken som er vedlagt. Om du nå sier ja til å delta, kan du senere trekke tilbake ditt samtykke, og kreve innsamlede opplysninger slettet dersom dette er aktuelt. Videre opplyses det om du i henhold til helseforskningsloven paragraf 50 er dekket av pasientskadeloven (NPE-ordningen).

Dersom du har spørsmål til studien, kan du kontakte prosjektleder og professor Jorunn Sundgot-Borgen på telefon 23262335/jorunn.sundgot-borgen@nih.no

Obs!

Dersom du nå velger å delta i undersøkelsen trykker du på linken og velger alternativ "jeg samtykker" for å gå videre og du vil da få tilgang til spørreskjemaet.

Mvh

Prosjektleder Professor Jorunn Sundgot-Borgen

Appendix III

Questionnaires

- Demographic questions
- Eating disorder examination questionnaire 11
- Rosenberg self-esteem Scale
- Body Image Action and Acceptance Questionnaire
- Hopkins Symptom Checklist 10
- Sociocultural Attitudes Towards Appearance Questionnaire
- Drive for Leanness
- Supplement use
- Physical activity, exercise and sport participation

Demographic Questions

- 1. Gender
 - □ Boy
 - □ Girl
- 2. What study program are you enrolled in?
 - □ General
 - \Box Arts, design and architecture
 - $\hfill\square$ Media and communication
 - □ Sport
 - $\hfill\square$ Music, dance and drama
 - □ Other_____
- 3. Have you or both your parents immigrated to Norway? (multiple responses posssible)
 - □ Yes, I have immigrated
 - \Box Yes, both my parents have immigrated
 - \Box No, neither me nor my parents
- 4. What educational level does your parent/parents have?

Mother

- □ Primary school
- \Box High school
- □ College/university
- \Box Do not know

Father

- □ Primary school
- □ High school
- □ College/university
- $\hfill\square$ Do not know
- 5. What do you believe your parents' (combined if applicable) total income is per year?
 - \Box Less than NOK 200.000
 - □ NOK 200.000 400.000
 - □ NOK 500.000 800.000
 - □ NOK 900.000 1 million
 - □ More than NOK 1 million
- 6. What is your current weight (kg)? Answer:_____
- 7. How tall are you (cm)? Answer:

Short version : Eating Disorder Examination Questionnaire (EDEQ-11)

Friborg, O., Reas, D. L., Rosenvinge, J. H., & Rø, Ø. (2013). Core pathology of eating disorders as measured by the Eating Disorder Examination Questionnaire (EDE-Q): The predictive role of a nested general (g) and primary factors. International journal of methods in psychiatric research, 22(3), 195-203.

Fairburn and Beglin (2008). In Fairburn, C. G. (2008). Cognitive Behavior Therapy and Eating Disorders. Guilford Press, New York.

Instructions: The following questions are concerned with the past four weeks (28 days) only.

-	On how many of the past 28 days		No days	1-5 days	6-12 days	13-15 days	16-22 days	23-27 days	Every day
	6 Have you had a definite desire to h totally flat stomach?	ave a	0	1	2	3	4	5	6
	10 Have you had a definite fear that y might gain weight?	ou	0	1	2	3	4	5	6
	1 Have you felt fat?		0	1	2	3	4	5	6
_	12 Have you had a strong desire to los weight?	se	0	1	2	3	4	5	6
	On how many of the past 28 days	Not at all		Slight	y	Mode	erately	Ma	rkedly
22	Has your weight influenced how you think about (judge) yourself as a person?	0	1	2	3	4		5	6
23	Has your shape influenced how you think about (judge) yourself as a person?	0	1	2	3	4		5	6
24	How much would it have upset you if you had been asked to weigh yourself once a week (no more, or less, often) for the next four weeks?	0	1	2	3	4		5	6
25	How dissatisfied have you been with your weight?	0	1	2	3	4		5	6
26	How <u>dissatisfied</u> have you been with your shape ?	0	1	2	3	4		5	6
27	How uncomfortable have you felt seeing your body (for example, seeing your shape in the mirror, in a shop window reflection, while undressing or taking a bath or shower)?	0	1	2	3	4		5	6
28	How uncomfortable have you felt about others seeing your shape or figure (for example, in communal changing rooms, when swimming, or wearing tight clothes)?		1	2	3	4		5	6

Rosenberg Self-Esteem Scale

Rosenberg, M. (1965). Society and the adolescent self-image. Princeton, NJ: Princeton University Press.

Below is a list of statements dealing with your general feelings about yourself. Please indicate how strongly you agree or disagree with each statement.

		Strongly agree 4	Agree 3	Disagree 2	Strongly disagree 1
1	On the whole, I am satisfied with myself.				
2	At times I think I am no good at all.				
3	I feel that I have a number of good qualities.				
4	I am able to do things as well as most other people.				
5	I feel I do not have much to be proud of.				
6	I certainly feel useless at times.				
7	I feel that I'm a person of worth, at least on an equal plane with others.				
8	I wish I could have more respect for myself.				
9	All in all, I am inclined to feel that I am a failure.				
10	I take a positive attitude toward myself.				

Items 2, 5, 6, 8, 9 are reverse scored. Higher scores indicate higher self-esteem.

Body Image Acceptance and Action Questionnaire

Sandoz, E.K., Wilson, K.G., Merwin, R.M., Kellum, K.K. (2013). Assessment of body imageflexibility: The Body Image-Acceptance and Action Questionnaire. Journal of Contextual Behavioral Science, 39-48.

Directions: Below you will find a list of statements. Please rate the truth of each statement as it applies to you. 7 6 5 4 3 2 1

		7	6	5	4	3	2	1
_		Never true	Very seldom true	Seldom true	Some- times true	Freq- uently true	Almost always true	Always true
1	Worrying about my weight makes it difficult for me to live a life that I value.							
2	I care too much about my weight and body shape.							
3	I shut down when I feel bad about my body shape or weight							
4	My thoughts and feelings about my body weight and shape must change before I can take important steps in my life.							
5	Worrying about my body takes up too much of my time.							
6	If I start to feel fat, I try to think about something else.							
7	Before I can make any serious plans, I have to feel better about my body.							
8	I will have better control over my life if I can control my negative thoughts about my body.							
9	To control my life, I need to control my weight.							
10	Feeling fat causes problems in my life							
11	When I start thinking about the size and shape of my body, it 'shard to do anything else.							
12	My relationships would be better if my body weight and/or shape did not bother me							

Higher scores indicate higher body image flexibility

The Hopkins Symptom Checklist-10

Strand, B. H., Dalgard, O. S., Tambs, K., & Rognerud, M. (2003). Measuring the mental health status of the Norwegian population: a comparison of the instruments SCL-25, SCL-10, SCL-5 and MHI-5 (SF-36). Nordic journal of psychiatry, 57(2), 113-118.

Listed below are some symptoms or problems that people sometimes have. Please read each one carefully and decide how much the symptoms bothered or distressed you during the last week, including today:

	-	Not at all	A little	Quite a bit	Extremely
1	Suddenly scared for no reason				
2	Feeling fearful				
3	Faintness, dizziness or weakness				
4	Feeling tense or keyed up				
5	Blaming yourself for things				
6	Difficulties in falling asleep or staying asleep				
7	Feeling blue				
8	Feelings of worthlessness				
9	Feeling everything is an effort				
10	Feeling hopeless about the future				

Sococultural Attitudes Towards Appearance Questionnaire - 4

Schaefer, L.M., Burke, N.L., Thompson, J.K. et al (2015). Development and Validation of the Sociocultural Attitudes Towards Appearance Questionnaire-4 (SATAQ-4) American Psychological Association, Vol. 27, No. 1, 54–67

Please read each of the following items carefully and indicate the number that best reflects your agreement with the statement.

				Neither		
		Definitely disagree	Mostly disagree	agree nor disagree	Mostly agree	Definitely agree
	Thin/low body fat internalization	1	2	3	4	5
3	I want my body to look very thin.					
4	I want my body to look like it has little fat.					
5	I think a lot about looking thin.					
8	I want my body to look very lean.					
9	I think a lot about having very little body fat.					
	Athletic/muscular internalization					
1	It is important for me to look athletic.					
2	I think a lot about looking muscular.					
6	I spend a lot of time doing things to look more athletic.					
7	I think a lot about looking athletic.					
10	I spend a lot of time doing things to look more muscular.					
	Appearance pressure from media					
19	I feel pressure from the media to look in better shape.					
20	I feel pressure from the media to look thinner.					
21	I feel pressure from the media to improve my appearance.					
22	I feel pressure from the media to decrease my level of body fat.					

Drive for Leanness Scale

Smolak, L. & Murnen, S.K. Drive for leanness: Assessment and relationship to gender, gender role and objectification. Body Image 5 (2008) 251–260

		never	Rarely	Some- times	Often	Very often	always
1	I think the best looking bodies are well-toned						
2	When a person's body is hard and firm, its says they are well-disciplined						
3	My goal is to have well-toned muscles						
4	Athletic looking people are the most attractive people						
5	It is important to have well-defined abs						
6	People with well-toned muscles look good in clothes						

Supplement use

Think about what you consume at home, during school hours and during leisure time. Tick off the box you feel is most representative for you

How often during a regular week do you consume.....

	Never/ not weekly	1-2 days	3-4	days	5-6	days	Everyday
Protein supplements (powder/shakes)							
Creatine supplements							
Dieting supplements (powders, pills, fat burners etc.)							

Physical activity, exercise and sport participation

1. Physical activity level

Physical activity is defined as all bodily movement that lead to an increase in body

temperature and light-heavy shortness of breath. Physical activity can therefore be activities such as walking, cycling (incl. back and forth to school), skating, dancing, resistance training, hiking, and doing sports (including physical education, leisure time organized- or unorganized activities, family activities).

How many hours per week do you take part in physical activity to the extent that you become warm and experience light-heavy shortness of breath?

Answer: Hours_____ and _____minutes

2. Exercise context

Are you an active and participating member of a sports team or club?

- □ Yes
- $\hfill\square$ No, but I used to be
- $\hfill\square$ No, I've never been member

Do you exercise in a fitness center or at a gym?

- □ Yes
- □ No, but i exercised at a gym/fitness center in the past
- \Box No, never, or only occasionally in the past

3. Sport participation

How often, on average, have you engaged in following sport activity during the past 12 months?

	Newer	Less than one time per week	1 time per week	Multiple times per week
Resistance exercise				
Endurance exercise				
Fitness (e.g. Bikini-, body-, or athletic fitness)				
Dancing				
Martial arts				
Ball game sports				
Aesthetical sports (e.g. gymnastics, RG, figure skating)				
Technical sports				
Strength- or power sports (e.g. weightlifting, powerlifting, javelin)				
Yoga				
CrossFit				
Board activities (e.g. in lines, skate board, snow board)				
Other				

Kethe Marie Engen Svantorp-Tveiten // Reducing risk for eating disorder development and muscle-building supplement use in high school students